

# STATEMENT OF ACCOUNTS 2020/2021 (Updated Draft)

As Certified by the Executive Director of Corporate Resources and Customer Services on 31st July 2021

# **Contents**

Section	<u>!</u>	<u>Page</u>
1.	Narrative Report	1
2.	Statement of Responsibilities for the Statement of Accounts	25
3.	Comprehensive Income and Expenditure Statement	27
4.	Movement in Reserves Statement	29
5.	Balance Sheet	31
6.	Cash Flow Statement	33
7.	Notes to the Financial Statements - Expenditure and Funding Analysis	35
8.	Other Notes to the Financial Statements	37
9.	Collection Fund	111
10.	Group Accounts	115
11.	Annual Governance Statement	129
12.	Independent Auditors' Report to the Members of Sefton Council	161
13.	Glossary	165
14.	Abbreviations	173
15.	Useful Addresses	175

# 1 NARRATIVE REPORT

# **Introduction**

Sefton is a Metropolitan Borough Council, providing the full range of local authority services to the residents of Sefton. These services include planning, licensing, street cleansing, highways maintenance, and refuse collection, as well as safeguarding vulnerable children and helping older people retain their independence.

Located on the west coast of England between Liverpool in the south and Lancashire in the north / northwest, the Council covers the area from Bootle in the South, through Seaforth, Waterloo, Crosby, Thornton, Altcar, Ince Blundell, Lunt, Freshfield and Formby, up to and including Birkdale, Ainsdale, Southport and Crossens in the North. It also includes the areas of Maghull, Lydiate and parts of Melling and Aintree. It is responsible for providing services to approximately 276,000 residents, local businesses and industry.

As a local authority, Sefton is accountable to Central Government and the electorate. It is responsible for continuously looking to improve its services to ensure that it meets the needs of the local community. Each service must ensure that the local taxpayers are receiving "value for money" by delivering high quality outcomes.

The Council has continued to face significant financial challenges in 2020/2021. As a result of the Government's austerity program, the Council's core grant funding was reduced every year over a tenyear period between 2010/2011 and 2019/20. By 2019/2020 core Government grant funding had reduced by more than 50%. As a result of the cuts in grant funding, local authorities are now more reliant on local sources of income such as Council Tax and Business Rates. During this period the Council has also seen a rise in demand for statutory services, most notably social care services provided to vulnerable adults and children.

For 2020/21, the Government announced an £8.0 million (8.3%) increase in the Sefton Council's core grant funding, which included a £6.7 million increase in Social Care Grant in recognition of the social care pressures faced by local authorities. This was a welcome increase in core grant funding, the first seen since 2010/11, however, core grant funding remained lower than it was in 2015/16 in cash terms and lower than it was in 2017/18 in real terms (based on movements in the CPI Index).

As a result of the previous funding cuts and the increase in demand for statutory services, the Council has needed to identify and agree savings of £233 million within its financial plans between 2010/11 and 2019/20. The impact of these savings has required a radical change to the way that the Council operates and provides services. To facilitate this change, the Council undertook a major consultation exercise in 2016 to identify the areas that local residents thought the Council should prioritise for use of its resources (Sefton 2030 Vision and Council Core Purpose). The outcome of this consultation is summarised later in this document. The Council also invited the LGA to undertake a peer group review which was undertaken in September 2018, the recommendations of this review are being implemented over a number of years.

In order to facilitate the changes required to meet the Council's future priorities, we have developed a Framework for Change program. This program covers three main strands, Economic Growth and Strategic Investment, Council of 2023 and Demand Management An overview of Framework for Change is also provided later in this document.

The challenges faced by the Council in 2020/21 have been compounded as a result of the Coronavirus (COVID-19) pandemic, with an exponential increase in demand for services, loss of income from fees and charges and significant reductions from business rates and council tax receipts also being experienced. It has also introduced a great deal of uncertainty about the level of funding the Council will be able to raise from these sources in 2021/22 and future years.

# Coronavirus (COVID-19)

The coronavirus pandemic has affected all our lives over the past 12 months resulting in a most complex set of circumstances. Protecting the health of our staff, members of our community, and visitors to our area, whilst continuing to provide vital services to the most vulnerable has been our priority during this crisis. We have done this in partnership with the Government, other local councils, partner agencies and businesses. We have also provided extensive communications to help our community deal with the effects of the pandemic and are planning for the recovery phase.

#### **Response Structures**

In the first stages of response, the Council established a Strategic Coordination Group (SCG), chaired by the Chief Executive and comprising the Executive Leadership Team, Heads of Service, key specialists, representatives from each Council service area, and partner organisations such as the police and Clinical Commissioning Group (CCG). The SCG coordinated the Council's response in alignment with the Merseyside Local Resilience Forum (MRF), which has implemented established and well-rehearsed emergency planning governance arrangements to coordinate a multiagency response.

#### How the Council has responded

Since the lockdown was announced on 23 March 2020, the council has:

- Maintained core services e.g. social care, refuse collection, highways maintenance, public health, registrar services, planning, economic development and business support.
- Closed some services e.g. Libraries, Leisure Centres, Atkinson (Arts Centre and Theatre) during periods of lockdown, with our libraries and the Atkinson continuing to offer online services.
- Offered support to more than 24,000 people identified as clinically extremely vulnerable, including emergency food support, basic care needs and delivery of medicines.
- Opened a virtual contact centre available 7 days a week, taking more than 9,000 calls regarding access to testing facilities, supermarket referrals, Test & Trace Self-Isolation payments and sent over 50,000 text messages to clinically vulnerable people to direct them to support
- Supported more than 100 care homes. Ensuring that vulnerable adults are safe. Including an immediate resource injection, daily calls to care homes, addressing concerns about future viability. Providing an integrated social work response to vulnerable residents.
- Ordered more than 2 million items of personal protective equipment.
- Supported schools and nurseries that have remained open during lockdown to educate the children of key workers. As well as sourcing over 1,100 laptops to ensure that children and young people could continue to access education and training opportunities
- Arranged temporary accommodation for 140 homeless households.
- Responded quickly to the need to deliver a Free School Meals scheme in place in October, issuing over 5,000 vouchers to eligible families.
- Transitioned staff to home working were possible.
- Redeployed over 500 staff.
- Registered over 1,000 Sefton residents as volunteers, who along with Sefton Councillors have been actively involved in making over 32,000 with those that needed continued welfare support during the lock down periods.
- Delivered in partnership the first mobile covid-19 testing centre in Cheshire and Merseyside, delivered SMART coronavirus testing for people with no symptoms, and co-ordinated asurge testing operation to understand the spread of a South African variant of Covid-19 in three wards in Southport.
- Assisted businesses to operate safely, paid around £68 million of business support grants, and reissued more than 1,500 business rate bills to ensure local businesses benefited from additional new business rate reliefs.
- Awarded more than £2.6 million of COVID-19 council tax hardship discounts to over 15,000 low income households.

#### **Economic** Impact

The economic impacts on Sefton has been immediate and severe during the first lock-down, with 27,700 jobs furloughed in the borough, and support being provided to 8,500 self-employed individuals, a substantial increase in those claiming Universal Credit (in excess of the Liverpool City Region average), with a disproportionate impact on the young. The true impact of the pandemic will not be known for several years, however, it is clear that the impact will be felt beyond the medium term and the demand for council services will increase while the council is aiming to support economic recovery.

# Impact on Council finances

Covid-19 has had a significant impact on both demand for existing services as well as demand for new services. Adult social care has been disproportionately affected by COVID-19, particularly in relation to the impact on care homes. Children's Services has also experienced and is forecast to continue to experience significant demand increases. This has led to a significant increase in the cost of service provision.

The pandemic has also had a significant impact on the Councils income streams:

- Fees and charges for car parking, leisure facilities, and adult social care have experienced significant reductions as a result of the lockdown and subsequent social distancing rules.
- Business rates income has reduced as businesses fail or struggle to make payments due to the impact of lockdown or reductions in orders and sales due to reduced demand post lockdown.
- Council tax income has reduced as residents lose their jobs or struggle to make payments as a result of reductions in income. The number of working age residents claiming council tax support increased by approximately 1,300 during the first six months of 2020/21.

It is anticipated that it will now be more difficult to achieve the savings targets set out in the Council's 'Framework for Change' programme.

The Government made additional funding available to councils to assist in meeting some of the additional expenditure pressures. Sefton's share of the emergency funding totalled £23.7m during 2020/21.

The impact of Covid-19 on the Council's finances in 2020/21 is summarised below:

	£'m
Cost of responding the pandemic	17.0
Loss of income from fees and charges	16.1
Reduced Council Tax receipts	5.1
Reduced Business Rates receipts	4.7
Sub Total	42.9
Government Funding Received	(23.7)
Forecast Shortfall before income compensation	19.2

Regular updates have been reported to the Government and Council Members throughout the year.

# An overview of Sefton Council

#### Sefton Councillors in 2020/2021

The Council is composed of 66 councillors (three for each of the Borough's 22 wards), with one-third elected three years in every four. The political analysis of the councillors as at 31 March 2021 is identified below:

Labour	41
Liberal Democrat	12
Conservative	6
Independent	5
Vacant	2

Local elections were suspended in 2020 as a result of the Coronavirus pandemic, as a result there was no opportunity to elect new Council members to the vacant wards before May 2021.

Councillors are democratically accountable to residents of their ward. The overriding duty of councillors is to the whole community, but they have a special duty to their constituents, including those who did not vote for them.

Councillors have to agree to follow a Code of Conduct to ensure high standards in the way they undertake their duties. The Audit and Governance Committee trains and advises them on the Code of Conduct which is set out in Chapter 2 of the Council's Constitution.

# **Management Structure**

#### <u>Councillors</u>

Along with many other authorities, a Leader and Cabinet management structure has been adopted. The Council appoints the Leader of the Council, approves those matters which are part of the Council's policy framework and provides an opportunity through questioning and debate for the Cabinet to be held to account.

The Cabinet has to make decisions which are in line with the Council's overall policies and budget. If it wishes to make a decision which is outside the budget or policy framework, this must be referred to the Council as a whole to decide.

Individual Members of the Cabinet make decisions on service issues within their area of responsibility (portfolio) under delegated powers set out in Chapter 5 of the Constitution.

There are four Overview and Scrutiny Committees which support the work of the Cabinet and the Council as a whole. They allow citizens to have a greater say in Council matters by holding public inquiries into matters of local concern:

- •Overview and Scrutiny Committee (Adult Social Care and Health)
- •Overview and Scrutiny Committee (Children's Services and Safeguarding)
- •Overview and Scrutiny Committee (Regeneration and Skills)
- •Overview and Scrutiny Committee (Regulatory, Compliance and Corporate Services)

These lead to reports and recommendations which advise the Cabinet and the Council as a whole on its policies, budget and service delivery. The Committees also monitor the decisions of the Cabinet.

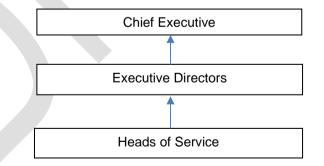
There is also the opportunity for the public to ask questions or submit petitions directly to the Council.

The Leader of the Labour Group, Councillor Ian Maher, is the Leader of the Council.

#### Strategic Management

The senior management structure aims to reflect the need for departments to collaboratively work together as 'One Council' and thereby maximise capacity and avoid duplication. In support of the politicians, the senior management structure is identified below.

The posts shown below formed the Strategic Leadership Board in January 2021.



<u>Executive Directors</u>: (1) Adult Social Care and Health, (2) Children's Social Care and Education, (3) Corporate Resources and Customer Services, (4) People.

<u>Heads of Service</u>: (1) Adult Social Care, (2) Children's Social Care, (3) Communities, (4) Commercial Development, (5) Economic Growth and Housing, (6) Education (7) Highways and Public Protection, (8) Locality Services, (9) Public Health & Wellbeing, and (10) Strategic Support.

The changes to the Strategic Leadership Board in recent years have reduced the number of heads of service reporting directly to the Chief Executive. The changes are intended to provide for clearer reporting lines (with appropriate span of control) and concentration on key strategic areas.

#### Other Employees

At the end of 2020/2021 the Council employed 2,772 people (full time equivalents, excluding schoolbased employees). As part of the process to reduce costs to ensure a balanced budget, roles and responsibilities have changed and the number of employees has reduced considerably over recent years. Since 2010, when the austerity measures were imposed, the Council has reduced the number of full-time equivalent staff by 24%.

# Sefton 2030 Vision and Council Core Purpose

In November 2016, the Council approved the Sefton 2030 Vision and the Council Core purpose. This was developed following an extensive consultation with residents, businesses and many visitors to the borough. In their thousands, these groups told the Council they want to be involved in planning the future, what matters to them and how all stakeholders need to work together to make the vision happen. The Vision will enable the Council and partners to demonstrate the connected thinking and action. It will also enable the Council to bring about meaningful and measurable plans with targets, timescales and a performance management framework.

In supporting the delivery of the Vision, the Council approved the following refined Core Purpose to articulate its role in delivering the 2030 vision.

- Protect the most vulnerable: i.e. those people who have complex care needs with no capacity to care for themselves and no other networks to support them. For those who are the most vulnerable we will have a helping role to play, we will challenge others to ensure we all protect the most vulnerable and where we need to, we will intervene to help improve lives.
- Facilitate confident and resilient communities: The Council will be less about doing things to and for residents and communities and more about creating the capacity and motivation for people to get involved, do it for themselves and help one another. We will create an environment in which residents are less reliant on public sector support and which have well developed and effective social support.
- Commission, broker and provide core services: The Council will directly deliver fewer services but will act as a broker and commissioner of services which meet the defined needs of communities, are person-centred and localised where possible. We will deliver services which can't be duplicated elsewhere or where we add value.
- Place-leadership and influencer: Making sure what we and what others do are in the best interests of Sefton and its residents and has a contributing role to the 2030 vision of the borough. This includes strong leadership and influencing partner organisations to work towards common goals and building pride in the borough.
- **Drivers of change and reform:** The Council will play a key role in leading change and reform to improve outcomes for Sefton residents and continuously improve the borough.
- **Facilitate sustainable economic prosperity:** That is, people having the level of money they need to take care of themselves and their family; creating the conditions where relatively low unemployment and high income prevail, leading to high purchasing power; and having enough money to invest in infrastructure.
- **Generate income for social reinvestment:** The Council will develop a commercial nature and look to what it can do either by itself or with others to generate income and profit that can be reinvested into delivering social purpose.
- Cleaner and Greener: The Council will work with others to maintain Sefton's natural beauty and ensure that its many assets provide a contribution to Sefton's economy, peoples wellbeing and the achievement of the 2030 Vision.

#### Governance / VFM / Risk

The Council is required to review its governance arrangements on an annual basis, along with its arrangements for achieving economy, efficiency and effectiveness, and ensuring it is identifying and managing risk effectively.

The annual review has been undertaken and the outcome of that review is reported in the annual governance statement (AGS) which is published as part of the statement of accounts. A copy of the AGS can be found in section 11 of this document.

# LGA Peer Group Review

In September 2018, a six-strong team of expert local government officers and councillors were invited in by the council and spent four days talking to over 140 staff, councillors of all parties, and public and private partners.

The peer review team considered five core themes; understanding local context and priority setting, leadership of place, financial planning and viability, organisational leadership and governance and capacity to deliver.

Throughout the review, they commented on how impressed they were by the energy, commitment and appetite for change held by the workforce which they felt put the council in a strong position to continue its transformation journey and effectively play its role in achieving the Sefton 2030 vision.

Their independent findings also praised the council for listening to and serving its communities well through a challenging period of austerity and highlighted the council's knowledge of Sefton.

They recognised Sefton's combined strong political and managerial leadership as a key driver of success in managing a 51% reduction in grant funding through effective budget planning.

In a full feedback report, the peer review team suggested some areas of improvement for the council to consider going forward, including prioritising the refresh of the core purpose, accelerating work on a local economic growth strategy and clearer parameters around commercialisation.

The Council's Cabinet agreed that their recommendations be accepted, and authorised officers to develop an associated action plan; this plan was agreed by Cabinet in January 2019. Since then a progress report and updated action plan has been considered and approved by Cabinet in March 2020.

The LGA were to due follow up the initial review with a visit in 2020 to assess progress against their recommendations, however, this has been postponed until later in 2021 because of the coronavirus pandemic.

#### Framework for Change 2020 programme

In March 2021, the Council approved the continuation of the Framework for Change 2020 Programme as part of its budget setting process along with the commencement of all appropriate activity required to deliver the programme as it develops.

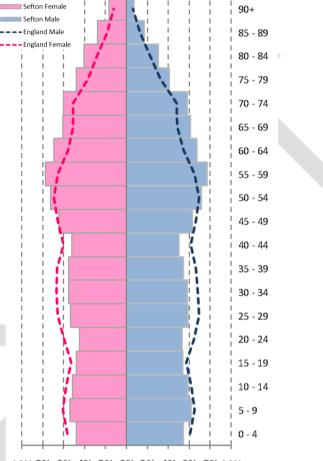
This is a comprehensive and ambitious programme that seeks to support the delivery of the Council's core purpose and vision for 2030. The programme is complex and spans a number of financial years. It aims to develop new ways of working that will improve efficiency and deliver a balanced and sustainable budget.

Theme	Workstreams
Council of 2023	<ul> <li>Service inputs and new operating models</li> <li>New Ways of Working and Taking Advantage of Technology</li> <li>Workforce Development</li> <li>Organisation design across the Council</li> </ul>
Demand Management	<ul> <li>Localities - further embedding early intervention and prevention</li> <li>Children's Social Care – Delivering the Children's Plan</li> <li>Adults' Social Care</li> <li>Streetscene</li> <li>Education Excellence</li> <li>Special Educational Needs and Disability (SEND)</li> </ul>
Economic Growth and Strategic Investment	Town Centre Regeneration, Large Employment Sites, Strategic Transport Schemes, Coast Access Gateways, Industry sector development, Housing, Employment and Skills, and Investment.

The Framework for Change 2020 programme is focussed on the following themes:

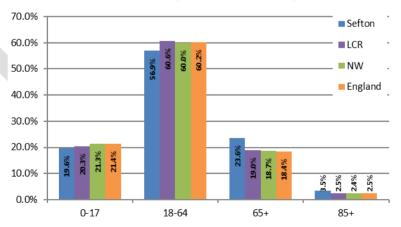
#### Age Profile of Sefton Residents

The age profile of residents is important to local authorities as it influences where / what services are provided. The latest Office for National Statistics Mid-Year Estimates for 2019 indicated that Sefton's total population was 276,410. The figures also showed that 24% of Sefton's residents are aged 65 and over; this is above the Liverpool City Region - LCR (19%), North West (19%) and national average (18%). Sefton is ranked 70<sup>th</sup> out of 320 local authorities for the rate of residents aged 65 or over. The high proportion of older residents has an impact on the level of resources that the Authority requires for elderly care provision. Sefton is in the highest 25% of Local Authorities for the proportions of elderly residents across the country.



10% 8% 6% 4% 2% 0% 2% 4% 6% 8% 10%

#### Comparison of Sefton's Age Profile to LCR, NW & England (2019)



At 24%, Sefton has the 7<sup>th</sup> highest proportion of over 65's across the 39 North West local authorities and is highest of the six Liverpool City Region (LCR) authorities.

Sefton is the 39<sup>th</sup> highest LA for the proportion of residents aged 85 and over throughout England and is the 5<sup>th</sup> highest in the North West, at over 3% of the overall population, Sefton is again higher than the LCR, North West and national proportions of 2%. The Borough is again the highest of the six LCR authorities.

The number of residents over 65 is projected to increase steadily between 2018 and 2043. For males, the increase is projected to be 36% (28,132 to 26,617) and an increase for females of 31% (35,900 to 46,938). This means an overall 65+ population increase of 36% rising from 62,600 in 2016 to 85,000 by 2037.

Greatest increases are amongst those aged 85 and above with and overall increase of 73% (9,309 to 16,134). The male over 85 population rising by 104% (3,146 to 6,418) between 2018 and 2043. For females, the increase is projected to be 58% (6.163 to 9,716).

The rate of increase in the over 65 population of 33% compared to overall population increases of just 6% means that by 2043 approximately one in three Sefton residents will be age 65 or over.

Projected reductions in working age population (16 to 65-year olds) of 3% compared to increases in the over 65 population will mean the proportion of the adult population of the borough that is of pensionable age will be 29% by 2043, compared to 23% in 2018.

Source: Mid-Year Population Estimates 2019 / Population Projections 2018

# Performance information

# **Core Funding**

<u>Business Rates</u>: The Government increased the standard business rate multiplier by 1.6% in 2020/21. The Council billed £33.163m of business rates charges in 2020/21 (net of reliefs), this was £38.900m lower than the net amount billed in 2019/20. The reduction in business rates income is largely due to the expansion of retail discounts announced by the Government in March 2020 in response to the Coronavirus pandemic. The council collected 96.4% of the amount billed in the year, down from 98.3% in 2019/20. A deficit of £47.136m is reported in the Collection Fund in 2020/21 of which Sefton Council's retained share is £46.665m (99.0%). A large proportion of this deficit is due to the increased amount of retail discounts which are funded by Government grants of £38.784m leaving an underlying deficit of £7.881m which is due to a reduction in rateable values as well as increase in the provisions made for non-payment and appeals. The Government have announced a Coronavirus Tax Income Guarantee Scheme Grant that is expected to cover £3.654m of the retained business rates losses, however, the grant allocations have yet to be confirmed. The remaining deficit of £4.227m will need to be recovered over the next three years (2021/22 to 2023/24).

<u>Council Tax</u>: The Council increased its council tax band D charge by £62.73 (3.99%) in 2020/21. This included a social care precept of 2.0%. The Council billed £166.078m of council tax charges in 2020/21 (including precepts) of which £157.733m (95.0%) was collected in the year, down from 95.8% in 2019/20. A deficit of £4.622m is reported in the Collection Fund in 2020/21 of which Sefton Council's share is £3.887m (84.1%). The deficit is largely due to the impact of Coronavirus which resulted in an increase in exemptions, single occupancy discounts, and council tax support claimants in the year, as well as an increase in the provision for non-payment. The deficit will need to be recovered over the next three years (2021/22 to 2023/24).

<u>Government Grant Funding</u>: The Government's Austerity programme resulted in a reduction in Sefton's core grant funding of more than 50% between 2010/2011 and 2019/2020. During 2020/2021, Sefton's core grant funding (including Settlement Funding Assessment, New Homes Bonus, Improved Better Care Fund, and Social Care Grant) increased by £8.0m (8.3%), which included a £6.7 million increase in Social Care Grant in recognition of the increased social care pressures faced by local authorities. This the first increase in core grant funding since 2010/11. However, core grant funding remains lower than it was in 2015/16 in cash terms and lower than it was in 2017/18 in real terms (based on movements in the CPI Index).

<u>Future Funding</u>: In November 2020, the Chancellor announced a one-year Spending Review that set out the funding envelope for Government Departments for 2021/22. Consequently, the local government finance settlement announced in February 2021 covered only one year and included a significant amount of one-off funding. This leaves Sefton's future funding levels uncertain and makes medium-term financial planning difficult. The Covid-19 pandemic has increased the financial pressures on both national and local government with the resulting economic downturn placing even more uncertainty on finances. Despite this unprecedented uncertainty, the Council has prepared and agreed a Medium-Term Financial Plan for the period 2021/22 to 2024/25 setting out its planned approach to funding service provision over the next four years. This plan will be subject to revision as additional information becomes available.

#### **Economy**

The Borough has a mixed economy ranging from industry, commerce and tourism. The east bank of the Port of Liverpool is actually in Sefton, not Liverpool. The opening of "Liverpool 2", the new deepwater container terminal is expected to provide many opportunities to improve the economy further.

Sefton is part of the Liverpool City Region and the embryonic "Northern Power House" which is expected to provide further impetus to the local economy in the future.

Latest available key data on the Sefton economy

- The unemployment rate in Sefton in in February 2021 was 7.1%, putting the Borough in the top 25% of LAs nationally. Sefton is on par with the unemployment rate seen across the North West yet is higher than the national rate (6.6%). Compared to the previous year the number of unemployed people in Sefton has increased by approximately 5,500 and is at its highest level for the past 10 years.
- The economic activity rate in Sefton is 77.5%, lower that the 79.0% seen across Great Britain
- There are currently 126,400 Sefton residents in employment (75.7% employment rate).
- In 2020, the average full-time earnings for Sefton residents is £572 per week, or £29,749 per annum, 2.6% lower than the Great British average.
- The National Living Wage increased to £8.91 per hour in April 2021 for over-23s only.
- o 53.4% of residents are educated to NVQ Level 3 or above.
- Sefton's Rank of Average Score in the Indices of Multiple Deprivation (IMD) 2019 was 89th out of 317 local authorities (317 being the least deprived).
- There are 38 Sefton LSOA's (Lower Super Output Area used in census collection) in the most deprived 10% of LSOAs across England. Seven of the 38 LSOA's are in the most deprived 1% of LSOA's nationally, six are in Linacre Ward; the other is in Derby Ward.
- 50 out of 189 LSOAs have a deprivation score less than in 2015 indicating that deprivation has reduced in the area. Meaning nearly three quarters of the areas have an increased deprivation score, indicating they have become more deprived.
- Sefton is ranked 89<sup>th</sup> out of 317 local authorities for deprivation affecting Children and 72<sup>nd</sup> for deprivation affecting Older people in 2019.
- 31 LSOA's across Sefton fall in to the most deprived 10% areas for children, with 31 being in the most deprived 10% for older people. Five of the 31 fall within the top 1% of deprived areas nationally for children (located in Linacre 3, Derby -1 and Litherland -1 wards). One LSOA is in the top 1% of deprived areas in England for older people (located in Debry ward).
- 80 of Sefton LSOA's have seen the child related deprivation score (and therefore the deprivation affecting children) increase from 2015 to 2019, with 97 Sefton LSOA's seeing increases in older people related deprivation.

Source: NOMIS Claimant count by sex and age February 2021, ONS Annual Population Survey October 2019 September 2020 / January to December 2019, ONS Annual Survey of Hours and Earnings – Residents Analysis 2020, IMD 2015/19

#### **Social Care**

Sefton's Adult Social Care dealt with some 22,000 contacts during 20/21, 31% of these related to new clients. Sefton supported some 6,000 clients in long term community or residential services during the year, along with providing support to some 400 carers.

At the 31<sup>st</sup> March 2020, there were 2,270 Children in Need, a rate of 419.9 per 10,000 population, considerably higher than that of England (323.7) and Sefton's Statistical Neighbours (370.9). At the same time 258 children were subject to a Child Protection Plan which was 47.7 per 10,000 population again higher than the national figure (42.8), but lower than the Borough's Statistical neighbour (48.4). With 566 children recorded as Looked After as at 31<sup>st</sup> March 2020, as with Children in Need and Child Protection Plans, the Children Looked after rate is considerably higher than that seen nationally (104.7 compared to 66.6 per 10,000 children) the Statistical Neighbour group was also lower (86.4).

The Extension Year of the Sefton Turnaround Programme was completed on 31st March 2021. The target of 357 families was reached with the cohort being 'turned around' meaning that the LA could draw down funding from the government of £800 per family. This generated £285 600 worth of funding to support interventions provided by Social Workers to support families. The second extension year commenced on 1st April 2021 and is due to end on 31st March 2022. The target is to turn 357 families round within the timeframe which will generate a further £285 600 of funding. The name and marketing of the Turnaround Programme has now been changed to the 'Supporting Families' Programme.

[Sources: Sefton Adult Social Care, B1 Children in Need and Episodes of Need 2020, D1 Child Protection Plans 2020, LA – Children looked after numbers and ratees per 10,000 children aged under 18 years 2020, LAIT April 2021, Turnaround Families Database]

#### Tourism

Sefton has over 22 miles of coastline boasting a number of beautiful beaches and stunning natural beauty. Attractions range from Gormley's "Iron Men" on the beach in Crosby, to the Pinewoods (and red squirrels) in Formby, to the iconic attraction of Southport, with its elegant shopping in classic Victorian surroundings.

Southport has hotels, attractions, restaurants and pubs, with the oldest cast iron pier in the UK stretching across Southport beach. It is rumoured that Napoleon re-modelled certain parts of Paris based on his knowledge of Southport during his stay in the town back in the mid-19th century. Southport also hosts a superb events programme including the annual Air Show, Fireworks Championship and Flower Show while Sefton is also home of the Grand National.

There are many world class golf courses within Sefton, Royal Birkdale regularly hosts The Open while Hillside Golf club has recently hosted The British Masters. The area's reputation for golf is known nationwide and is known as "England's Golfing Capital" due to the number and variety of top-quality courses. This attracts visitors from the across the UK and many from the United States, Europe and Japan.

#### Technology / Systems

The Council is now in the third year of a five-year contract with Agilisys Ltd for the provision of IT services to the Council. This agreement has enabled the Council to reduce the annual costs of IT services, and it will also allow the Council to benefit from the innovation and best practice which Agilisys has implemented for other local authorities.

Sefton Council has completed an ambitious IT Transformation Programme, which has seen the deployment of new and upgraded end user devices to officers, the introduction of collaboration software such as Office 365, SharePoint and Microsoft Teams.

The COVID-19 pandemic has expedited the Council's ongoing move towards agile working, and the Council is using new IT initiatives to support this. A new virtual Contact Centre was implemented at short notice in 2020 so that Council staff can still take customer calls whilst working from home, and the Council's main telephony system is due to move to a cloud-hosted solution during 2021 so that calls can be made and received irrespective of location.

2021 will also see the second phase of the migration of Council systems and data to cloud hosting.

An improved broadband offer to Sefton schools has been implemented, which provides faster connectivity and better value for money.

Councillors have been issued with new mobile devices and technology which allows them to conduct their duties more efficiently by granting access to key information and electronic communication with citizens whilst on the move. This has resulted in a reduction in the use of paper and printing for Council meeting documentation. In addition, Council meetings are currently being conducted virtually via Microsoft Teams.

The Council is also looking to rationalise its use of systems to leverage use of existing investments, deploy better integration between systems and reduce the overall spend in this area. Continued leverage of the Council's Microsoft software is constantly being explored and progressed; this provides efficiency improvements to the Council and ensures we maximise our financial investment.

The Council continues to improve and develop its digital offering to customers. The Council website will be re-designed in 2021, and the deployment of a new digital Customer Experience platform is in progress, which will increase and enhance self-service on a variety of services 24 hours a day.

The Council is actively exploring the design and implementation of assistive living technology which will allow older and/or vulnerable adults to live independently at home.

#### **Financial Overview**

#### **Revenue Budget Process / Council Tax**

Unlike in previous years, the Council was unable to formulate a multi-year budget plan due to the one year Local Government Finance Settlement and the lack of clarity over future settlements. The Council identified a budget shortfall for 2020/2021 of £9.145m. Specific options to contribute to the budget shortfall in 2020/2021 were identified, including a 3.99% increase in Council Tax (including a 2% increase for the Adult Social Care Precept). Councillors were reminded that the use of one-off resources should only occur in setting a robust financial plan when there is a clear short-term requirement and that these are not used to avoid making budget savings.

The Council experienced significant budget pressures in some service areas, particularly Children's Social Care, Children with Disabilities, Home to School Transport and Locality Services. However, the Council did identify underspending in other areas as well as implementing various mitigating actions during the year to ensure there would be no overspend, particularly in light of the financial pressures due to COVID19. These measures enabled the outturn position to be a net underspend of £2.794m.

#### Financial risks up to 2020/2021

The budget reductions identified in the budget for 2020/2021 highlight the growing level of financial risks the Council will be facing over the coming years and the level of risk which it is possible to mitigate. The financial forecasts themselves are only estimates of future political, economic, environmental and demographic forecasts which contain many variables and degrees of uncertainty.

The budget proposals made to date contain some risks, given the extent and the impact of the £233m savings Sefton had faced to March 2020. The Council has been made aware of the consultations conducted since 2011 in determining the equality impact and risks of the reductions and reconfigurations of services. All options require close monitoring of implementation and delivery and any non-achievement reported and corrected in a timely way.

The 2020/2021 budget represented the eleventh successive year of budget reductions for Sefton Council and has required more challenging solutions to achieve a balanced budget for 2020/2021.

Delivering savings over such a long period has had a significant impact on the delivery of Council services. In developing the approach to delivering the savings it was important to balance the delivery of savings with the protection of those services which contribute the most to the delivery of the Vision and Core Purpose.

Achieving the ambitions of Sefton 2030 also requires the Council to be financially sustainable, to ensure services align with the core purpose and that the Council works with partners to achieve better outcomes.

In order to meet this challenge, the Council has developed a 'Framework for Change' which is comprised of the following pillars which will help the Council deliver against its stated objectives including financial sustainability. These are:

- Economic Growth and Strategic Investment;
- Council of 2023;
- Demand Management.

Each of these themes will contribute towards delivering the Sefton 2030 Vision and a financially sustainable Council.

# **Revenue Financial Performance of the Council 2020/2021**

#### Non-School General Fund Net Expenditure

The General Fund encompasses expenditure relating to the day-to-day running of the Council. Transactions relating to Schools' delegated budgets are included within the General Fund but because Schools are entitled to retain any year-end balances for future use, the General Fund balances are analysed according to whether or not they belong to Schools.

On 27 February 2020, the Council approved a revenue budget for 2020/2021 of £225.885m, which included £1.179m relating to the expenditure of Parish Councils. At that time, it was anticipated that balances for non-school budgets would total £7.539m at 31 March 2021. As a result of an overspend of £0.555m in 2019/2020 the anticipated year-end balances position was revised to £6.984m. The 2020/2021 Budget assumed an increase in general balances of £1.5m as part of a strategy to increase balances and ensure financial resilience.

Overall, actual expenditure for 2020/2021 on General Fund services (excluding Schools' delegated expenditure) was £2.794m lower than the Base Estimates which has increased General Fund Balances further.

The Authority's reported Non-School General Fund balances at 31 March 2021 are therefore £11.278m as shown in the following table:

Non-School General Fund Balances	<u>£m</u>
Actual Non-School General Fund Balances at 31 March 2020	-6.984
Plus Budgeted Contribution to Balances	-1.500
Plus underspend in comparison to the 2019/2020 Base Estimate:	-2,794
Actual Non-School General Fund Balances at 31 March 2021	-11.278

A comparison of actual expenditure to budgeted expenditure is shown below:

Net Revenue Expenditure	Budget	Net	Adjustments	<u>Outturn</u>	<u>Variance</u>
		Expenditure	for Internal	Expenditure	
		Chargeable	<u>Recharges /</u>	against	
		to General	Earmarked	Budget for	
		<u>Fund</u> Balanaaa	<u>Reserves</u>	Monitoring	
		<u>Balances</u> (per EFA)		Purposes	
	£m	£m	£m	£m	£m
Services	<u></u>	<u> 4111</u>	<u> 4111</u>	<u></u>	<u> </u>
Strategic Management	3.136	1.042	1.890	2.932	-0.204
Adult Social Care	94.800	99.936	-8.125	91.811	-2.989
Children's Social Care	34.977	40.981	-1.227	39.754	4.777
Communities	18.359	22.508	-3.809	18.699	0.340
Corporate Resources	8.501	30.708	-23.020	7.688	-0.813
Economic Growth & Housing	5.659	5.747	-0.400	5.347	-0.312
Education Excellence	9.783	9.154	0.623	9.777	-0.006
Education Excellence -	0.000	-4.977	4.977	0.000	0.000
Schools					
Health and Wellbeing	18.498	16.405	1.519	17.924	-0.574
Highways & Public Protection	10.553	9.380	0.816	10.196	-0.357
Locality Services	12.240	13.491	-1.067	12.424	0.184
		0.001			
Other Services	3.123	2.284	0.745	3.029	0.006
Total Service Net	219.529	246.659	-27.078	219.581	0.052
Expenditure	219.529	240.039	-21.010	219.301	0.052
Budget Pressures Fund	1.000	-	-	-	-1.000
In Year Savings	5.411	-	-	-	-5.411
Corporate Items	8.940	20.701	-7.728	12.973	4.033
Levies	34.701	34.701	-	34.701	-
Parish Precepts	1.179	1.179	-	1.179	-
Total Net Expenditure	270.760	303.240	-34.806	268.434	-2.326
Financed by:					
Council Tax Payers	-137.856	-137.856	-	-137.856	-
Business Rates Top-Up	-21.249	-21.249	-	-21.249	-
Retained Business Rates	-66.779	-66.779	-	-66.779	-
General Government Grants	-46.376	-142.313	95.469	-46.844	-0.468
		000 107	05.400	070 700	
Total Financing	-272.260	-368.197	95.469	-272.728	-0.468
Amount Funded from /	-1.500	-64.957	60.663	-4.294	-2.794
contributed to (-) General	-1.500	-04.537	00.003	-4.234	-2.794
Balances					
Buiunous					

Note: The total of the figures shown above for Other Services and Corporate Items are categorised differently in the Expenditure & Funding Analysis (total of Corporate Unallocated Costs and Financing and Investment Income & Expenditure)

For clarity, brief definitions some services are noted below to help the reader understand what some of the functions that are provided: -

- Communities – Services include amenities and support for local neighbourhoods, youths, libraries and arts, sports and families.

- Locality Services – The delivery of key services including refuse collection / recycling, street cleansing, burials and cremation, school meals, crossing patrols, parks, coast and countryside.

The main variances relate to four key areas:

<u>Adult Social Care</u> – Adult Social Care underspent in 2020/21 by £2.989m. Reports to Cabinet during the year highlighted that there were a number of significant assumptions and uncertainties relating to COVID-19 that would impact on the outturn position at the year-end. Detailed work was undertaken on the level of expenditure relating to hospital discharges due to COVID-19 which will be funded by the CCGs from the allocations of funding they have received for this purpose from the Government, and how much will need to be funded by the Council. Similarly, detailed work was undertaken to evaluate the financial impact of the pandemic on the service's residential and day care services budgets. The impact of these two areas have resulted in the underspend for 2020/21. The monthly budget monitoring reports later in 2020/21 made reference to these issues and an underspend of £1.500m was included in the forecast pending finalisation of the issues.

<u>Children's Social Care</u>: Children's Social Care overspent in 2020/21 by £4.777m. This level of overspend was forecast consistently through the year and relates to the significant overspend on Placements and Packages. This budget is demand led, and as such, is particularly volatile, depending on the increasing numbers of children becoming looked after and where they are placed (the number of looked after children increased from 578 at the start of the year to 617 by the end of the year).

<u>Corporate Resources</u> - The surplus of £0.813m for Corporate Resources primarily relates to savings made against staffing budgets which is due to posts being held vacant in order to contribute to the overall budget pressures faced by the Council. In addition, the surplus includes savings of £0.337m due to elections being postponed in May 2020.

<u>Budget Pressures Fund / In Year Savings</u> - The Council implemented a remedial plan to ensure the Council's in-year budget didn't overspend. This included the delivery of the in-year saving proposals and the use of the Budget Pressures Fund.

<u>Corporate Items</u>: A variance of £4.033m is mainly due to the deficit relating to the Strand Shopping Centre as a consequence of the impacts of the COVID-19 pandemic and the transfer of £1.5m into an Earmarked Reserve to support the recruitment of additional staffing to support Children's Social Care in 2021/2022.

#### Schools

In accordance with the Fair Funding Scheme for Financing Schools, individual schools are able to carry forward any underspend on their budgets. Conversely, an overspend against budgets become the first call on future available resources. Net expenditure on schools, whether incurred directly from delegated budgets or spent against centrally retained budgets by the LEA in support of schools, is funded from the ring-fenced Dedicated Schools Grant (DSG).

The DSG was underspent by £4.853m in 2020/2021. This comprised an underspend of £4.641m across Individual Schools' delegated budgets, and an increase in the level of DSG school funds held by the Local Authority during 2020/2021 in respect of the Supply Teachers scheme (£0.220m) and the Business Rates scheme (reduction of £0.008m). Movements in Schools' balances during 2020/2021 can be summarised as follows:

Schools' Balances	<u>£m</u>
Schools' balances as at 1 April 2020	-10.823
Overspend on Schools' Delegated Budgets	-4.853
Schools' balances at 31 March 2021	-15.676

The Council's Centrally Retained DSG reserves are separate to its Maintained Schools' balances. These are in respect of Schools' Central Support services; Early Years (non-schools) provision and High Needs (non-schools) provision. The net opening balance of these reserves, as at 1 April 2020, was a deficit of £4.385m. During 2020/2021, this deficit has grown considerably, mostly due to the significant overspending of High Needs. This has taken the reserves into a net deficit position of £6.615m (see below).

Centrally Retained DSG Balances	<u>1 April 2020</u>	<u>Movement</u> 2020/2021	<u>31 March 2021</u>
	<u>£m</u>	£m	<u>£m</u>
Schools Block	-0.544	0.023	-0.521
Early Years Block	-0.505	-0.608	-1.113
High Needs Block	5.434	2.815	8.249
-	4.385	2.230	6.615

DfE permit Local Authorities to carry forward a deficit on their DSG Centrally Retained balances, without any obligations on behalf of Local Authorities to support a deficit position out of non-school Council balances. This position on the earmarking of Centrally Retained DSG Balances is a result of the statutory requirements introduced for 2020/21.

They DfE have offered to work more closely and in cooperation with Local Authorities, to support them in trying to reduce spending, particularly across High Needs, where most Authorities have been struggling to manage. The first requirement will be for the Authority to have plans to balance their inyear spending. They will still be required to provide evidence, at the DfE's request, that overspending issues have been reported regularly to Schools Forum; and that measures are in place to arrest the situation, at least, over a three-year planned period. It has been acknowledged that the full recovery of accumulated deficits however, may not be possible, even over many years, and it is not certain at this stage, whether the DfE may consider, on a case by case basis, some extra funding, to write down some, or all, of their accumulated deficits in this respect.

With the review of High Needs underway, and the actions being taken as explained above, together with the increased settlement for High Needs funding in 2021/22, work will continue to bring expenditure in line with the budget available and then start to repay the existing deficit so as to reduce the financial risk to the Council.

# Capital Strategy / Programme 2020/2021

The Capital Programme Capital Allocation 2021/2022 report was approved by Council on 27 February 2020. As part of Central Government's austerity measures the capital grants previously available to local authorities have reduced year on year. As a result, the previous flexibility afforded to councils to establish a single capital pot from which capital and investment decisions could be made has been eliminated. The three remaining grant allocations received by the Council are in respect of schools, transport and social care (i.e. Better Care Fund) and due to the funding conditions of these grants are utilised within the relevant services.

Capital requirements that reflect the councils Framework for Change programme are considered by the Strategic Capital Investment Group (SCIG). SCIG consists of Cabinet members and its purpose is to review and assess capital funding plans. Recommendations are made to Cabinet and Council for a Capital Investment Plan.

Capital expenditure is principally funded from four areas:

<u>Capital Grants and Contributions</u> – grants from Central Government and other grant funding bodies such as European grants, lottery funding and contributions from private developers.

Capital Receipts – proceeds from the sale of the Council's capital assets.

<u>Revenue</u> – financing capital expenditure from the Council's revenue resources.

<u>Prudential Borrowing</u> – this is external borrowing undertaken by the Council that must be repaid. The Council will only borrow where plans are sustainable, affordable, prudent and offer value for money.

The Capital Programme 2020/2021 report highlighted Government grant funding for 2020/2021 of £3.879m for schools, £5.845m for transport and £4.251m for Better Care Fund, giving a total grant allocation of £13.975m. Of the £3.879m for schools, £0.347m was ring-fenced Devolved Formula Capital Grant, £0.167m, High Need Special Educational Needs and Disability Grant, £1.518m Capital Maintenance Grant and £1.847m Basic Needs Grant. Of the £5.845m for transport, £0.990m was the Local Integrated Transport Block Grant, £2.298m was the Highway Maintenance Block Grant, £0.405m

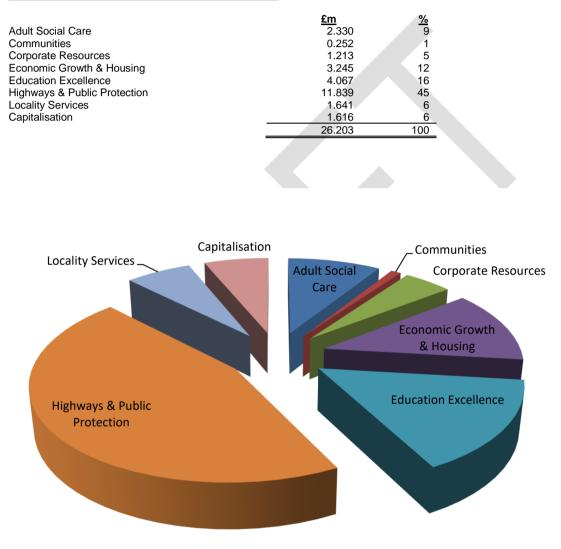
was the Additional Key Route Network Grant, £1.085 was the Sustainable Urban Development Fund and £1.067 was the Merseyside Local Growth Fund STEP.

Capital Expenditure in 2020/2021

In 2020/2021 the Authority spent £26.203m on capital projects. Examples of some of the major areas of spend include expenditure on Schools programme (£4.067m), Highways Integrated schemes (£4.447m), Highways Carriageway maintenance (£3.784m), Highways Winter Service Facility (£2.632m) and Adult Social Care (£2.330m).

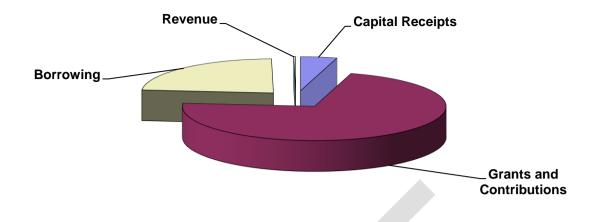
The analysis of capital spending (by departmental categories) and its financing is summarised below-

#### Sefton's Capital Expenditure for 2020/2021



#### Financing of Sefton's 2020/2021 Capital Expenditure

Source of Finance Capital Receipts	<u><b>£m</b></u> 1.164	<u>%</u> 5
Grants and Contributions	18.860	72
Revenue	0.062	0
Prudential Borrowing	6.117	23
-	26.203	100



Total capital expenditure consists of additions to fixed assets of £22.153m (Property, Plant and Equipment - £21.074m, Investment Properties - £1.079m,) and revenue expenditure funded from capital under statute of £4.050m.

# An explanation of the Financial Statements

The Statement of Accounts is intended to give clear information about the Authority's finances. It is intended to answer:

- What did the Authority's services cost in the year of account?
- Where did the money come from to pay for these services?
- What were the Authority's assets and liabilities at the year-end?

Wherever possible the contents have been written in plain English and technical terms have been used sparingly. Where the use of technical terms has been unavoidable, a simple explanation has been included in the Glossary (see pages 161 to 168).

The Authority is required by law to follow proper accounting practices and this Statement of Accounts attempts to present fairly the financial position and transactions of the Authority.

The Statement was certified by the Executive Director of Corporate Resources and Customer Services on 31 July 2021.

In accordance with recommended practice, the Authority's Accounts present:

#### (a) Comprehensive Income and Expenditure Statement (page 27)

This statement shows the accounting cost in the year of providing services in accordance with generally accepted accounting practices, rather than the amount to be funded from taxation. Authorities raise taxation to cover expenditure in accordance with statutory requirements; this may be different from the accounting cost. The taxation position is shown in both the Expenditure and Funding Analysis and the Movement in Reserves Statement.

(b) Movement in Reserves Statement (page 29)

This statement shows the movement from the start of the year to the end on the different reserves held by the authority, analysed into 'usable reserves' (i.e. those that can be applied to fund expenditure or reduce local taxation) and other 'unusable reserves'. The Statement shows how the movements in year of the authority's reserves are broken down between gains and losses incurred in accordance with generally accepted accounting practices and the statutory adjustments required to return to the amounts chargeable to council tax (or rents) for the year. The Net Increase/Decrease line shows the statutory General Fund Balance movements in the year following those adjustments.

#### (c) Balance Sheet (pages 31 - 32)

The Balance Sheet shows the value as at 31 March 2021 of the assets and liabilities recognised by the Authority. The net assets of the Authority (assets less liabilities) are matched by the reserves held by the Authority. Reserves are reported in two categories. The first category of reserves are usable reserves, i.e. those reserves that the authority may use to provide services, subject to the need to maintain a prudent level of reserves, and any statutory limitations on their use. The second category of reserves are those that the Authority is not able to use to provide services.

#### (d) Cash Flow Statement (page 33)

The Cash Flow Statement shows the changes in cash and cash equivalents of the Authority during the reporting period. The statement shows how the Authority generates and uses cash and cash equivalents by classifying cash flows as operating, investing and financing activities.

#### (e) Notes to the Financial Statements - Expenditure and Funding Analysis (page 35 - 36)

This analysis shows how annual expenditure is used and funded from resources (government grants, rents, council tax and business rates) by local authorities in comparison with those resources consumed or earned by authorities in accordance with generally accepted accounting practices. It also shows how this expenditure is allocated for decision making purposes between the council's directorates/services/departments. Income and expenditure accounted for under generally accepted accounting practices is presented more fully in the Comprehensive Income and Expenditure Statement.

#### (f) Other Notes to the Financial Statements (pages 37 - 110)

The notes to the Movement in Reserves Statement, Comprehensive Income and Expenditure Statement, Balance Sheet and Cash Flow Statement. It also includes the accounting policies employed by Sefton to comply with the CIPFA Code of Practice of Local Authority Accounting subject to any exceptions detailed in the note.

#### (g) Collection Fund (pages 111 - 114)

This statement that reflects the statutory obligation for billing authorities to maintain a separate Collection Fund in accordance with section 89 of the Local Government Finance Act 1988 (as amended by the Local Government Finance Act 1992).

The Collection Fund shows the transactions of the Billing Authority in relation to the collection of Council Tax and Non-Domestic rates and provides details of how this income has been distributed to Sefton MBC (including Parish Precepts), the Merseyside Police and Crime Commissioner, the Merseyside Fire and Rescue Authority, and Central Government.

#### (h) Group Accounts (pages 115 – 128)

This section incorporates the accounts of both Sefton and its wholly owned subsidiaries, Sefton New Directions Limited and Sefton (ACS) Development Company Limited (Sandway Homes), to provide details of the Council's financial activities as a Group.

#### (i) Annual Governance Statement (pages 129 - 160)

The Annual Governance Statement is the formal statement that recognises, records and publishes an authority's governance arrangements as defined in the CIPFA / SOLACE Governance Framework. It is required to be published with the accounting statements but does not form part of the accounting statement and is therefore not covered by the Auditors' opinion.

(j) Independent Auditors' Report to the Members of Sefton Metropolitan Borough Council (pages 161 - 164)

- (k) Glossary (pages 165 172)
- (I) Abbreviations (pages 173 174)
- (m) Useful Addresses (page 175)

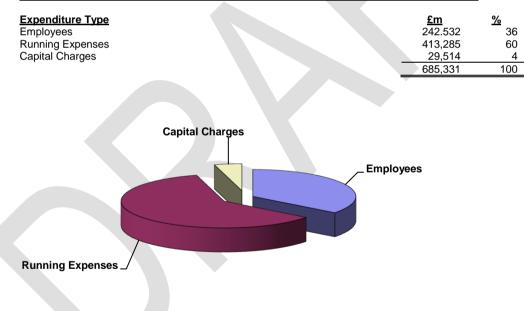
# Changes to Accounting Policy during the Year

This Statement of Accounts is prepared in accordance with the Code of Practice on Local Authority Accounting in the United Kingdom 2020/2021 (the Code).

There have been no material changes to the accounting policies in 2020/21, however, the narrative provided in note 53 to the statement of accounts in respect of the 'going concern policy' has been reviewed and revised in the light of the impact of the Coronavirus pandemic.

# Analysis of the Income and Expenditure Account

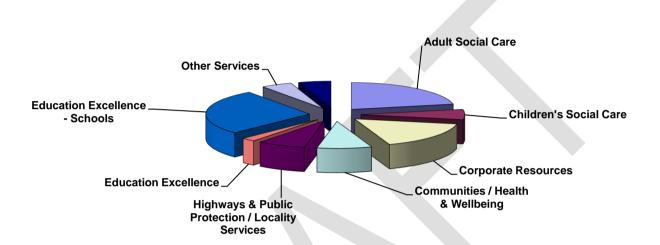
The tables and charts below summarise the Authority's **gross** revenue expenditure within the General Fund for 2020/2021 and highlights the main sources of General Fund Financing for 2020/2021.



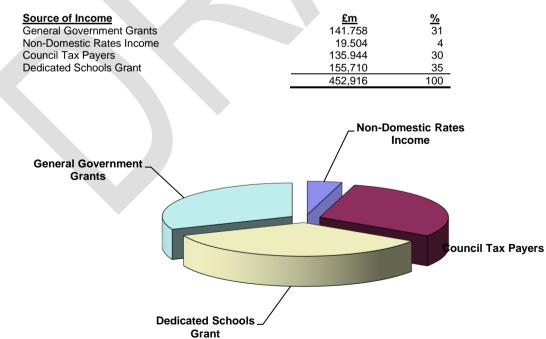
#### Gross Expenditure on Services (including Levies) (by Expenditure Type)

# Gross General Fund Expenditure on Services (including Levies)

Service	£m	<u>%</u>
Adult Social Care	149,663	22
Children's Social Care	42,322	6
Corporate Resources	113,589	17
Communities / Health & Wellbeing	58,299	9
Highways and Public Protection / Locality Services	51,513	7
Education Excellence - Non-School	14,716	2
- Schools	187,329	27
Other Services	33,105	5
Levies	34,795	5
	685.331	100



#### Main Sources of General Fund Financing for 2020/2021



The Gross expenditure is financed by the major grants shown above, other smaller revenue grants and contributions received by the Council (Note 17 on page 55) and fees and charges.

#### **Other Financial Commitments**

The Council's most significant other financial commitments are the long-term contracts it has entered into with Agilisys, Formby Pool Trust, Sefton New Directions Limited and Waterfront Leisure.

#### **Borrowing / Investments**

The Council's arrangements for long-term borrowing and investments correspond to the Council's Treasury Management Policy and Strategy documents. These were drawn up to comply with the Chartered Institute of Public Finance and Accountancy's Code of Practice for Treasury Management in Local Authorities.

Under Section 3(1) of the Local Government Act 2003, the Council must approve an overall borrowing limit before the beginning of each financial year. For 2020/2021 this limit was set at £249m; the Council stayed within this figure during the year.

As at 31 March 2021, the Council had outstanding borrowing of £186.790m (£163.760m as at 31 March 2020). This includes local authority bonds, stocks, mortgages and loans from the Public Works Loans Board (PWLB). As at 31 March 2021, accrued interest of £1.336m, was due to be repaid within 12 months.

During 2020/2021, £43.560m in new long term borrowing from the PWLB was required to fund capital expenditure. Principal of £20.800m was repaid during the year of which £9.760m related to Equal Instalments of Principal (EIP) loans and £1.040m related to Annuity loans.

Interest on long term borrowing from the PWLB totalled £6.932m during the year (£5.758m in 2019/2020).

In line with its Treasury Management Policy and Strategy the Council makes daily investment decisions. As at 31 March 2021, the Council had short-term investments of £65.260m (£37.360m as at 31 March 2020). The Council had no short-term deposits with banks and building societies (£0.000m as at 31 March 2020). The Council had long term investments with the Church and Charities Local Authority (CCLA) Property Fund (£5.375m).

#### **Pension Liability**

As at 31 March 2021 the Pensions Liability figure in the Balance Sheet includes a net deficit on the Local Government Pension Scheme Fund attributable to Sefton of £465.056m (£395.498m as at 31 March 2020). The deficit is reviewed periodically (normally every three years) by the Fund's actuary and steps are taken to address the deficit via increased contributions over the remaining working life of employees. However, it should be noted that the notional figure included in the Statement of Accounts is calculated using a different set of assumptions (in line with accounting practice) than those used to calculate the deficit repayments required.

The latest valuation was completed during 2019/2020 and has set the contribution rates for 2020/2021 to 2022/2023. There has been a significant improvement in the Council's funding position resulting in the Council's overall deficit being £4m. However, it should be noted that the value of the deficit is highly dependent on market conditions at the time of the valuation and can vary significantly between valuations.

As at 31 March 2021 there was a net deficit relating to unfunded Teachers' Pensions attributable to Sefton of £6.316m (£6.854m as at 31 March 2020). The Council has budgeted to make these payments until there is no longer a liability.

#### Provisions, Contingencies, Write-Offs and Material Charges or Credits

The 2020/2021 accounts include a provision for the cost of NNDR checks, challenges and appeals. The total value of the Provision as at 31 March 2021 is £23.886m (£18.891m as at 31 March 2020). Sefton's share of the Provision as at 31 March 2021 is £23.647m (£18.702 as at 31 March 2020).

The only material write-offs in 2020/2021 relate to revaluation losses on the Authority's assets. These total £6.0m (£8.2m in 2019/2020).

#### **General Balances and Reserves**

The Financial Overview on pages 12 to 15 show the General Balances of the Council split between Delegated Schools' and Non-Delegated Services. The Council's Non-Delegated Services' General Balances are £11.278m. This level of Balances is considered the least necessary given the impact of COVID-19 on the Council's financial position in 2021/2022 and future years.

The Council has £27.530m of capital resources available as at 31 March 2021 (£20.634m as at 31 March 2020). These are amounts already received that will be used to fund the Council's Capital Investment Plan in 2021/2022 and future years (see pages 15 to 17). This Plan will be vital in assisting the Borough's recovery from the pandemic.

The Council also has £91.698m of Earmarked Reserves as at 31 March 2021 (£35.888m as at 31 March 2020). These are described in Note 33. This includes previously received revenue grants and contributions that have yet to be applied and reserves that relate to schools. The significant increase in Earmarked Reserves is mainly due to S31 Business Rates grants received to compensate the Council for the loss of income due to the government introducing an expanded retail relief scheme (this grant will offset the resulting deficit in 2021/2022) as well as COVID19 funding received in 2020/2021 which will be utilised in 2021/2022. Earmarked Reserves are held by the Council to fund anticipated future expenditure of a non-recurring nature. If these resources were not available, then the expenditure would need to be funded from the Council's in-year Revenue Budget which would require additional savings to be made in order to make funding available. Given the financial challenges from COVID-19, the Council may need to utilise its Earmarked Reserves to temporarily fund costs / loss of income not covered by Government support. These reserves will need to be replenished in future years which will require savings to be achieved.

The Council also has negative £198.576m of Unusable Reserves as at 31 March 2021 (negative £101.572m as at 31 March 2020). These are accounts required under accounting regulations and are not available to support, or a call against, Council expenditure. Unusable Reserves are negative mainly due to the notional deficit on the Pension Reserve of £471m (£465m relating to the Local Government Pension Scheme). As explained in the Pension Liability section on page 21, this is a notional figure and is calculated using a different set of assumptions (in line with accounting practice) than those used to calculate the deficit repayments required. The latest valuation was completed during 2019/2020 and there has been a significant improvement in the Council's funding position resulting in the Council's overall deficit being £4m. However, it should be noted that the value of the deficit is highly dependent on market conditions at the time of the valuation and can vary significantly between valuations.

Due to the notional deficit on the Pension Reserve the Council's overall reserves are a negative £52.394m. This negative position does not give rise to the same risks to financial sustainability as it would for a company in the private sector due to the deficit on the Pension Fund being notional rather than impacting on the cash flows of the Council.

#### Material Events after the Reporting Date

There are no material events after the reporting date.

# Conclusion

During the 2020/2021 financial year, the Council has continued to experience significant additional spending pressures but has been able to contain such costs within the overall budget. The overall outturn position is an underspend which has been added to General Balances.

Decisions taken for the agreed 2021/2022 budget will increase General Fund balances from the 31 March 2021 position by £1.5m. However, the challenges presented by the impact of Covid-19 mean that the Council will be looking to the Government to provide additional financial support beyond the amounts already announced in order to stabilise local authority finances in the short and medium term whilst the economy recovers. Maintaining financial sustainability will be a key part of the Council's recovery plan in order to continue to provide support to its residents, service users, council tax payers and the business community. Tragically a significant number of people have died in Sefton of Covid-19 and our thoughts are with their families at this difficult time.

This year's accounts have been prepared to a revised timetable as a result of the impact of Covid-19. Once again, the Accounts have been closed within the statutory deadline despite significant additional work pressures and the disruption caused by the move to home working. My thanks go to all staff that have invested considerable efforts to achieve this.

However, at the time of publication of the draft Statement of Accounts the valuations undertaken by the Council's in-house valuers have yet to be completed. It has been agreed with the Council's external auditors that the draft Statement of Accounts will exclude the impact of those valuations that have been completed, including those by external valuers. Once all internal valuations have been finalised the Statement of Accounts will be updated with the impact of all valuations.

The Statement of Accounts is a complex document and is prepared within the guidelines set by the Chartered Institute of Public Finance and Accountancy. However, I would be interested to receive any suggestions as to how the Accounts, or the Executive Summary, could be improved. Please contact me at the address on page 171 of this document.

Stephan Van Arendsen

**Executive Director of Corporate Resources and Customer Services** 

Sefton MBC Statement of Accounts 2020/2021

# 2 STATEMENT OF RESPONSIBILITIES FOR THE STATEMENT OF ACCOUNTS

#### The Authority's Responsibilities

The Authority is required to:

- Make arrangements for the proper administration of its financial affairs and to secure that one of its officers has the responsibility for the administration of those affairs. In Sefton that officer is the Executive Director of Corporate Resources and Customer Services.
- Manage its affairs to secure economic, efficient and effective use of resources and safeguard its assets.
- Approve the Statement of Accounts.

#### The Executive Director of Corporate Resources and Customer Services Responsibilities

The Executive Director of Corporate Resources and Customer Services is responsible for the preparation of the Authority's Statement of Accounts in accordance with proper practices as set out in the CIPFA/LASAAC Code of Practice on Local Authority Accounting in the United Kingdom (the Code).

In preparing this Statement of Accounts, the Executive Director of Corporate Resources and Customer Services has:

- selected suitable accounting policies and then applied them consistently;
- made judgements and estimates that were reasonable and prudent;
- complied with the local authority Code.

The Executive Director of Corporate Resources and Customer Services has also:

- kept proper accounting records which were up to date;
- taken reasonable steps for the prevention and detection of fraud and other irregularities.

#### Executive Director of Corporate Resources and Customer Services Statement

I certify that this Statement of Accounts gives a true and fair view of the financial position of Sefton Metropolitan Borough Council at 31 March 2021, and its income and expenditure for the financial year ended 31 March 2021.

Stephan Van Arendsen Executive Director of Corporate Resources and Customer Services Date: 31 July 2021

# 3 COMPREHENSIVE INCOME AND EXPENDITURE STATEMENT

This statement shows the accounting cost in the year of providing services in accordance with generally accepted accounting practices, rather than the amount to be funded from taxation. Authorities raise taxation to cover expenditure in accordance with statutory requirements; this may be different from the accounting cost. The taxation position is shown in both the Expenditure and Funding Analysis and the Movement in Reserves Statement.

2019/2020			Note		2020/2021	
Gross	Gross	Net		Gross	Gross	Net
Expenditure	Income	Expenditure		Expenditure	Income	Expenditure
£000s	£000s	<u>/ Income (-)</u> £000s	Continuing Operations			/ Income (-)
1,256	-187	1,069		1 225	-89	1,146
3,532	-187 -330	3,202	Strategic Management Strategic Support	1,235	-89	1,140
134,767	-41,202	93,565	Adult Social Care	149,663	-46,985	102,678
			Children's Social Care			
38,660	-1,859 -12,374	36,801 22,456		42,322 40,161	-243 -7,647	42,079 32,514
34,830	-12,374 -83,334		Communities			
112,856		29,522	Corporate Resources	113,589	-78,354	35,235
14,799	-8,370	6,429	Economic Growth and Housing	15,731	-8,259	7,472
19,112	-2,132	16,980	Education Excellence	14,716	-1,810	12,906
186,677	-179,335	7,342	Education Excellence - Schools	187,329	-187,489	-160
15,837	-20,983	-5,146	Health and Wellbeing	18,138	-23,383	-5,245
29,073	-16,863	12,210	Highways and Public Protection	24,492	-7,360	17,132
28,949	-11,396	17,553	Locality Services	27,021	-9,468	17,553
16,285	-4,301	11,984	Corporate Unallocated Costs	16,139	-6,184	9,955
636,633	-382,666	253,967	Net Cost of Services	650,536	-377,271	273,265
1,072 34,183 3,907 -1,163 37,999		34,183 3,907	Other Operating Income and Expenditure Precepts paid to Parish Councils Levies Loss / Gain (-) on the disposal of non-current assets 8 Other Operating Income			1,179 34,795 -261 -950 34,763
6,635 10,958 -484 -2,204 -440 150 201 14,816 -131,229 -66,376 -48,976 -15,314			<ul> <li>Financing and Investment Income &amp;</li> <li>Interest payable and similar charges</li> <li>Net Interest on the Net Pension Defi Interest Receivable</li> <li>Income and Expenditure on Investm</li> <li>Changes in the Fair Value of Investment F Changes in the Fair Value of Financ</li> <li>Taxation and Non-specific Grant Income from Council Tax Non-Domestic Rates Income</li> <li>Non-Ringfenced Government Grants</li> <li>Capital Grants and Contributions</li> </ul>	ned Benefit I ent Propertie nent Properti Properties ial Instrumen ome	₋iability es es	8,066 8,527 -431 -2,196 631 0 38 14,635 -135,944 -19,504 -141,758 -20,725
-261,895 44,887 486 -98,276 -97,790 -52,903			<ul> <li>5 Surplus (-) / Deficit on Provision of</li> <li>37 Surplus (-) / Deficit on Revaluation of</li> <li>39 Re-measurement of the Net Defined</li> <li>Other Comprehensive Income and</li> </ul>	f non-curren Benefit Liab I Expenditu	ility re	-317,931 -317,931 -1,418 48,072 46,654 51,386

Sefton MBC Statement of Accounts 2020/21

# 4 MOVEMENT IN RESERVES STATEMENT

This statement shows the movement from the start of the year to the end on the different reserves held by the authority, analysed into 'usable reserves' (i.e. those that can be applied to fund expenditure or reduce local taxation) and other 'unusable reserves'. The Statement shows how the movements in year of the authority's reserves are broken down between gains and losses incurred in accordance with generally accepted accounting practices and the statutory adjustments required to return to the amounts chargeable to council tax (or rents) for the year. The Net Increase/Decrease line shows the statutory General Fund Balance movements in the year following those adjustments.

Movements in Reserves in 2020/2021	General Fund Balance £000	Earmarked Reserves Account £000	Capital Receipts Reserve £000	Capital Grants Unapplied £000	Total Usable Reserves £000	Unusable Reserves (Notes 37 to 41) £000	Total Authority Reserves £000
Balance at 1 April 2020	-17,807	-35,888	-2,877	-17,757	-74,329	101,572	27,243
Movements in Year							
Total Comprehensive Income and Expenditure	4,732	0	0	0	4,732	46,654	51,386
Adjustments between accounting basis and funding basis under regulations (Note 7)	-69,689	0	-1,911	-4,985	-76,585	76,585	0
Net Increase before Transfers to Earmarked Reserves	-64,957	0	-1,911	-4,985	-71,853	123,239	51,386
Transfers to / from Earmarked Reserves (Note 33)	55,810	-55,810	0	0	0	0	0
Decrease / Increase (-) in Year	-9,147	-55,810	-1,911	-4,985	-71,853	123,239	0
Balance at 31 March 2021	-26,954	-91,698	-4,788	-22,742	-146,182	224,811	78,629

	Cananal		Canital	Canital	Tatal	Laurahla	Tatal
Movements in Reserves	General	Earmarked	Capital	Capital	Total	Unusable	Total
in 2019/2020	Fund	Reserves	Receipts	Grants	Usable	Reserves	Authority
<u></u>	Balance	Account	Reserve	Unapplied	Reserves	(Notes 37	Reserves
						to 41)	
	£000	£000	£000	£000	£000	£000	£000
Balance at 1 April 2019	-21,135	-29,591	-2,134	-13,929	-66,789	146,935	80,146
Movements in Year							
Total Comprehensive Income and Expenditure	44,887	0	0	0	44,887	-97,790	-52,903
Adjustments between accounting basis and funding basis under regulations (Note 7)	-47,856	0	-743	-3,828	-52,427	52,427	0
Net Increase before Transfers to Earmarked Reserves	-2,969	0	-743	-3,828	-7,540	-45,363	-52,903
Transfers to / from Earmarked Reserves (Note 33)	6,297	-6,297	0	0	0	0	0
Decrease / Increase (-) in Year	3,328	-6,297	-743	-3,828	-7,540	-45,363	-52,903
Balance at 31 March 2020	-17,807	-35,888	-2,877	-17,757	-74,329	101,572	27,243

Sefton MBC Statement of Accounts 2020/21

# 5 BALANCE SHEET

The Balance Sheet shows the value as at the Balance Sheet date of the assets and liabilities recognised by the Authority. The net assets of the Authority (assets less liabilities) are matched by the reserves held by the Authority. Reserves are reported in two categories. The first category of reserves are usable reserves, i.e. those reserves that the authority may use to provide services, subject to the need to maintain a prudent level of reserves and any statutory limitations on their use (for example the Capital Receipts Reserve that may only be used to fund capital expenditure or repay debt). The second category of reserves is those that the Authority is not able to use to provide services. This category of reserves includes reserves that hold unrealised gains and losses (for example the Revaluation Reserve), where amounts would only become available to provide services if the assets are sold; and reserves that hold timing differences shown in the Movement in Reserves Statement line 'Adjustments between accounting basis and funding basis under regulations'.

<u>31 March</u>		<u>Note</u>	31 March
<u>2020</u>			<u>2021</u>
£000s			£000s
100.001		10	455.050
469,221	Property, Plant and Equipment	18	455,352
11,532	Heritage Assets	19	11,532
55,300	Investment Property	20	53,110
5,541	Long Term Investments	22	6,502
4,806	Long Term Debtors	23	5,207
546,400	Long-Term Assets		531,703
	Oh ant Tamma law saturanta	0.4	400
99	Short Term Investments	24	163
0	Assets Held for Sale	25	11,513
730	Inventories	00	710
49,131	Short Term Debtors	26	49,618
5,368	Prepayments	26 27	36,753
38,988	Cash and Cash Equivalents	27	66,410
94,316	Current Assets		165,167
-16,617	Short Term Borrowing	53	-21,567
-41,868	Short Term Creditors	28	-60,100
-25,995	Receipts in Advance	29	-18,618
-918	Deferred Liabilities	31	-942
-85,398	Current Liabilities		-101,227
-22,699	Provisions	30	-28,260
-149,153	Long Term Borrowing	53	-167,225
-8,357	Deferred Liabilities	31	-7,415
-402,352	Pensions Liability	49	-471,372
-582,561	Long Term Liabilities		-674,272
-27,243	Net Assets / Liabilities (-)		-78,629

Od Marah	Delence Check (Centinued)	Nata	Od Marah
31 March	Balance Sheet (Continued)	<u>Note</u>	<u>31 March</u>
2020			<u>2021</u>
£000s			£000s
	<u>Reserves</u>		
	Usable Reserves		
-10,823	General Fund - Delegated Schools	33	-15,676
-6,984	General Fund - Non Delegated Services	33	-11,278
-35,888	Earmarked Reserves	34	-91,698
-2,877	Capital Receipts Reserve	35	-4,788
-17,757	Capital Grants and Contributions Unapplied	36	-22,742
-74,329			-146,182
	Unusable Reserves		
-69,636	Revaluation Reserve	37	-68,324
-236,118	Capital Adjustment Account	38	-233,033
370	Financial Instruments Adjustment Account		310
-414	Pooled Investment Funds Adjustment Account		-376
402,352	Pensions Reserve	39	471,372
293	Collection Fund Adjustment Account	40	49,481
4,725	Accumulated Absences Account	41	5,381
101,572			224,811
,			,
27,243	Total Reserves		78,629

The Notes on pages 35 to 114 form part of the financial statements.

# 6 CASH FLOW STATEMENT

The Cash Flow Statement shows the changes in cash and cash equivalents of the Authority during the reporting year. The statement shows how the Authority generates and uses cash and cash equivalents by classifying cash flows as operating, investing and financing activities. The amount of net cash flows arising from operating activities is a key indicator of the extent to which the operations of the Authority are funded by way of taxation and grant income or from the recipients of services provided by the Authority. Investing activities represent the extent to which cash outflows have been made for resources which are intended to contribute to the Authority's future service delivery. Cash flows arising from financing activities are useful in predicting claims on future cash flows by providers of capital (i.e. borrowing) to the Authority.

2019/2020		Note	2020/2021
£000s			£000s
	Operating Activities		
44,887	Net deficit on the provision of services		4,732
-73,424	Adjustments to net surplus or deficit on the provision of services for non-cash movements	43	-32,554
13,271	Adjustments for items included in the net surplus or deficit on the provision of services that are investing and financing activities	43	21,504
-15,266	Net cash flows from Operating Activities		-6,318
	Investing Activities		
15,108	Purchase of property, plant and equipment, investment property and intangible assets		21,524
126	Purchase of short-term and long-term investments		999
-1,053	Proceeds from the sale of property, plant and equipment, investment property and intangible assets		-3,075
-12,580	Other receipts from investing activities		-19,310
1,601	Net cash flows from Investing Activities		138
	Financing Activities		
-20,000	Cash receipts of short- and long-term borrowing		-43,561
-19	Other receipts from financing activities		0
446	Cash payments for the reduction of the outstanding liabilities relating to finance leases and on-balance sheet PFI contracts		480
6,457	Repayments of short- and long-term borrowing		21,239
73	Other payments for financing activities		600
-13,043	Net cash flows from Financing Activities	43	-21,242
-26,708	Net decrease / (increase) in cash and cash equivalents		-27,422
-12,280	Cash and cash equivalents at the beginning of the reporting period		-38,988
-38,988	Cash and cash equivalents at the end of the reporting period	26	-66,410

# 7 <u>NOTES TO THE FINANCIAL STATEMENTS - EXPENDITURE AND FUNDING</u> <u>ANALYSIS</u>

The Expenditure and Funding Analysis shows how annual expenditure is used and funded from resources (government grants, rents, council tax and business rates) by local authorities in comparison with those resources consumed or earned by authorities in accordance with generally accepted accounting practices. It also shows how this expenditure is allocated for decision making purposes between the council's directorates/services/departments. Income and expenditure accounted for under generally accepted accounting practices is presented more fully in the Comprehensive Income and Expenditure Statement.

2020/2021	Net Expenditure Chargeable to General Fund	Adjustments between the Funding and	Net Expenditure in the Comprehensive
	Balances	Accounting	Income and
		Basis	Expenditure
		(Note 6)	Statement
Strategic Management	1,042	104	1,146
Strategic Support Unit	0	0	0
Adult Social Care	99,936	2,742	102,678
Children's Social Care	40,981	1,098	42,079
Communities	22,508	10,006	32,514
Corporate Resources	30,708	4,527	35,235
Economic Growth and Housing	5,747	1,725	7,472
Education Excellence	9,154	3,752	12,906
Education Excellence - Schools	-4,977	4,817	-160
Health and Wellbeing	16,405	-21,650	-5,245
Highways and Public Protection	9,380	7,752	17,132
Locality Services	13,491	4,062	17,553
Corporate Unallocated Costs	13,524	-3,569	9,955
Net Cost of Services	257,899	15,366	273,265
Other Operating Income and Expenditure	35,880	-1,117	34,763
Financing and Investment Income & Expenditure	9,461	5,174	14,635
Taxation and Non-specific Grant Income	-368,197	50,266	-317,931
Other Income and Expenditure	-322,856	54,323	-268,531
			·
Deficit/(Surplus) on Provision of Services	-64,957	69,689	4,732

Opening General Fund Balance	-53,695
Plus: Surplus in the Year	-64,957
Closing General Fund Balance	-135,602
Analysis of Closing General Fund Balance:	
General Fund - Delegated Schools	-15,676
General Fund - Non-Delegated Services	-11,278
Earmarked Reserves	-91,698
Closing General Fund Balance	-118,652

The following table shows the comparative information for 2019/2020:

0040/0000	Net Europe ditune		Net Europe diture
<u>2019/2020</u>	Net Expenditure	Adjustments	Net Expenditure
	Chargeable to	between the	in the
	General Fund	Funding and	Comprehensive
	Balances	Accounting	Income and
		Basis	Expenditure
		(Note 6)	Statement
Strategic Management	1,015	54	1,069
Strategic Support Unit	3,040	162	3,202
Adult Social Care	92,302	1,263	93,565
Children's Social Care	36,141	660	36,801
Communities	19,480	2,976	22,456
Corporate Resources	25,047	4,475	29,522
Economic Growth and Housing	4,886	1,543	6,429
Education Excellence	9,815	7,165	16,980
Education Excellence - Schools	4,819	2,523	7,342
Health and Wellbeing	15,625	-20,771	-5,146
Highways and Public Protection	5,879	6,331	12,210
Locality Services	13,823	3,730	17,553
Corporate Unallocated Costs	-7,842	19,826	11,984
Net Cost of Services	224,030	29,937	253,967
Other Operating Income and Expenditure	35,229	2,770	37,999
Financing and Investment Income & Expenditure	8,142	6,674	14,816
Taxation and Non-specific Grant Income	-270,370	8,475	-261,895
Other Income and Expenditure	-226,999	17,919	-209,080
	220,000	,010	200,000
Deficit/(Surplus) on Provision of Services	-2,969	47,856	44,887

Opening General Fund Balance	-50,726
Plus: Surplus in the Year	-2,969
Closing General Fund Balance	-53,695
Analysis of Closing General Fund Balance:	
General Fund - Delegated Schools	-10,823
General Fund - Non-Delegated Services	-6,984
Earmarked Reserves	-35,888
Closing General Fund Balance	-53,695

# 8 OTHER NOTES TO THE FINANCIAL STATEMENTS

## 1 PRIOR PERIOD COMPARATORS - TRANSFERS OF FUNCTIONS BETWEEN SERVICES

At the beginning of 2020/2021 the Council transferred the Strategic Support service into Corporate Resources. The amounts are not considered material enough to warrant a Prior Period Adjustment to ensure comparability between the two years.

### 2 ACCOUNTING STANDARDS ISSUED BUT HAVE NOT YET BEEN ADOPTED

At the balance sheet date, the following new standards and amendments to existing standards have been published but not yet adopted by the Code of Practice of Local Authority Accounting in the United Kingdom:

- Definition of a Business: Amendments to IFRS 3 Business Combinations
- Interest Rate Benchmark Reform: Amendments to IFRS 9, IAS 39 and IFRS 7
- Interest Rate Benchmark Reform Phase 2: Amendments to IFRS 9, IAS 39, IFRS 7, IFRS 4 and IFRS 16.

These changes are not expected to have a material impact on the Council's single entity statements or group statements.

## 3 CRITICAL JUDGEMENTS IN APPLYING ACCOUNTING POLICIES

In applying the accounting policies set out in Note 54, the Authority has had to make certain judgements about complex transactions or those involving uncertainty about future events. The critical judgements made in the Statement of Accounts are:

- There is a high degree of uncertainty about future levels of funding for local government (see Narrative Report). However, the Authority has determined that this uncertainty is not yet sufficient to provide an indication that the assets of the Authority might be impaired as a result of a need to close facilities and reduce levels of service provision.
- The Council has a material interest in Sefton New Directions Limited, an entity which conducts some of the Council's adult and social care activities. It has been deemed that Sefton New Directions Limited is a subsidiary of the Council and group accounts are required to be prepared.
- The Council has a material interest in Sandway Homes Limited, an entity which engages in housebuilding activity. It has been deemed that Sandway Homes Limited is a subsidiary of the Council and group accounts are required to be prepared.
- The Council has joint working arrangements with NHS CCGs in Sefton for the provision of intensive care packages for service users with a learning disability and the provision of an Integrated Community Equipment Service. In total £4.440m has been expended on both services in 2020/21. The Council does not consolidate both elements in to its financial statements but only accounts for its own expenditure (see Note 10).
- The Council has given a number of warranties for up to 17 years (One Vision Housing Limited) and 35 years (Prudential Trustee Company Limited) in respect of statements, title, encumbrances, planning matters, statutory obligations, adverse orders, tenancies, information and statistics supplied, sales off, disputes and litigation, rights of entry to maintain and repair, absence of adverse replies, electricity sub-stations and shop leases, leasehold property, way leaves, telecommunications and works undertaken. In addition, warranties for 20 years have been given to both parties in respect of claims for asbestos and a warranty not exceeding £100,500,000 for up to 20 years in respect of environmental pollution has been given to One Vision Housing Limited. There is currently no liability. However, the Council has set aside resources in an earmarked reserve in case it is required to pay out under these warranties.

- Investment properties have been estimated using the identifiable criteria under IFRS of being held for rental income or for capital appreciation. These properties have been assessed using these criteria, which is subject to interpretation.
- The Council has examined its leases and classified them as either operational or finance leases. In some cases, the lease transaction is not always conclusive, and the Council uses judgement in determining whether the lease is a finance lease arrangement that transfers substantially all the risks and rewards incidental to ownership. In reassessing the lease, the Council has estimated the implied interest rate within the lease to calculate interest and principal payments.
- The Council does not recognise Voluntary Aided, Academies or Free schools on its Balance Sheet. All other types of school are recognised on the Council's Balance Sheet.

### 4 <u>ASSUMPTIONS MADE ABOUT THE FUTURE AND OTHER MAJOR SOURCES OF ESTIMATION</u> <u>UNCERTAINTY</u>

The preparation of financial statements requires management to make judgements, estimates and assumptions that amounts reported for assets and liabilities as at the balance sheet date and the amounts reported for the revenues and during the year. However, the nature of estimation means that actual outcomes could differ from those estimates.

The key judgements and estimation uncertainty that have a significant risk of causing material adjustment to the carrying of assets and liabilities within the next financial year are as follows (note that the percentages quoted are for illustrative purposes only and are not an indication of the potential impact):

Item	Uncertainties	Effect if Actual Results Differ from Assumptions
Property, Plant and Equipment	Asset valuations are based on market prices and are periodically reviewed to ensure that the Council does not materially misstate its non-current assets.	A reduction in the estimated valuations would result in reductions to the Revaluation Reserve and / or a loss recorded as appropriate in the Comprehensive Income and Expenditure Statement.
	Assets are depreciated over useful lives that are dependent on assumptions about the level of repairs and maintenance that will be incurred in relation to individual assets. The current economic climate makes it uncertain that the Authority will be able to sustain its current spending on repairs and maintenance, bringing into doubt the useful lives assigned to assets. The total value of PP&E as at 31 March 2021 is £455.352m.	A 10% reduction in Net Book Value would equate to £45.5m. If the useful life of assets is reduced, depreciation increases and the carrying amount of the assets falls. It is estimated that the annual depreciation charge for assets would increase by £1.042m for every year that useful lives had to be reduced.
Investment Properties	The Council's valuers use valuation techniques to determine the fair value of investment property. The total value of Investment Properties as at	Estimated fair values may differ from the actual prices that could be achieved in an arm's length transaction at the reporting date.
	31 March 2021 is £53.110m.	A 10% reduction in Net Book Value would equate to £5.3m.

Provision for NNDR Checks, Challenges & Appeals	A provision has been made in respect of checks, challenges and appeals against the rateable value of business properties. The provision represents the best estimate of the amount that would be repaid to businesses in respect of business rates charged up to 31 March 2021. The total provision recorded on the Collection Fund is £23.886m (Sefton's share is £23.647m). This estimate has been calculated using the Valuation Office Agency (VOA) list of appeals outstanding on the 2010 Rating List and a forecast of potential risk of checks, challenges, and appeals over the life of the 2017 Rating List. The actual number and value of successful appeals may be materially different from the experience of previous rating lists and settled appeals.	An increase of 1% in the reduction in Rateable Value on appeals outstanding against the 2010 Rating List would require an increase of £0.564m in the total provision (Sefton's share would be £0.558m). An increase of 1% in the reduction in Rateable Value on check, challenge, or appeal against the 2017 Rating List at 31 March 2021 would require an increase of £2.418m in the total provision (Sefton's share would be £2.394m).
Pensions Liability	Estimation of the net liability to pay pensions depends on a number of complex judgements relating to the discount rate used, the rate at which salaries are projected to increase, changes in retirement ages, mortality rates and expected returns on pension fund assets. A firm of consulting actuaries is engaged to provide the Authority with expert advice about the assumptions to be applied. As at 31 March 2021 the value of assets was £1,520.171m and liabilities was	The effects on the net pension liability of changes in individual assumptions can be measured. The impact of changes in individual assumptions are shown in Note 58, as required by the Code of Practice.
Arrears	£1,048.799m. The net liability is therefore £471.372m. At 31 March 2021, Sefton had a net balance of sundry debtor accounts issued by the Authority but not yet paid of £22.193m. A review of significant balances suggested that an impairment of doubtful debts of approximately 13% (£2.955m) was appropriate for these accounts.	If collection rates were to deteriorate, an increase of 10% in the amount of the impairment of doubtful debts would require an additional £6.297m to be set aside as an allowance.
	At 31 March 2021, Sefton had a balance of Council Tax arrears (including Court Costs) of £27.421m. A review of significant balances suggested that an impairment of doubtful debts of approximately 74% (£20.390m) was appropriate for these accounts. At 31 March 2021, Sefton had a balance of NNDR arrears (including Court Costs) of £7.687m (Sefton's share only). A review of	
	significant balances suggested that an impairment of doubtful debts of approximately 91% (£6.978m) was appropriate for these accounts. At 31 March 2021, Sefton had a balance of Housing Benefit arrears of £5.631m. A review of significant balances suggested that an impairment of doubtful debts of approximately 46% (£2.576m) was appropriate for these accounts. However, in the current economic climate it is possible that such allowances would not be sufficient.	

# 5 EXPENDITURE AND INCOME ANALYSED BY NATURE

2019/2020 £000s		2020/2021 £000s
247,201 352,165 37,093 6,638 35,256 4,057	Expenditure Employee benefit expenses Other service expenses Depreciation, amortisation and impairment Interest Payments Precepts and Levies Loss on the disposal of assets	242,532 378,650 30,145 8,068 35,974 -261
10,958 693,368	Net Interest on the Net Pension Defined Benefit Liability Total Expenditure	8,527 703,635
-69,320 -516 -197,604 -381,041	Income Fees, charges and other service income Interest and Investment Income	-53,460 -450 -155,448 -489,545
-648,481	Total Income	-698,903
44,887	Deficit on the Provision of Services	4,732

## 6 NOTE TO THE EXPENDITURE AND FUNDING ANALYSIS

Adjustments from General Fund to Arrive at the Comprehensive Income and Expenditure Statement amounts.	Adjustments for Capital Purposes	Net change for the Pensions Adjustment	Other Differences	Total Adjustments
	£000	£000	£000	£000
Strategic Management Strategic Support Unit Adult Social Care Children's Social Care Communities Corporate Resources Economic Growth and Housing Education Excellence Education Excellence Education Excellence - Schools Health and Wellbeing Highways and Public Protection Locality Services Corporate Unallocated Costs	0 0 1,452 102 8,825 2,281 1,242 3,476 -127 0 7,250 2,583 2	104 0 1,293 999 1,509 2,251 721 277 4,270 154 598 2,312 -2,067	0 0 -3 -328 -5 -238 -1 674 -21,804 -96 -833 -1,504	104 0 2,742 1,098 10,006 4,527 1,725 3,752 4,817 -21,650 7,752 4,062 -3,569
Net Cost of Services	27,086	12,421	-24,141	15,366
Other Income and Expenditure	-28,129	8,527	73,925	54,323
Surplus (-) or Deficit	-1,043	20,948	49,784	69,689

Adjustments between Funding and Accounting Basis in 2020/2021

Adjustments from General Fund to Arrive at the Comprehensive Income and Expenditure Statement amounts.	Adjustments for Capital Purposes	Net change for the Pensions Adjustment	Other Differences	Total Adjustments
	£000	£000	£000	£000
Strategic Management Strategic Support Unit Adult Social Care Children's Social Care Corporate Resources Economic Growth and Housing Education Excellence Education Excellence - Schools Health and Wellbeing Highways and Public Protection Locality Services Corporate Unallocated Costs	0 0 582 105 2,415 3,384 1,388 7,011 -343 0 6,017 3,124 5,915	53 160 674 549 876 1,080 388 153 2,421 39 338 1,311 15,406	1 2 7 6 -315 11 -233 1 445 -20,810 -24 -705 -1,495	54 162 1,263 660 2,976 4,475 1,543 7,165 2,523 -20,771 6,331 3,730 19,826
Net Cost of Services	29,598	23,448	-23,109	29,937
Other Income and Expenditure	-19,578	10,958	26,539	17,919
Surplus (-) or Deficit	10,020	34,406	3,430	47,856

Adjustments between Funding and Accounting Basis in 2019/2020

#### Adjustments for Capital Purposes

Adjustments for capital purposes – this column adds in depreciation and impairment and revaluation gains and losses in the services line, and for:

- **Other operating expenditure** adjusts for capital disposals with a transfer of income on disposal of assets and the amounts written off for those assets.
- **Financing** and investment income and expenditure the statutory charges for capital financing i.e. Minimum Revenue Provision and other revenue contributions are deducted from other income and expenditure as these are not chargeable under generally accepted accounting practices.
- Taxation and non-specific grant income and expenditure capital grants are adjusted for income not chargeable under generally accepted accounting practices. Revenue grants are adjusted from those receivable in the year to those receivable without conditions or for which conditions were satisfied throughout the year. The Taxation and Non-Specific Grant Income and Expenditure line is credited with capital grants receivable in the year without conditions or for which which conditions were satisfied in the year.

#### Change for the Pensions Adjustments

Net change for the removal of pension contributions and the addition of IAS 19 Employee Benefits pension related expenditure and income:

- For **services** this represents the removal of the employer pension contributions made by the authority as allowed by statute and the replacement with current service costs and past service costs.
- For **Financing and investment income and expenditure** -- the net interest on the defined benefit liability is charged to the CIES.

### Other Differences

Other differences between amounts debited/credited to the Comprehensive Income and Expenditure Statement and amounts payable/receivable to be recognised under statute:

- For **Financing and investment income and expenditure** the other differences column recognises adjustments to the General Fund for the timing differences for premiums and discounts.
- The charge under **Taxation and non-specific grant income and expenditure** represents the difference between what is chargeable under statutory regulations for council tax and NDR that was projected to be received at the start of the year and the income recognised under generally accepted accounting practices in the Code. This is a timing difference as any difference will be brought forward in future Surpluses or Deficits on the Collection Fund.

In addition, this includes differences between how expenditure and income is reported to management and how it needs to be shown in the Income and Expenditure Account, e.g. Public Health Grant and Prudential Borrowing costs charged to Services.

#### Segmental Analysis of Revenues from External Customers

2019/2020 £000s		<u>2020/2021</u> £000s
-156 -106 -20,751 -562 -8,106 -5,472 -3,761 -1,173 -4,598 -1 -8,671 -10,711 -4,089	Strategic Support Unit Adult Social Care Children's Social Care Communities Corporate Resources Economic Growth and Housing Education Excellence	-89 0 -20,020 -119 -2,214 -4,539 -3,333 -854 -2,244 0 -6,803 -9,035 -3,260
-68,157	Net Cost of Services	-52,510
-1,163	Other Income and Expenditure	-950
-69,320	Surplus on the Provision of Services	-53,460

## 7 ADJUSTMENTS BETWEEN ACCOUNTING BASIS AND FUNDING BASIS UNDER REGULATIONS

This note details the adjustments that are made to the total comprehensive income and expenditure recognised by the Authority in the year in accordance with proper accounting practice to the resources that are specified by statutory provisions as being available to the Authority to meet future capital and revenue expenditure.

Descriptions of the reserves that the adjustments are made against can be found in the relevant notes for each reserve.

Adjustments in 2020/2021	General	Capital	Capital	Unusable
	Fund Balance	Receipts Reserve	Grants Unapplied	Reserves
	£000	£000	£000	£000
Adjustments primarily involving the Capital Adjustment Account:				
Reversal of items debited or credited to the Comprehensive Income and Expenditure Statement:				
Charges for depreciation of non-current assets	-19,396			19,396
Revaluation losses on non-current assets	-6,030			6,030
Movements in the market value of Investment Properties	-631			631
Amortisation of intangible assets	0			0
Capital grants and contributions applied	14,540			-14,540
Revenue expenditure funded from capital under statute - Gross	-4,050			4,050
Revenue expenditure funded from capital under statute – Related Capital Grants and Contributions	3,120			-3,120
Amounts of non-current assets written off on disposal or sale as part of the gain/loss on disposal to the Comprehensive Income and Expenditure Statement	-2,060			2,060
Amortisation of Deferred Income re. Crosby PFI Scheme	107			-107
Insertion of items not debited or credited to the Comprehensive Income and Expenditure Statement:				
Statutory provision for the financing of capital investment	6,159			-6,159
Capital expenditure charged against the General Fund	62			-62
Adjustments primarily involving the Capital Grants Unapplied Account:				
Capital grants and contributions unapplied credited to the Comprehensive Income and Expenditure Statement	6,243		-6,243	
Reversal of capital grants and contributions unapplied previously credited to the Comprehensive Income and Expenditure Statement	-57		57	
Application of grants to capital financing transferred to the Capital Adjustment Account	0		1,201	-1,201
Adjustments primarily involving the Capital Receipts Reserve:				
Transfer of cash sale proceeds credited as part of the gain/loss on disposal to the Comprehensive Income and Expenditure Statement	2,322	-2,322		
Transfers to Usable Capital Receipts not relating to the disposal of assets	753	-753		
Use of the Capital Receipts Reserve to finance new capital expenditure		1,164		-1,164
Adjustments primarily involving the Deferred Capital Receipts Reserve:				
Reduction of Capital Receipts Deferred re. Leased Out Buildings	0			0

Adjustments in 2019/2020 Continued	General Fund Balance £000	Capital Receipts Reserve £000	Capital Grants Unapplied £000	Unusable Reserves £000
Adjustment primarily involving the Financial Instruments Adjustment Account:				
Amount by which finance costs charged to the Comprehensive Income and Expenditure Statement are different from finance costs chargeable in the year in accordance with statutory requirements	59			-59
Adjustment primarily involving the Pooled Investment Funds Adjustment Account:				
Amount by which Financial Instruments held under Fair Value through Profit & Loss are subject to MHCLG statutory over-ride.	-38			38
Adjustments primarily involving the Pensions Reserve:				
Reversal of items relating to retirement benefits debited or credited to the Comprehensive Income and Expenditure Statement	-42,562			42,562
Employer's pensions contributions and direct payments to pensioners payable in the year	21,614			-21,614
Adjustments primarily involving the Collection Fund Adjustment Account:				
Amount by which council tax income credited to the Comprehensive Income and Expenditure Statement is different from council tax income and non-domestic rates income calculated for the year in accordance with statutory requirements	-49,188			49,188
Adjustment primarily involving the Accumulated Absences Account:				
Amount by which officer remuneration charged to the Comprehensive Income and Expenditure Statement on an accruals basis is different from remuneration chargeable in the year in accordance with statutory requirements	-656			656
Total Adjustments	-69,689	-1,911	-4,985	76,585

The table below provides comparative figures for 2019/2020:

Adjustments in 2019/2020	General Fund	Capital Receipts	Capital Grants	Unusable Reserves
	Balance £000	Reserve £000	Unapplied £000	£000
Adjustments primarily involving the Capital Adjustment Account:				
Reversal of items debited or credited to the Comprehensive Income and Expenditure Statement:				
Charges for depreciation of non-current assets	-19,802			19,802
Revaluation losses on non-current assets	-8,195			8,195
Movements in the market value of Investment Properties	440			-440
Amortisation of intangible assets	-85			85
Capital grants and contributions applied	10,371			-10,371
Revenue expenditure funded from capital under statute - Gross	-9,251			9,251
Revenue expenditure funded from capital under statute – Related Capital Grants and Contributions	8,753			-8,753
Amounts of non-current assets written off on disposal or sale as part of the gain/loss on disposal to the Comprehensive Income and Expenditure Statement	-4,152			4,152
Amortisation of Deferred Income re. Crosby PFI Scheme	108			-108

Adjustments in 2019/2020 Continued	General Fund Balance	Capital Receipts Reserve	Capital Grants Unapplied	Unusable Reserves
Insertion of items not debited or credited to the Comprehensive	£000	£000	£000	£000
Income and Expenditure Statement:				
Statutory provision for the financing of capital investment	5,971			-5,971
Capital expenditure charged against the General Fund	43			-43
Adjustments primarily involving the Capital Grants Unapplied Account:				
Capital grants and contributions unapplied credited to the Comprehensive Income and Expenditure Statement	5,105		-5,105	
Reversal of capital grants and contributions unapplied previously credited to the Comprehensive Income and Expenditure Statement	-162		162	
Application of grants to capital financing transferred to the Capital Adjustment Account			1,115	-1,115
Adjustments primarily involving the Capital Receipts Reserve:				
Transfer of cash sale proceeds credited as part of the gain/loss on disposal to the Comprehensive Income and Expenditure Statement	95	-95		
Transfers to Usable Capital Receipts not relating to the disposal of assets	958	-958		
Use of the Capital Receipts Reserve to finance new capital expenditure		310		-310
Adjustments primarily involving the Deferred Capital Receipts Reserve:				
Reduction of Capital Receipts Deferred re. Leased Out Buildings	-16			16
Adjustment primarily involving the Financial Instruments Adjustment Account:				
Amount by which finance costs charged to the Comprehensive Income and Expenditure Statement are different from finance costs chargeable in the year in accordance with statutory requirements	59			-59
Adjustment primarily involving the Pooled Investment Funds Adjustment Account:				
Amount by which Financial Instruments held under Fair Value through Profit & Loss are subject to MHCLG statutory over-ride.	-201			201
Adjustments primarily involving the Pensions Reserve:				
Reversal of items relating to retirement benefits debited or credited to the Comprehensive Income and Expenditure Statement	-53,531			53,531
Employer's pensions contributions and direct payments to pensioners payable in the year	19,125			-19,125
Adjustments primarily involving the Collection Fund Adjustment Account:				
Amount by which council tax income credited to the Comprehensive Income and Expenditure Statement is different from council tax income and non-domestic rates income calculated for the year in accordance with statutory requirements	-2,980			2,980
Adjustment primarily involving the Accumulated Absences Account:				
Amount by which officer remuneration charged to the Comprehensive Income and Expenditure Statement on an accruals basis is different from remuneration chargeable in the year in accordance with statutory requirements	-509			509
Total Adjustments	-47,856	-743	-3,828	52,427

## 8 OTHER OPERATING INCOME

An analysis of amounts of Other Income not included in the Net Cost of Services but credited to the Comprehensive Income and Expenditure Statement is shown below:

2019/2020 £000s	Other Income	2020/2021 £000s
-809	Capital Receipts re. Former Council Dwellings	-744
-149	Other Capital Receipts not relating to the Disposal of Council Assets	-9
-205	Sefton's share of a VAT Shelter Agreement with One Vision Housing	-197
-1,163		-950

## 9 INTEREST PAYABLE AND SIMILAR CHARGES

Charges to the Comprehensive Income and Expenditure Account during the year were as follows:

2019/2020 £000s		2020/2021 £000s
5,912	External Interest Charges	7,081
350	Finance Charge re. Leasing Agreements	334
373	Finance Charge re. PFI Schemes	651
-6,635	Total	8,066

## 10 POOLED BUDGETS

Under section 75 of the National Health Service Act 2006, local authority and NHS bodies are able to enter into joint working arrangements with the NHS. Pooled funds, with resources provided by local and health authorities, offer the opportunity for the provision of seamless health and social services. Partners remain accountable for their services that are part of the pooled budget. A key feature of the pool is that the use of resources will be dictated by the needs of clients, rather than respective contributions.

## Provision of intensive care packages for service users with a learning disability

Sefton Council has a joint working arrangement with CCG's in Sefton for the provision of intensive care packages for service users with a learning disability. Contributions of £1.349m from CCG's (£1.258m in 2019/2020) and £1.648m from Sefton Council (£1.670m in 2019/2020), £2.997m in total (£2.928m in 2019/2020), have been fully expended on purchasing of care packages to meet the health and social care needs of this client group. Sefton's contribution has been financed from within the Adult Social Care budget and is included in the Comprehensive Income and Expenditure Statement under this heading.

## Provision of an Integrated Community Equipment Service

Sefton has a joint working arrangement within South Sefton Clinical Commissioning Group (CCG) for the provision of an Integrated Community Equipment Service, providing an appropriate range of equipment to meet assessed needs and to support intermediate care, hospital discharge, rehabilitation and independent living in the community. Contributions of £0.722m from South Sefton CCG (£0.719m in 2019/2020) and £0.721m from Sefton Council (£0.734m in 2019/2020); £1.443m in total (£1.453m in 2019/20), have been fully expended on the provision of this service. Sefton's contribution has been financed from within the Adult Social Care budget and is included in the Comprehensive Income and Expenditure Statement under this heading.

## Better Care Fund

The Council operates a pooled fund in partnership with South Sefton Clinical Commissioning Group (CCG) and Southport and Formby CCG. The fund is hosted by the Council.

The Better Care Fund creates a local single pooled budget to incentivise the integration of health and social care and encourage the NHS and Local Government to work more closely together around people, placing their well-being as the focus of health and care services. The five themes underpinning the agreement are:

- Integrated Community Care building on the existing Virtual Ward and Care Closer to Home initiatives to have a comprehensive, fully integrated model of care built around the communities in localities.
- Long Term Adult Social Care –supporting packages of care and personal budgets and providing additional capacity in social work
- Intermediate Care and Reablement seeking to reduce hospital admissions and re-admissions, reduce the need for ongoing care and support by assisting with regaining of independence and to reduce the number of long term residential and nursing care placements
- Early Years.
- Early Intervention and Prevention.

Additional funding from the Improved Better Care Fund (iBCF) has been agreed for 3 years 2017/2018 to 2019/2020, but this has now become permanent funding. The 2020/2021 allocation of £15.263m (£13.739m in 2019/2020) has been used to Protect Social Care Fees; fund a pilot Transformation Programme which will now become a permanent service and Supporting New Admissions in Community Care budget.

Financial performance in the year was as follows:

2019/2020		2020/2021
£'000		£'000
	Contributions	
-14,709	South Sefton CCG	-15,247
-9,722	Southport & Formby CCG	-10,205
-24,272	Sefton Council	-20,087
-48,703	Total Contributions	-45,539
42,371	Total Expenditure	43,045
-6,332	Variance	-2,494

The variance of £2.494m relates to capital expenditure in the pooled fund arrangement. The 2020/21 Disabled Facilities grant allocation of £4.251m together with an additional allocation of £0.572m was utilised to fund expenditure of £2.330m in 2020/2021. As a three-year programme of spend covering 2019/20 to 2021/22 has been approved the balance from 2020/21 and prior years will be carried forward to be used in the remaining year of this programme.

## 11 EXTERNAL AUDIT COSTS

The following fees relating to external audit and inspection were charged to the Comprehensive Income and Expenditure Account.

2019/2020		<u>2020/2021</u>
£000		£000
98	Fees for external audit services carried out by the appointed auditors	98
18	Fees payable for the certification of grant returns	16
6	Fees payable in respect of any other services	0
122	Total	114

## 12 MEMBERS' ALLOWANCES

The Council has a Cabinet style management structure with a scheme for Members' Allowances. The Council is made up of 66 Members. There were 66 Members who were paid allowances in 2020/21 (73 members in 2019/20 as some were only for part of the year) as shown below:

2019/2020 £000s		2020/2021 £000s
615 226 0	Basic Allowances Special Responsibility Allowances Expenses	622 232 0
841	Total	854

No Members were paid a salary in either year.

## 13 EXIT PACKAGES / TERMINATION BENEFITS

The number of exit packages with total cost per band and the total cost of the compulsory and other redundancies are set out in the tables below:

#### Exit Packages in 2020/2021

Exit Package Cost Band	<u>Number of</u> <u>Compulsory</u> <u>Redundancies</u>	<u>Number of</u> <u>Other</u> <u>Departures</u> <u>Agreed</u>	<u>Total Number</u> <u>of Exit</u> <u>Packages by</u> <u>Cost Band</u>	<u>Total Cost of</u> Exit Packages in each Band
£0 - £20,000 £20,001 - £40,000 £40,001 - £60,000 £60,001 - £80,000 £80,001 - £100,000	27 1 1 1 0	30 6 2 0 0	57 7 3 1 0	£0.261m £0.179m £0.135m £0.062m £0.000m
Total	30	38	68	£0.637m

## Exit Packages in 2019/2020

Exit Package Cost Band	<u>Number of</u> <u>Compulsory</u> <u>Redundancies</u>	<u>Number of</u> <u>Other</u> <u>Departures</u> <u>Agreed</u>	<u>Total Number</u> <u>of Exit</u> <u>Packages by</u> <u>Cost Band</u>	Total Cost of Exit Packages in each Band
£0 - £20,000 £20,001 - £40,000 £40,001 - £60,000 £60,001 - £80,000 £80,001 - £100,000	40 6 3 0 1	44 4 2 2 0	84 10 5 2 1	£0.633m £0.261m £0.238m £0.125m £0.085m
Total	50	52	102	£1.342m

### 14 EMPLOYEES' EMOLUMENTS IN EXCESS OF £50,000

The Accounts and Audit (England) Regulations require the Authority to disclose the number of employees (including teaching staff) whose remuneration in the year was £50,000 or more in bands of £5,000. The definition of remuneration excludes employer pension contributions but includes:

- (i) all taxable amounts paid to, or receivable by, employees, including sums due by way of expenses allowances;
- (ii) the estimated money value of all other benefits received by employees, otherwise than in cash; and,
- (iii) redundancy payments paid to employees who have left the employment of the Authority during the year.

Readers should note that the tables below include Senior Officers' remuneration, which is also disclosed separately in Note 18.

	Teaching Staff (including Voluntary Aided Schools)							
2019/	<u>/2020</u>	Remuneration Band	2020/2021					
Employed	Left during		Employed	Left during				
on 31/03/20	<u>the year</u>		<u>on 31/03/21</u>	the year				
55	7	£50,000 - £54,999	82	1				
27	1	£55,000 - £59,999	28	1				
28	0	£60,000 - £64,999	28	0				
34	1	£65,000 - £69,999	29	0				
14	1	£70,000 - £74,999	19	0				
10	0	£75,000 - £79,999	12	0				
3	0	£80,000 - £84,999	6	0				
0	0	£85,000 - £89,999	4	0				
0	1	£90,000 - £94,999	0	0				
0	0	£95,000 - £99,999	1	0				
1	0	£105,000 - £109,999	2	0				
1	0	£110,000 - £114,999	0	0				

		Non-Teaching Staff (including schools)			
2019/2020		Remuneration Band	<u>2020/2021</u>		
Employed Left during			Employed	Left during	
on 31/03/18	the year		on 31/03/19	the year	
23	1	£50,000 - £54,999	34	1	
18			-	1	
		£55,000 - £59,999	26	0	
3	0	£60,000 - £64,999	5	1	
9	0	£65,000 - £69,999	8	0	
5	0	£70,000 - £74,999	0	0	
1	1	£75,000 - £79,999	6	0	
6	0	£80,000 - £84,999	1	0	
1	1	£85,000 - £89,999	7	0	
2	0	£90,000 - £94,999	0	0	
1	0	£95,000 - £99,999	0	0	
0	0	£105,000 - £109,999	0	0	
3	0	£110,000 - £114,999	0	0	
1	0	£115,000 - £119,999	6	0	
0	0	£120,000 - £124,999	0	0	
1	0	£140,000 - £144,999	0	0	

## 15 SENIOR OFFICERS' REMUNERATION

The following tables provide details of the remuneration paid to senior officers as defined in the Accounts and Audit Regulations. The pension contribution shown in the tables is the employer's contribution to the local government pension scheme.

#### Senior Officers remuneration in 2020/2021:

Post holder Information	Notes	Salary (Including fees and allowances)	Expense Allowances	Compensation for loss of office	Total Remuneration excluding pension contributions	Pension Contributions	Total Remuneration including pension contributions
		£	£	£	£	£	£
Chief Executive		152,481	0	0	152,481	27,629	180,110
Executive Director - People		118,112	0	0	118,112	21,371	139,483
Executive Director - Place	(a)	26,683	0	0	26,683	4,779	31,462
Executive Director – Projects (Fixed Term)	(b)	98,709	0	0	98,709	17,421	116,130
Executive Director of Adult Social Care and Health		118,112	0	0	118,112	21,444	139,556
Executive Director of Children's Social Care and Education		118,112	0	0	118,112	21,391	139,503
Executive Director of Corporate Resources and Customer Services		118,112	0	0	118,112	21,317	139,429
Head of Strategic Support		86,253	0	0	86,253	15,644	101,897
Head of Adult Social Care	(c)	64,690	0	0	64,690	11,719	76,409
Head of Children's Social Care		86,253	0	0	86,253	15,509	101,762
Head of Communities		86,253	0	0	86,253	15,621	101,874
Head of Economic Growth and Housing		86,342	0	0	86,342	15,567	101,909
Head of Education Excellence	(d)	12,531	0	0	12,531	1,799	14,330
Head of Health and Wellbeing (Director of Public Health)		89,888	0	0	89,888	12,942	102,830
Head of Highways and Public Protection		86,253	0	0	86,253	15,607	101,860
Head of Locality Services	(e)	62,401	0	0	62,401	11,045	73,445
Head of Commercial Development		86,253	0	0	86,253	15,600	101,853

 a) The previous Executive Director – Place left on 21st April 2020. The previous Executive Director – Projects was appointed to the post on 1<sup>st</sup> February 2021.

 b) The Executive Director – Projects left their post on 31<sup>st</sup> January 2021 to become the new Executive Director – Place. The Executive Director – Projects was a fixed term post,

c) The Head of Adult Social Care post was appointed to on an interim basis on 1<sup>st</sup> July 2020. It had previously been vacant.

d) The previous Head of Education Excellence left their post on 18<sup>th</sup> May 2020. The post has remained vacant but has been covered on an interim basis by an external contractor for the remainder of the year.

e) The previous Head of Locality Services left their post on 17<sup>th</sup> December 2020. The post remained vacant for the remainder of the year.

Post holder Information	Notes	Salary (Including fees and allowances)	Expense Allowances	Compensation for loss of office	Total Remuneration excluding pension contributions	Pension Contributions	Total Remuneration including pension contributions
		£	£	£	£	£	£
Chief Executive	f	144,914	0	0	144,914	40,202	185,116
Executive Director - People		114,951	0	0	114,951	31,940	146,891
Executive Director - Place		114,951	0	0	114,951	31,989	146,940
Executive Director – Projects (Fixed Term)		114,951	0	0	114,951	31,820	146,771
Director of Social Care and Health	g	20,900	0	0	20,900	5,813	26,713
Executive Director of Adult Social Care and Health	h	80,308	0	0	80,308	22,425	102,733
Executive Director of Children's Social Care and Education	i	80,308	0	0	80,308	22,384	102,692
Head of Corporate Resources / Executive Director of Corporate Resources and Customer Services	j	99,466	0	0	99,466	27,593	127,059
Head of Strategic Support		83,844	0	0	83,844	23,360	107,204
Head of Adult Social Care	k	13,991	0	0	13,991	3,833	17,824
Head of Children's Social Care	I	45,703	0	0	45,703	12,609	58,312
Head of Communities		85,252	0	0	85,252	23,359	108,611
Head of Economic Growth and Housing		83,944	0	0	83,944	23,287	107,231
Head of Education Excellence		73,940	0	0	73,940	20,576	94,516
Head of Health and Wellbeing (Director of Public Health)		88,620	0	0	88,620	24,584	113,204
Head of Highways and Public Protection		83,944	0	0	83,944	23,325	107,269
Head of Locality Services		83,944	0	0	83,944	23,353	107,297
Head of Commercial Development		83,944	0	0	83,944	23,318	107,262

- f) The Chief Executive retired on 31<sup>st</sup> May 2019 with the post being filled on 1<sup>st</sup> June 2019.
- g) The Director of Social Care and Health was appointed as Chief Executive from 1<sup>st</sup> June 2019. The post was deleted and replaced by two new posts the Executive Director of Adult Social Care and Health and Executive Director of Children's Social Care and Education.
- h) The Executive Director of Adult Social Care and Health post was created on 1<sup>st</sup> June 2019 and the former Head of Adult Social Care was appointed to the post.
- i) The Executive Director of Children's Social Care and Education post was created on 1<sup>st</sup> June 2019 and the former Head of Children's Social Care was appointed to the post.
- The Head of Corporate Resources post was redesignated as Executive Director of Corporate Resources and Customer Services from 1<sup>st</sup> February 2020.
- k) The Head of Adult Social Care was appointed to the Executive Director of Adult Social Care and Health post on 1<sup>st</sup> June 2019. The Head of Adult Social Care post remained vacant until the end of the year.
- I) The Head of Children's Social Care was appointed to the Executive Director of Children's Social Care and Education post on 1<sup>st</sup> June 2019. The Head of Children's Social Care post remained vacant until 15<sup>th</sup> November 2019 when it was filled temporarily for the remainder of the year.

## 16 DEDICATED SCHOOLS' GRANT

The council's expenditure on schools is funded primarily by grant monies provided by the Education Funding Agency, the Dedicated Schools Grant (DSG). DSG is ring-fenced and can only be applied to meet expenditure properly included in the Schools Budget, as defined in the School Finance and Early Years (England) Regulations 2015. The Schools Budget includes elements for a range of educational services provided on an authority-wide basis and for the Individual Schools Budget, which is divided into a budget share for each maintained school.

	<u>Central</u> Expenditure (Note a)	Individual Schools Budget	<u>Total</u>
	£000s	£000s	£000s
Final DSG for 2020/2021			-215,509
Academy figure recouped for 2020/2021			59,064
Total DSG after Academy Recoupment			-156,445
Brought forward from 2019/2020			4,385
Carry forward to 2021/2022 agreed in advance			-4,385
Agreed initial budgeted distribution in 2020/2021	-53,039	-103,406	-156,445
In year adjustments	503	0	503
Final budgeted distribution in 2020/2021	-52,536	-103,406	-155,942
Actual central expenditure	54,766		54,766
Actual ISB deployed to schools		103,406	103,406
Local authority contributions in 2020/2021	0	0	0
Total Carry forward to 2020/2021 (Note a)	2,230	0	6,615

Details of the deployment of DSG receivable for 2020/2021 are as follows:

<u>Note (a)</u>: The net overspend £2.230m recorded under Central Expenditure includes an overspend on High Needs of £2.815m, an underspend on Early Years of -£0.608m (which included additional funding related to 2019/20 of -£0.227m re-headcount changes between January 2019 and January 2020) plus other small under/overspends with a net value of £0.023m.

## 17 GRANT INCOME

Grants and contributions credited to the Comprehensive Income and Expenditure Statement

The Authority credited the following grants, contributions and donations to the Comprehensive Income and Expenditure Statement:

2019/2020	Credited to Taxation and Non-specific Grant Income	2020/2021
£000s		£000s
	Non-Ringfenced Government Grants	
-19,628	Non-Domestic Rates Top-Up Grant	-21,249
-864	New Homes Bonus	-421
-11,331	Business Rates Relief - S31 Grant	-51,114
-2,107	Independent Living Fund - Transition Funding	-2,107
-2,605	Additional Social Care Funding	-9,315
-218	Business Rate Retention - Levy Account Surplus	0
-1,525	Adult Social Care Winter Pressures Grant	0
-9,975	COVID-19 Emergency Funding	-13,692
0	Other Specific COVID Funding	-43,408
-723	Other Non-Ringfenced Government Grants	-756
-48,976		-142,062

Notes to the	Financial	Statemonte
notes to the	Financial	Statements

2019/2020	Credited to Taxation and Non-specific Grant Income	2020/2021
£000s		£000s
	Capital Grants and Contributions	
-2,560	Liverpool City Region Combined Authority – Transport Grants	-4,156
-2,589	Better Care Fund	-3,869
0	Department of Transport Capital Grants	-3,117
-3,381	Local Transport Plan Grant	-2,872
0	Liverpool City Region Combined Authority – Growth Projects Grants	-2,721
-5,206	Department for Education Capital Grants	-1,996
-496	Environment Agency - CERMS Grant	-574
-1,244	Other Capital Grants and Contributions	-1,477
162	Reversal of capital grants and contributions unapplied previously	57
	credited to the Comprehensive Income and Expenditure Statement	
-15,314		-20,725

2019/2020	Grants Credited to Services	2020/2021
£000s	Chants Credited to Services	£000s
20003		20003
	Revenue Grants	
-147,809	Dedicated Schools Grant	155 710
		-155,710
-71,982	Housing Benefit Subsidy	-68,270
-20,810	Public Health Grant	-21,803
-8,887	Pupil Premium	-9,106
-2,569	Teachers' Employer Pension Grant	-4,577
-3,359	Education Funding Agency	-3,274
-2,816	Universal Infant Free School Meals	-2,574
0	Discretionary Business Grant Funding	-2,238
-1,303	Teachers Pay Grant	-1,513
0	SMART Testing	-1,489
0	COVID Clinically Extremely Vulnerable Grant	-1,424
-1,301	PE and Sport Funding	-1,302
0	COVID Pupil Premium Catch-up	-1,251
0	COVID Winter Grant	-1,109
-880	Housing Benefit Administration	-962
-660	Discretionary Housing Payments	-925
-1,488	Troubled Families Programme	-899
-664	Arts Council	-829
-909	Skills Funding Agency	-818
0	Retrofit Grant	-757
-561	PFI Grant	-561
-353	Local Council Tax Support Administration	-417
0	Rough Sleeper Initiative	-395
0	Free School Meals Supplementary Grant	-355
-405	Youth Justice Board	-347
-376	Police and Crime Commissioner	-342
0	Next Steps Accommodation Programme	-342
-317	School Improvement Grant	-313
-177	Unaccompanied Asylum-Seeking Children	-312
-320	NNDR Administration Grant	-305
-274	Transformation Challenge Award Fund	-280
-319	Syrian Refugees (Home Office)	-70
-64	Heritage Lottery Grant	0
-8,325	Other Revenue Grants	-3,786
-276,928		-288,655
210,320	Capital Grants	200,000
-8,753	Capital Grants utilised to fund Revenue Expenditure Funded from	-3,120
-0,733		-3,120
	Capital Under Statute	
	Contributions	
00.000	Contributions	05 050
-20,920	Health Contributions	-25,653
-3,999	School Contributions and Donations	-3,697
-1,322	Other Local Authorities	-1,013
-4,829	Other Contributions	-4,620
-31,070		-34,983

# 18 PROPERTY PLANT AND EQUIPMENT

## Movement on Balances

Movements in 2020/2021:

	Other Land and Buildings	<u>Vehicles Plant</u> and Equipment	Infrastructure Assets	<u>Community</u> <u>Assets</u>	Surplus Assets	Assets Under Construction	<u>Total</u>
	£000s	£000s	£000s	£000s	£000s	£000s	£000s
Cost or Valuation							
At 1 April 2020	292,005	19,987	235,875	22,862	16,728	0	587,457
Additions	7,891	2,554	10,358	271	0	0	21,074
Revaluations - recognised in the Revaluation Reserve	666	0	0	0	752	0	1,418
Revaluations – recognised in the Surplus/Deficit on the Provision of Services	-9,169	0	0	0	-273	0	-9,442
Derecognition - Disposals	-590	0	0	0	-1,470	0	-2,060
Reclassifications	-1,146	0	0	0	-7,729	0	-8,875
At 31 March 2021	289,657	22,541	246,233	23,133	8,008	0	589,572
Accumulated Depreciation and Impairment							
At 1 April 2020	-35,480	-12,685	-70,071	0	0	0	-118,236
Depreciation Charge	-9,479	-3,193	-6,724	0	0	0	-19,396
Revaluations - recognised in the Revaluation Reserve	0	0	0	0	0	0	0
Accumulated Depreciation written out upon impairment	3,412	0	0	0	0	0	3,412
Derecognition - Disposals	0	0	0	0	0	0	0
Reclassifications	0	0	0	0	0	0	0
At 31 March 2021	-41,547	-15,878	-76,795	0	0	0	-134,220
Net Book Value							
At 1 April 2020	256,525	7,302	165,804	22,862	16,728	0	469,221
At 31 March 2021	248,110	6,663	169,438	23,133	8,008	0	455,352

## Movements in 2019/2020:

	Other Land and Buildings	Vehicles Plant and Equipment	Infrastructure Assets	<u>Community</u> <u>Assets</u>	Surplus Assets	Assets Under Construction	<u>Total</u>
	£000s	£000s	£000s	£000s	£000s	£000s	£000s
Cost or Valuation							
At 1 April 2019	302,403	22,652	226,686	22,601	10,869	0	585,211
Additions	3,496	2,982	9,189	261	0	0	15,928
Revaluations - recognised in the Revaluation Reserve	-124	0	0	0	-362	0	-486
Revaluations – recognised in the Surplus/Deficit on the Provision of Services	-9,508	0	0	0	-634	0	-10,142
Derecognition - Disposals	-4,262	-5,647	0	0	0	0	-9,909
Reclassifications	0	0	0	0	6,855	0	6,855
At 31 March 2020	292,005	19,987	235,875	22,862	16,728	0	587,457
Accumulated Depreciation and Impairment							
At 1 April 2019	-28,033	-14,736	-63,519	0	0	0	-106,288
Depreciation Charge	-9,653	-3,596	-6,552	0	0	0	-19,801
Revaluations - recognised in the Revaluation Reserve	0	0	0	0	0	0	0
Accumulated Depreciation written out upon impairment	1,946	0	0	0	0	0	1,946
Derecognition - Disposals	260	5,647	0	0	0	0	5,907
Reclassifications	0	0	0	0	0	0	0
At 31 March 2020	-35,480	-12,685	-70,071	0	0	0	-118,236
Net Book Value							
At 1 April 2019	274,370	7,916	163,167	22,601	10,869	0	478,923
At 31 March 2020	256,525	7,302	165,804	22,862	16,728	0	469,221

# **Depreciation**

Depreciation is provided for on the straight-line basis over an asset's estimated useful life as detailed below:

Asset Type	Basis	Estimated Life
Other Land and Buildings	Straight-line	10 to 75 Years
Vehicles, Plant and Equipment (Computers)	Straight-line	5 Years
Vehicles, Plant and Equipment (Other)	Straight-line	5 to 10 Years
Infrastructure Assets (Capitalised Highways Maintenance)	Straight-line	10 Years
Infrastructure Assets (Other)	Straight-line	40 Years
Community Assets	Not Depreciated	-
Surplus Assets	Not Depreciated	-
Assets Under Construction	Not Depreciated	-

The usual estimated useful life of different categories of Other Land and Buildings assets are detailed below. For individual assets the valuer may determine that a lower estimated useful life is more appropriate for that asset:

Asset Type	Estimated Life
Southport Cultural Centre (The Atkinson) Schools and Educational Establishments Civic Buildings Social Care Establishments Libraries Leisure Facilities Garages / Depots	75 Years 50 Years 50 Years 40 to 50 Years 40 Years 30 Years 10 Years
Garages / Depots	10 Years

#### **Capital Commitments**

At 31 March 2021, the Authority has entered into a number of contracts for the construction or enhancement of Property, Plant and Equipment in 2021/2022 and future years which are budgeted to cost £7.170m. Similar commitments at 31 March 2020 were £5.340m. The major commitments are:

Scheme	Expenditure approved and contracted at 31 March 2021
	£000s
Crosby Lakeside Redevelopment Southport Market Redevelopment Cambridge Road Centre Redevelopment Vehicle Replacement Programme	2,801 843 795 713

#### **Revaluations**

Valuations are carried out as part of a rolling programme over a five-year cycle.

All freehold and leasehold land and properties which comprise the Authority's property portfolio have been valued by Mr. A. Bond (MRICS). Mr Bond is part of the Council's own qualified in-house valuers. The only exception is for the Strand Shopping Centre which was valued by Andrew Watson (MRICS) who works for an external valuation company, GVA.

Valuations of land and buildings were carried out in accordance with the methodologies and bases for estimation set out in the professional standards of the Royal Institution of Chartered Surveyors.

The Council's own in-house valuers have considered valuation uncertainty and market instability insofar as those properties valued this year are concerned and reflected any changes in the valuations supplied.

The table below will show the dates and amounts of valuations for each class of Property, Plant and equipment included in the balance sheet:

						Financial Si	atements
	Other Land and Buildings	Vehicles Plant and Equipment	<u>Infrastructure</u> <u>Assets</u>	<u>Community</u> <u>Assets</u>	Surplus Assets	<u>Assets Under</u> <u>Construction</u>	Total
	£000s	£000s	£000s	£000s	£000s	£000s	£000s
Cost or Valuation							
Valued at Current Value in:							
2020/2021	40,778	0	0	0	1,011	0	41,789
2019/2020	10,901	0	0	0	1,026	0	11,927
2018/2019	64,341	0	0	0	514	0	64,855
2017/2018	1,297	0	0	0	580	0	1,877
2016/2017	62,379	0	0	0	941	0	63,320
Assets valued at Historic Cost	98,192	22,541	246,233	23,133	3,936	0	394,035
Assets not subject to	11,769	0	0	0	0	0	11,769
Revaluation							
At 31 March 2021	289,657	22,541	246,233	23,133	8,008	0	589,572

Notes:

- Surplus Assets shown as valued at Historic Cost relates to land valued at historic cost upon purchase.
- Other Land and Buildings not subject to revaluation mainly relates to office refurbishments being depreciated.

## 19 HERITAGE ASSETS

A heritage asset is an asset that is held due to its historical, artistic, scientific, technological, or environmental qualities, and is maintained principally for its contribution to knowledge and culture.

	2019/2020				2020/2021	
Art	Other	Total		Art	Other	Total
Collection				Collection		
£000s	£000s	£000s		£000s	£000s	£000s
9,704	1,828	11,532	Balance at the start of the year	9,704	1,828	11,532
0	0	0	Additions (Expenditure)	0	0	0
0	0	0	Disposals	0	0	0
0	0	0	Revaluations	0	0	0
0	0	0	Depreciation	0	0	0
9,704	1,828	11,532	Balance at the end of the year	9,704	1,828	11,532

Movements in Heritage Assets during the year were as follows:

The Art Collection consists principally of a ceramic collection, a silver collection, works of art and an Egyptology collection and is described in more detail below. Other Heritage Assets consists of several war memorials and the art installation "Another Place".

#### **CERAMICS**

The Authority owns a large collection of ceramics and china. The collection consists of 186 pieces of Crown Derby "Imari", and 757 pieces of Tuscan Ware, and is mainly held at Bootle Town Hall with further collections at the Atkinson. Due to the age of the collection no accurate records are maintained of how the collection was acquired. An inventory of the collection is made at both Bootle and Town Hall and the Atkinson.

A Collection Development Policy is in place which defines the scope of future collecting activity. When assets are bequeathed to the Authority appropriate documentation is completed to transfer the right of ownership to the Authority. It is not the Authority's policy to dispose of these assets although appropriate procedures and documentation are available for completion should an asset be disposed of. Loans of heritage assets are made to other registered museums and galleries.

Certain items are on public display within Bootle and Southport Town Halls and the Atkinson. Requests to view those items not on public display would require written request to be submitted.

The Authority has a conservation management policy and plan for heritage assets.

#### SILVER

The Authority owns 251 pieces of silverware, consisting of an eclectic mix of cups, salvers, and civic regalia. The collection was principally acquired by donation. An inventory of the collection is held at both Bootle and Southport Town Halls.

The policy for acquisition, disposal, management, and public access of the silver collection is the same as for the ceramic collection. However, those assets in use, such as maces, are regularly reviewed for wear and tear that requires repair.

#### ARTWORKS

The Authority holds approximately 3,500 artworks at the Atkinson with a further 30,000 items of social and natural history. The gallery collection consists of paintings, prints, and sculpture. The museum collection consists of paintings, photographs, postcards, furniture, costume, natural history, archaeology, and Egyptology. The majority of assets were donated to the Authority, although some items were purchased, whilst others were transferred from other museums.

Some records of assets are held on various systems, but an ongoing project is in place to document all items on the Authority's collection management database. This process is documented within the Authority's Documentation Procedural Manual, a copy of which is available from the Authority.

The policy for acquisitions and disposals are contained within the Collection Development Policy for the Atkinson, copies of which are available from the Authority.

The Authority does loan such items to other galleries and museums.

The Authority has a conservation management policy and plan for heritage assets. An Emergency Plan is in place in case of an incident of fire or flood.

The Art Collection is reported in the Balance Sheet at insurance valuation which is based on market values. The insurance valuation for the collection of oil paintings was last updated in 2005. The Authority considers that obtaining updated valuations for the collection would involve disproportionate cost. This is because of the diverse nature of the assets and the lack of comparable market values makes valuation expensive. As the valuations are for insurance purposes only, there is an inherent limitation on the precise valuation of Heritage Assets.

## 20 INVESTMENT PROPERTY

The following items of income and expense have been accounted for in the Financing and Investment Income and Expenditure line in the Comprehensive Income and Expenditure Statement:

2019/2020 £000s		2020/2021 £000s
-2,272	Rental Income from Investment Property	-2,320
68	Direct operating expenses arising from Investment Property	124
-2,204	Net gain	-2,196

There are no restrictions on the Authority's ability to realise the value inherent in its investment property or on the Authority's right to the remittance of income and the proceeds of disposal.

At 31 March 2021, the Authority had no contractual obligations for the construction or enhancement of investment property in 2021/2022 and future years. There were also no similar commitments at 31 March 2020.

The following table summarises the movement in fair value of investment properties over the year:

<u>2019/2020</u>		<u>2020/2021</u>
£000s		£000s
61,836	Balance at the start of the year	55,300
29	Additions – Subsequent expenditure	1,079
-150	Disposals	0
440	Net gains / losses (-) from fair value adjustments	-631
-6,855	<u>Transfers to (-) / from:</u> - Property, Plant & Equipment	-2,638
55,300	Balance at the end of the year	53,110

#### Fair Value Hierarchy

All the Council's investment properties have been value assessed as Level 2 on the fair value hierarchy for valuation purposes (see Note 63 Statement of Accounting Policies (i) for an explanation of the fair value levels).

#### Valuation Techniques Used to Determine Level 2 Fair Values for Investment Property

The fair value of investment property has been measured using inputs other than quoted prices that are observable for the asset, either directly or indirectly, assets being valued using applicable comparative evidence.

In estimating the fair value of the Council's properties, the highest and best use has been considered as part of the valuation process.

## 21 CAPITAL EXPENDITURE AND CAPITAL FINANCING

The total amount of capital expenditure incurred in the year is shown in the table below together with the resources that have been used to finance it. Where capital expenditure is to be financed in future years by charges to revenue as assets are used by the Authority, the expenditure results in an increase in the Capital Financing Requirement (CFR), a measure of the capital expenditure incurred historically by the Authority that has yet to be financed. The movements in CFR is analysed in the second part of this note.

2019/2020 £000s	Capital Financing Requirement	<u>2020/2021</u> £000s
231,762	Opening Capital Financing Requirement	230,300
15,928 29 9,251	Capital Expenditure Property, Plant and Equipment Investment Properties Revenue expenditure funded from capital under statute	21,074 1,079 4,050
-310 -20,239 -43	Sources of Finance Capital Receipts Grants and Contributions Direct Revenue Contributions	-1,164 -18,860 -62
-5,971 -107	Provision for Repayment of Debt Statutory Provision for financing capital investment Amortisation of Deferred Income re. Crosby PFI	-6,159 -108
230,300	Closing Capital Financing Requirement	230,150
2010/2020	Evaluation of movements in the year	2020/2024

2019/2020 £000s	Explanation of movements in the year	<u>2020/2021</u> £000s
4,616 -6,078	Decrease (-) / Increase in underlying need to borrow: Increase in underlying need to borrow Provision for Repayment of Debt	6,117 -6,267
-1,462	Increase (+) / Decrease (-) in Capital Financing Requirement	150

## 22 LONG TERM INVESTMENTS

<u>31 March</u> <u>2020</u> £000s		<u>31 March</u> <u>2021</u> £000s
5,414	Churches & Charities Local Authority LAMIT Property Fund	5,376
1 125	Sefton New Directions (see Note 54 for more details) Sandway Homes (see Note 54 for more details)	1 1,125
5,540	Total	6,502

## 23 LONG TERM DEBTORS

<u>31 March</u> <u>2020</u> £000s		<u>31 March</u> <u>2021</u> £000s
20003		20003
	Transferred Services	
95	Merseyside Residuary Body	87
95		87
	Other	
4,635	Long Term Sundry Debtor Accounts	5,048
76	Loan to Plaza Community Cinema	72
4,711		5,120
4,806	Total	5,207

## 24 SHORT TERM INVESTMENTS

Sefton held no Short-Term Investments with banks at the balance sheet date. However, accrued interest receipts on the Council's Long-Term Investments are shown as Short-Term Investments in the Balance Sheet as shown below:

<u>31 March</u> <u>2020</u> £000s		<u>31 March</u> <u>2021</u> £000s
99	Accrued Interest Receipts	163
99	Total	163

## 25 ASSETS HELD FOR SALE

2019/2020	Movements in the year	<u>2020/2021</u>
£000s		£000s
0	Balance Outstanding at start of the year	0
0	Assets transferred from: - Property, Plant and Equipment	11,513
0	<u>Revaluations</u> Revaluation Gains Revaluation Losses	0 0
0	Assets Sold	0
0	Balance Outstanding at the year-end	11,513

#### Fair Value Hierarchy

The Council's Assets Held for Sale are valued using the fair value hierarchy for valuation purposes (see Note 63 Statement of Accounting Policies (i) for an explanation of the fair value levels).

#### Valuation Techniques Used to Determine Level 2 Fair Values for Assets Held for Sale

The fair value of Assets Held for Sale has been measured at level 2 using inputs other than quoted prices that are observable for the asset, either directly or indirectly, assets being valued using applicable comparative evidence. The asset classified as an Asset Held for Sale at 31 March 2018 has been reclassified as a surplus asset as it is no longer being actively marketed.

In estimating the fair value of the Council's properties, the highest and best use has been considered as part of the valuation process.

# 26 SHORT TERM DEBTORS AND PREPAYMENTS

31 March	Short Term Debtors	31 March
2020		2021
£000s		£000s
	Amounts Falling Due Within One Year	
4,348	Central Government Bodies	8,440
2,909	HM Revenue and Customs	3,600
602	Academies	328
7,598	Other Local Authorities	7,905
12,498	NHS Bodies	7,331
22,163	Council Tax Payers	27,421
5,294	NNDR Payers	7,687
16,166	Other Entities and Individuals	19,805
6	Car Loans to Employees	0
71,584		82,517
	Less Impairment	
-13,903	Council Tax Payers	-20,390
-3,252	NNDR Payers	-6,978
-5,298	Other Entities and Individuals	-5,531
-22,453		-32,899
49,131	Net Debtors	49,618

31 March	Prepayments	31 March
<u>2020</u>		<u>2021</u>
£000s		£000s
2,196	Early Years Providers	2,007
1,643	ICT Contracts	1,005
628	Direct Payments	4,452
0	Payment of Pension Contributions to Merseyside Pension Fund	28,272
901	Other	1,017
5,368	Net Debtors	36,753

# 27 CASH AND CASH EQUIVALENTS

The balance of Cash and Cash Equivalents is made up of the following elements:

<u>31 March</u> <u>2020</u> £000s		<u>31 March</u> <u>2021</u> £000s
52 1,572 37,364	Cash in hand of officers Bank current accounts Short-term deposits with banks and building societies	59 1,085 65,266
38,988	Total Cash and Cash Equivalents	66,410

## 28 SHORT TERM CREDITORS

<u>31 March</u> <u>2020</u> £000s		<u>31 March</u> <u>2021</u> £000s
-4,601 -4,484 -3,452 -1,100 -23,506 -4,725	HM Revenue and Customs Government Departments Other Local Authorities NHS Bodies Other entities and individuals Accumulated Absences	-4,752 -20,100 -3,049 -1,520 -25,298 -5,381
-41,868	Total	-60,100

## 29 <u>RECEIPTS IN ADVANCE</u>

<u>31 March</u> <u>2020</u> £000s		<u>31 March</u> <u>2021</u> £000s
-4,685 -3,024 -770 -1,318 -12,330 -3,868	Planning Section 106 Agreements Rechargeable Works Council Tax Payers NNDR Payers Business Rates – Section 31 Grants Other entities and individuals	-4,417 -3,073 -930 -3,099 0 -7,099
-25,995	Total	-18,618

## 30 PROVISIONS

Movements in provisions during 2020/2021 were as follows:

		<u>1 April</u> <u>2020</u> £000s	<u>Additions</u> <u>in Year</u> £000s	<u>Applied</u> <u>In Year</u> £000s	Released In Year £000s	<u>31 March</u> <u>2021</u> £000s
(a) (b)	<b>Long-term</b> Internal Insurance Cover Provision for NDR Appeals	-3,997 -18,702 <b>-22,699</b>	-1,298 -6,693 <b>-7,991</b>	682 1,748 <b>2,430</b>	0 0 <b>0</b>	-4,613 -23,647 <b>-28,260</b>

Movements in provisions during 2019/2020 were as follows:

		<u>1 April</u> <u>2019</u> £000s	<u>Additions</u> <u>in Year</u> £000s	<u>Applied</u> <u>In Year</u> £000s	<u>Released</u> <u>In Year</u> £000s	<u>31 March</u> <u>2020</u> £000s
(a) Inte	<b>ng-term</b>	-5,444	-914	991	1,370	-3,997
	ernal Insurance Cover	-16,156	-4,100	1,554	0	-18,702
	vision for NDR Appeals	<b>-21,600</b>	<b>-5,014</b>	<b>2,545</b>	<b>1,370</b>	<b>-22,699</b>

(a) **Internal Insurance Cover** - The purpose of the insurance provision is to enable certain known uninsured losses to be met centrally, i.e., losses arising from the excesses that apply to the Authority's main insurance policies (Public Liability, Property, Employers Liability and Motor Insurance). The amount required to cover these uninsured losses is based on claims actually reported as outstanding. The timing of settlement of these claims is uncertain but is likely to be over a number of years. Based on an assessment by Sefton's insurance advisors (AON), the resources available in the Authority's Insurance Fund are in excess of known liabilities.

Included within this balance is an amount to cover potential liabilities following the announcement on the 13 November 2012 that the Municipal Mutual Insurance Limited (MMI) Scheme of Arrangement has now been triggered.

MMI was formed as a limited company by guarantee in 1903 and by 1974 some 90% of local authorities were insured by the company. Due to dramatic increases in claims, coincidental with a fall in the property market and poor investment environment, along with its inability to raise capital because of its mutual status, MMI's net assets fell below the minimum regulatory solvency requirement and the company went into run-off in September 1992.

The amount paid to the Council plus the amount outstanding under this arrangement is £3.743m, and under the Scheme or Arrangement a levy is chargeable on this amount. After the imposition of the levy, the Council is also liable to contribute to each and every subsequent claim paid by MMI on the Council's behalf, thereby creating an on-going financial obligation. The initial levy requested by the scheme administrator from the Council is a percentage of the total sum paid on behalf of the Council by MMI since 30 September 1992, less the first £50,000 of such payments. As a result, and following

assessment by a scheme actuary, a levy rate of 25% is being applied creating a liability to the Council of £0.901m (£0.541m of which was paid in January 2014 with £0.360m paid in May 2016). There is a possibility that the ultimate levy rate could eventually be higher than this and as such the Council has made a specific provision of an additional £0.478m million in the accounts to cover this potential liability, based on an assessment by Sefton's insurance advisors.

The liability upon the Council as a scheme creditor cannot be fully estimated at this stage for unknown claims incurred but not reported between 1974 and 1992. Whilst the Council has considered the financial impact in producing its Statement of Accounts, by including resources in its Insurance Provision, there is a risk that the Council's financial liability could increase from this level.

(b) **Provision for NDR Appeals –** Following the introduction of business rates retention on 1 April 2013, the Council assumed the liability for refunding ratepayers who have successfully appealed against the rateable value of their properties. The timing of these refunds is uncertain but is expected to be made over several years (which is the reason why the whole provision is treated as long-term). The provision covers the Council's locally retained share of the liability which increased from 49% in 2016/17 to 99% in 2017/18 as a result of the Council's participation in the Liverpool City Region Business Rates Pilot Scheme from 1 April 2017. The Council's share of potential repayments has been estimated at £23.647m based on the rateable value of properties still subject to appeal on the 2010 Rating List and an assessment of future threats from checks, challenges, and appeals against the rateable value of properties on the 2017 Rating List at 31 March 2021 (£18.702m on 31 March 2020).

The provision made is the Council's best estimate of the actual liability as at the 31 March 2021. There is a potential risk that the value of refunds due as a result of checks, challenges and appeals lodged with the Valuation Office Agency will exceed the provision made in the accounts.

## 31 DEFERRED LIABILITIES

31 March		31 March
2020		<u>2021</u>
£000s		£000s
	Short Term	
-438	Merseyside Residuary Body	-438
-207	Finance Lease Liability – Crosby Baths PFI	-214
-166	Finance Lease Liability – Property, Plant and Equipment	-183
-107	PFI Deferred Income	-107
-918	Total Short Term	-942
	Long Term	
-2,188	Merseyside Residuary Body	-1,750
-2,072	Finance Lease Liability – Crosby Baths PFI	-1,859
-3,345	Finance Lease Liability – Property, Plant and Equipment	-3,162
-752	PFI Deferred Income	-644
-8,357	Total Long Term	-7,415

Wirral MBC manages debt on behalf of the former Merseyside Residuary Body. Sefton MBC (along with the other Merseyside Districts, Precepting and Levying Bodies), as a successor body, inherited debt relating to services transferred to its control. The amount outstanding in respect of Sefton MBC was £2.188m at 31 March 2021 (£2.626m at 31 March 2020).

## 32 TRUST FUNDS

The Council acts as Sole Trustee of a number of legacies and bequests. Details of the transactions and the Committees controlling the funds are shown below. In compliance with the Code, Trust Funds have been excluded from the Council's Balance Sheet.

Notes to the Financial					
Portfolio and Name of Trust		Balance at	Income	Expenditure	Balance at
		<u>1 April</u>			31 March
		<u>2020</u>			<u>2021</u>
		£	£	£	£
Children's Comisso					
Children's Services		22 615	84	0	22,600
Bootle Holiday Camp - Children Wignall Scholarship		23,615 12,663	45	0	23,699 12,708
		12,003	45	0	12,700
Corporate Services					
Netherton Green Trust		14,046	0	0	14,046
		,		· ·	,• .•
Other					
Mayor of Sefton's Charity Fund		20,205	0	0	20,205
Т	otal	70,529	129	0	70,658
The balances are invested as follows:					
Government Securities		300			300
Sefton Cash Balances		70,229			70,358
ТТ	otal	70,529			70,658

## Children's Services Trust Funds

The Educational Trust Funds aim to help in the advancement of education and training of young people within the Sefton area by providing financial assistance to those who have difficulty in paying fees and by the award of prizes as rewards to deserving students.

#### Netherton Green Trust

The Netherton Green Trust Fund was set up prior to 1974 as a bequest, converted into shares with the former Mersey Docks and Harbour Company. These were subsequently redeemed in 2005/2006. The original sum was applied towards the upkeep of an area within the Borough called Netherton Green.

## Mayor of Sefton's Charity Fund

This fund has a year-end of 30 June. The opening balance included in the Trust Fund Statement above is therefore as at 1 July 2019. The movements in the year were not available at the time these accounts were approved in July 2021. The opening balance in this note has been adjusted to reflect the Charity Fund's final audited accounts for 2019/2020.

## 33 GENERAL FUND BALANCE

The General Fund is the statutory fund into which all the receipts of an authority are required to be paid and out of which all liabilities of the authority are to be met, except to the extent that statutory rules might provide otherwise. These rules can also specify the financial year in which liabilities and payments should impact on the General Fund Balance, which is not necessarily in accordance with proper accounting practice. The General Fund Balance therefore summarises the resources that the Council is statutorily empowered to spend on its services or on capital investment (or the deficit of resources that the Council is required to recover) at the end of the financial year.

General Fund Balances arise due to planned contributions or underspends in previous years. Amounts held by schools are to fund expenditure in future years and as a prudent measure against future uncertainty. General Fund Balances attributable to the Council are held as a prudent measure against future uncertainty.

2019/2020 £000s	Non-School General Fund Balances	2020/2021 £000s
-7,539	Balance at 1 April	-6,984
555	Reduction in Balances	-4,294
-6,984	Balance at 31 March	-11,278

	Notes to the Financia	I Statements
2019/2020	School General Fund Balances	<u>2020/2021</u>
£000s		£000s
-13,596	Balance at 1 April	-10,823
2,773	Reduction in Balances	-4,853
-10,823	Balance at 31 March	-15,676

# 34 EARMARKED RESERVES

The movements in earmarked reserves during the last two years are shown below:

	Movements in 2020/2021	<u>1 April</u> <u>2020</u> £000s	<u>Transfers</u> <u>in</u> £000s	<u>Transfers</u> <u>Out</u> £000s	<u>31 March</u> <u>2021</u> £000s
(a)	Environmental Warranty	-9,000	0	0	-9,000
(a) (b)	Insurance Fund	-1,371	Ő	410	-961
(C)	Transforming Sefton	-5,466	-639	2,602	-3,503
(d)	Redundancy Reserve	-2,000	000	674	-1,326
(e)	Capital Priorities Fund	-42	0	42	1,020
(C) (f)	Community Transition Fund	-659	0	178	-481
	Contamination Clearance	-1,500	0	62	-1,438
(g) (h)	Rating Appeals / Reduction in	-1,500	-38,784	02	-38,784
(1)	NDR Income Reserve	0	-30,704	0	-30,704
(i)		0	-750	0	-750
(i)	Secondary School Deficit	0	-750	0	-750
(:)	Reserve	102		102	0
(j)	Regeneration Schemes Reserve	-193	0	193	
(k)	Revenue Grants and	-14,616	-18,286	2,148	-30,754
<i>(</i> )	Contributions Unapplied				
(I)	Centrally Retained DSG	4,385	-608	2,838	6,615
	Balances				
(m)	Other Earmarked Reserves	-5,426	-6,517	627	-11,316
	Total	-35,888	-65,584	9,774	-91,698

	Movements in 2019/2020	<u>1 April</u> 2019	<u>Transfers</u> in	Transfers Out	<u>31 March</u> <u>2020</u>
		£000s	£000s	£000s	£000s
(a)	Environmental Warranty	-11,000	0	2,000	-9,000
(b)	Insurance Fund	0	-1,371	0	-1,371
(c)	Transforming Sefton	-8,603	0	3,137	-5,466
(d)	Redundancy Reserve	-2,162	-2,000	2,162	-2,000
(e)	Capital Priorities Fund	-76	0	34	-42
(f)	Community Transition Fund	-889	0	230	-659
(g)	Contamination Clearance	-1,500	0	0	-1,500
(h)	Rating Appeals / Reduction in	-2,254	0	2,254	0
. ,	NDR Income Reserve				
	MRP Adjustment Reserve	-399	0	399	0
(j)	Regeneration Schemes Reserve	-663	-30	500	-193
(k)	Revenue Grants and	-6,677	-11,202	3,263	-14,616
. ,	Contributions Unapplied				
(I)	Centrally Retained DSG	230	-336	4,491	4,385
.,	Balances				
(m)	Other Earmarked Reserves	-5,752	-480	806	-5,426
. ,	<b>T</b> - 4 - 1	00 745	45 440	40.070	05.000
	Total	-39,745	-15,419	19,276	-35,888
( )		40.454	10.1-1		
(n)	Temporary Use of Earmarked	10,154	-10,154	0	0
	Reserves to Fund Pension Deficit				
	Payment				
		-29,591	-25,573	19,276	-35,888

(a) **Environmental Warranty** - The Council has provided a 35-year environmental warranty for the land / property that has been transferred to One Vision Housing Limited. This warranty requires the Council to remediate any environmental contamination found on these sites during the life of the warranty. Resources are being set-aside over the coming years as a prudent measure against a potential cost.

(b) **Insurance Fund** – Any resources available in the Authority's Insurance Fund in excess of known liabilities are included in an Earmarked Reserve.

(c) **Transforming Sefton** – The Council is currently undertaking a Transformation Programme to deliver customer focussed services through a high-performance culture whilst achieving significant ongoing savings. A reserve has been created to enable Sefton to progress the Programme over the next few years. In addition, it will be used to fund initiatives to support economic development in the Borough.

(d) **Redundancy Reserve** – The Council may be required to make significant savings in future years in order to meet the demands of reducing external resources and increased spending pressures which may result in redundancy costs associated with making these savings. In addition, the Council is required to pay contributions to Merseyside Pension Fund for the additional costs arising from employees taking early retirement. Resources have been set aside to fund these costs over the coming years.

(e) **Capital Priorities Fund** - Council on 28 February 2013 agreed to the establishment of a new oneoff fund to invest in Council priorities including town centres, youth employment and the local economy. This fund has now been fully utilised.

(f) **Community Transition Fund** - Council on 28 February 2013 agreed to the establishment of a new one-off Community Transition Fund. The aim of this resource was to facilitate, where possible, the transfer of certain services to become community run and self-sustaining. Cabinet on 3 September 2015 agreed to increase the reserve by £1.000m as a result of the underspend achieved in 2015/2016. Cabinet on 6 December 2018 agreed to increase the reserve by a further £0.500m from a review of uncommitted Earmarked Reserves.

(g) **Contamination Clearance Reserve** - During 2011/2012 it was identified there was a site in the Borough that was contaminated and there could be significant costs associated with clearing the contamination. It was therefore considered prudent to set resources aside to cover these potential costs.

(h) **Rating Appeals / Reduction in NDR Income Reserve** - In response to COVID19, the Government introduced an expanded Business Rates retail relief scheme in 2020/2021. This resulted in a significant deficit on the Collection Fund which will be recovered in 2021/22. However, the Council received S31 grants to offset the reliefs granted which were received in 2020/21. These have therefore been reserved so they can be used to offset the deficit in 2021/22.

(i) **Secondary School Deficit Reserve** – Budget Council in February 2020 approved the creation of a reserve to fund the potential deficits of Secondary Schools should they transfer to academy status. A contribution of £0.750m was included in the 2020/21 budget.

(j) **Regeneration Schemes Reserve** – In April 2017 the Council purchased the Strand Shopping Centre in Bootle. During 2017/2018 the income generated by the Centre met the loan repayment costs and the Centre's running costs with a surplus of £1.000m generated. This surplus was reserved to contribute towards supporting the Council's revenue budget and also to help fund new regeneration projects. At Budget Council in March 2018, Council agreed to the provision of £0.500m from the Strand reserve to be used to support front line services in both 2018/2019 and 2019/2020. During 2018/2019 and 2019/2020, after all outgoings have been met, including the repayment of debt, the Strand delivered a surplus of £0.192m that was used to increase the value of the reserve. This was utilised in 2020/2021 to offset an element of the deficit incurred as a consequence of the impacts of the COVID-19 pandemic.

(k) **Revenue Grants and Contributions Unapplied** – In line with proper accounting practice, the Council credits the Income and Expenditure Account with grants and contributions as and when conditions for claiming the grant or contribution have been met. However, these amounts are required to fund expenditure on specific schemes in future years. They are therefore reserved to offset this future expenditure.

(I) **Centrally Retained DSG Balances –** The Council holds some Centrally Retained DSG reserves, separate to its Maintained Schools balances. These are respect of Schools' Central Support services; Early Years (non-schools) provision and High Needs (non-schools) provision. The net opening balance of these reserves, as at 1 April 2020 was a deficit of £4.385m, however during 2020/2021, there were some significant under and overspending areas, which net, have resulted in an overspend of £2.230m. This has therefore taken the level of reserves into a deficit position of £6.615m at 31 March 2021. More explanation on the deficit, and its treatment as an Earmarked Reserve, is provided on page 13.

(m) **Other Earmarked Reserves** – There are a number of other earmarked reserves held by the Council. These include reserves for Adult Social Care and Children's Social Care Pressures ( $\pounds$ 3.554), Economic Recovery ( $\pounds$ 1.500m), the Formby Pool Sinking Fund ( $\pounds$ 1.315m) and the Investment Strategy Reserve ( $\pounds$ 0.692m).

(n) **Temporary Use of Earmarked Reserves to Fund Pension Deficit Payment** - The valuation of the Local Government Pension Scheme completed during 2016/2017 set the contribution rates for 2017/2018 to 2019/2020 and the deficit payments required over the three years as part of a 19-year deficit recovery period. The Council made a one-off payment in April 2017 of £30.462m to cover the deficit recovery contributions for 2017/2018 to 2019/2020 (annual payments would have been £10.8m in each of the three years so the Council received a discount by making a one-off payment). Contributions in 2019/2020 (and 2018/2019) were significantly less as no deficit recovery contribution was required in the year. The Council temporarily utilised Earmarked Reserves of £20.308m in 2017/2018 to fund part of the payment. Earmarked Reserves have been increased by £10.154m in 2019/2020 (as they were in 2018/2019) when no deficit recovery payment was required. The Earmarked Reserves temporarily utilised was therefore fully refunded by the end of 2019/2020.

# 35 CAPITAL RECEIPTS RESERVE

The Capital Receipts Reserve holds the proceeds from the disposal of land or other assets, which are restricted by statute from being used other than to fund new capital expenditure or to be set aside to finance historical capital expenditure. The balance on the reserve shows the resources that have yet to be applied for these purposes at the year-end.

2019/2020		<u>2020/2021</u>
£000s		£000s
-2,134	Balance at 1 April	-2,877
-95	Receipts in the Year Sale proceeds credited to the Comprehensive Income and Expenditure Account as part of the gain/loss on disposal of non-current assets	-2,322
-809	Capital Receipts from Former Council House Sales	-744
-149		-9
0	Transfer from Deferred Capital Receipts Reserve upon receipt of cash	0
	Applied in the Year	
310	Applied to finance new capital expenditure	1,164
0	Payments to Housing Receipts Pool	0
-2,877	Balance at 31 March	-4,788

## 36 CAPITAL GRANTS AND CONTRIBUTIONS UNAPPLIED

The Capital Grants and Contributions Unapplied Account (Reserve) holds the grants and contributions received towards capital projects for which the Council has met the conditions that would otherwise require repayment of the monies, but which have yet to be applied to meet expenditure. The balance is restricted by grant terms as to the capital expenditure against which it can be applied and / or the financial year in which this can take place.

	Notes to the Financial					
2019/2020		<u>2020/2021</u>				
£000s		£000s				
-13,929	Balance at 1 April	-17,757				
-5,105	Capital grants and contributions unapplied credited to the Comprehensive Income and Expenditure Statement	-6,243				
162	Reversal of capital grants and contributions unapplied previously credited to the Comprehensive Income and Expenditure Statement	58				
1,115	Transferred to the Capital Adjustment Account	1,200				
-17,757	Balance at 31 March	-22,742				

## 37 <u>REVALUATION RESERVE</u>

The Revaluation Reserve contains the gains made by the Authority arising from increases in the value of its Property, Plant and Equipment (and Intangible Assets). The balance is reduced when assets with accumulated gains are:

- revalued downwards or impaired and the gains are lost
- used in the provision of services and the gains are consumed through depreciation, or
- disposed of and the gains are realised.

The Reserve contains only revaluation gains accumulated since 1 April 2007, the date that the Reserve was created. Accumulated gains arising before that date are consolidated into the balance on the Capital Adjustment Account.

2019/2020 £000s		2020/2021 £000s
-71,389	Balance at 1 April	-69,636
-1,973	Upward revaluation of assets	-5,083
2,459	Downward revaluation of assets and impairment losses not charged to Surplus/Deficit on the Provision of Services	3,665
486	Surplus (-) / Deficit on revaluation of non-current assets not posted to the Surplus / Deficit on the Provision of Services	-1,418
1,267	Difference between fair value depreciation and historical cost depreciation	1,187
0	Accumulated gains on assets sold or scrapped	1,543
1,267	Amount written off to the Capital Adjustment Account	2,730
-69,636	Balance at 31 March	-68,324

## 38 CAPITAL ADJUSTMENT ACCOUNT

The Capital Adjustment Account absorbs the timing differences arising from the different arrangements for accounting for the consumption of non-current assets and for financing the acquisition, construction or enhancement of those assets under statutory provisions. The Account is debited with the cost of acquisition, construction or enhancement as depreciation, impairment losses and amortisations are charged to the Comprehensive Income and Expenditure Statement (with reconciling postings from the Revaluation Reserve to convert fair value figures to a historical cost basis). The Account is credited with the amounts set aside by the Authority as finance for the costs of acquisition, construction and enhancement.

The Account contains accumulated gains and losses on Investment Properties and gains recognised on donated assets that have yet to be consumed by the Authority.

The Account also contains revaluation gains accumulated on Property, Plant and Equipment before 1 April 2007, the date that the Revaluation Reserve was created to hold such gains.

Note 7 provides details of the source of all the transactions posted to the Account, apart from those involving the Revaluation Reserve and Deferred Capital Receipts Reserve.

2019/2020		<u>2020/2021</u>
£000s		£000s
-249,225	Balance at 1 April	-236,118
	Reversal of items relating to capital expenditure debited or credited to the Comprehensive Income and Expenditure Statement	
19,802	Depreciation of non-current assets	19,396
8,195	Revaluation of non-current assets	6,030
85	Amortisation of intangible assets	0
498	Revenue expenditure funded from capital under statute	930
4,152	Amounts of non-current assets written off on disposal or sale as part of the gain/loss on disposal to the Comprehensive Income and Expenditure Statement	2,060
-108	Amortisation of intangible assets	-107
32,624		28,309
	Amounts written out to the Revaluation Reserve	
-1,267	Difference between fair value depreciation and historical cost depreciation	-1,187
0	Accumulated gains on assets sold or scrapped	-1,543
-1,267		-2,730
	Capital financing applied in the year	
-310	Capital receipts applied to finance capital expenditure	-1,164
-10,371	Capital Grants and Contributions credited to the Comprehensive Income and Expenditure Statement that have been applied to finance capital expenditure	-14,540
-1,115	Transfer from the Capital Grants and Contributions Unapplied Account to finance capital expenditure	-1,200
-5,971	Statutory provision for the financing of capital investment	-6,159
-43	Capital expenditure charged to the General Fund	-62
-17,810		-23,125
	Other Movements	
-440	Movements in the market value of Investment Properties debited or credited to the Comprehensive Income and Expenditure Statement	631
-440		631
-236,118	Balance at 31 March	-233,033

## 39 PENSIONS RESERVE

The Pensions Reserve absorbs the timing differences arising from the different arrangements for accounting for post-employment benefits and for funding benefits in accordance with statutory provisions. The Authority accounts for post-employment benefits in the Comprehensive Income and Expenditure Statement as the benefits are earned by employees accruing years of service, updating the liabilities recognised to reflect inflation, changing assumptions and investment returns on any resources set aside to meet the costs. However, statutory arrangements require benefits earned to be financed as the Authority makes employer's contributions to pension funds or eventually pays any

pensions for which it is directly responsible. The debit balance on the Pensions Reserve therefore shows a substantial shortfall in the benefits earned by past and current employees and the resources the Authority has set aside to meet them. The statutory arrangements will ensure that funding will have been set aside by the time the benefits come to be paid.

2019/2020 £000s		2020/2021 £000s
466,222	Balance at 1 April	402,352
-98,276	Re-measurements (Liabilities and Assets)	48,072
53,531	Reversal of items relating to retirement benefits debited or credited to the Surplus or Deficit on the Provision of Services in the Comprehensive Income and Expenditure Statement	42,562
-19,125	Employer's pensions contributions and direct payments to pensioners payable in the year	-21,614
402,352	Balance at 31 March	471,372

# 40 COLLECTION FUND ADJUSTMENT ACCOUNT

The Collection Fund Adjustment Account manages the differences arising from the recognition of council tax and non-domestic rates income in the Comprehensive Income and Expenditure Statement as it falls due from council tax payers and business rate payers compared with the statutory arrangements for paying across amounts to the General Fund from the Collection Fund.

<u>2019/2020</u>		2020/2021
£000s		£000s
-2,687	Balance at 1 April	293
2,980	Amount by which council tax income credited to the Comprehensive Income and Expenditure Statement is different from council tax and non-domestic rates income calculated for the year in accordance with statutory requirements	49,188
293	Balance at 31 March	49,481

# 41 ACCUMULATED ABSENCES ACCOUNT

The Accumulated Absences Account absorbs the differences that would otherwise arise on the General Fund Balance from accruing for compensated absences earned but not taken in the year, e.g. annual leave entitlement carried forward at 31 March. Statutory arrangements require that the impact on the General Fund Balance is neutralised by transfers to or from the Account.

2019/2020		2020/2021
£000s		£000s
4,216	Balance at 1 April	4,725
	Transactions in Year	
-4,216	Settlement or cancellation of accrual made at the end of the preceding year	-4,725
4,725	Amounts accrued at the end of the current year	5,381
509	Amount by which officer remuneration charged to the Comprehensive Income and Expenditure Statement on an accruals basis is different from remuneration chargeable in the year in accordance with statutory requirements	656
4,725	Balance at 31 March	5,381

# 42 EVENTS AFTER THE BALANCE SHEET DATE

The Statement of Accounts was authorised for issue by the Executive Director of Corporate Resources and Customer Services on 30 July 2021. Events taking place after this date are not reflected in the financial statements or notes. Where events taking place before this date provided information about conditions existing at 31 March 2021, the figures in the financial statements and notes have been adjusted in all material respects to reflect the impact of this information.

## 43 RELATED PARTY TRANSACTIONS

The Council is required to disclose material transactions with related parties - bodies or individuals that have the potential to control or influence the council or to be controlled or influenced by the Council. Disclosure of these transactions allows an assessment of the extent to which the Council might have been constrained in its ability to operate independently or might have secured the ability to limit another party's ability to bargain freely with the Council.

#### **Central Government**

The Government has effective control over the general operations of the Council – it is responsible for providing the statutory framework within which the Council operates, provides the majority of its funding in the form of grants and prescribes the terms of many of the transactions that the Council has with other parties (e.g. Housing Benefits). Grants received from government departments are set out in the analysis in Note 20. In addition, Sefton paid £15.724m to HM Revenue and Customs for Employers' National Insurance Contributions. Amounts owed from and to Central Government at 31 March 2020 are shown in Notes 31 and 33.

#### Members' Interests

Members of the Council have direct control over the Council's financial and operating policies. During 2020/2021, works and services to the value of £0.519m were commissioned from companies in which one or more Members have declared an interest. These are shown in the table below. Contracts were entered into in full compliance with the Council's standing orders. In addition, grants and payments for goods and services totalling £0.619m were made to voluntary organisations in which one or more Members have declared an interest. The most significant of these are shown in the table below. The grants were awarded by the Cabinet Member – Regulatory, Compliance and Corporate Services and were made with proper consideration of declarations of interest. The relevant Members did not take part in any discussion or decision relating to the grants.

2020/2021	Income £000s	Expenditure £000s	Debtors £000s	Creditors £000s
One Vision Housing	-186	519	31	-3
Bosco Society	-1	616	0	0

2019/2020	Income £000s	Expenditure £000s	Debtors £000s	Creditors £000s
One Vision Housing	-126	140	11	0
Bosco Society	-1	429	0	0

# Other Public Bodies

A number of Councillors are nominated to serve as representatives on other public bodies. These include, for example, Aintree University Hospital NHS Foundation Trust, British Destinations, Formby Pool Trust, Merseyside Fire and Rescue Authority, Merseyside Integrated Transport Authority, Merseyside Pension Fund, Merseyside Police Authority, Merseyside Recycling and Waste Authority, Sandway Homes, Sefton Council for Voluntary Service and Sefton New Directions.

Significant transactions during the year and balances at year-end with related public bodies included:

2020/2021	Income	Expenditure	Debtors	Creditors
	£000s	£000s	£000s	£000s
Merseyside Police and Crime Commissioner	-549	18,095	145	1,111
Merseyside Fire and Rescue Authority	-124	7,525	6	616
Parish Councils	-48	1,177	5	16
Merseyside Integrated Transport Authority	0	18,851	48	0
Merseyside Recycling and Waste Authority	-1,919	15,622	40	0
Merseyside Pensions Authority - Employers'	0	19,080	0	0
Contributions				
Merseycare NHS Foundation	-17	3,916	124	433
Sefton New Directions Limited	-57	10,946	21	24
North West Borough Healthcare NHS	-2	5,915	161	2
Foundation Trust				
Sandway Homes	-2,424	1,391	3,556	0
Sefton CVS	-1	2,159	0	0

2019/2020	Income	Expenditure	Debtors	Creditors
	£000s	£000s	£000s	£000s
Merseyside Police and Crime Commissioner	-465	17,287	60	974
Merseyside Fire and Rescue Authority	-27	7,393	6	163
Parish Councils	-130	1,087	28	0
Merseyside Integrated Transport Authority	0	18,970	0	0
Merseyside Recycling and Waste Authority	-1,257	15,442	16	0
Merseyside Pensions Authority - Employers'	0	16,577	0	1,557
Contributions				
Merseycare NHS Foundation	-626	4,616	527	294
Sefton New Directions Limited	-180	10,759	2	0
North West Borough Healthcare NHS	-139	5,721	159	6
Foundation Trust				
Sefton CVS	-11	1,617	0	0

The amounts owed by the Merseyside Police Authority and Merseyside Fire and Rescue Authority are the net amounts of Council Tax outstanding (after allowing for the Provision for Bad and Doubtful Debts) that relates to these bodies. There is no Provision for Bad and Doubtful Debts for amounts due from other bodies as all amounts have been assessed as being fully collectable.

# Officers' Interests

The Head of Locality Services is a Council appointed representative on the Formby Pool Trust Board. There are no other senior officer relationships. Any significant financial transactions for all these organisations have been disclosed in the table above under Other Public Bodies.

There are no senior officer car loans outstanding at the end of 2020/2021.

#### Subsidiary and associated companies

Details of the Council's interest in companies is set out in Note 44.

Note: If organisations ceased to be related parties at the end of 2019/2020 they are not shown in 2020/2021.

## **OPERATING ACTIVITIES**

The surplus or deficit on the provision of services has been adjusted for the following items:

2019/2020		2020/2021
£000s		£000s
20000		20000
	Adjustments to net surplus or deficit on the provision of services for non-	
	cash movements	
-19,802	Depreciation charged to CIES	-19,395
-8,195	Revaluation Losses charged to CIES	-6,030
440	Movements in the Market Value of Investment Properties	-631
-85	Amortisation of Intangible Assets	0
-34,406	Reversal of non-cash items relating to retirement benefits debited to the	-20,948
0.,.00	CIES	_0,0.0
368	Movement in Long-Term Debtors	413
14	Movement in Inventories	-20
10,446	Movement in Short-term Debtors	-1,335
968	Movement in Prepayments	31,385
-10,454	Movement in Short-term Creditors	-17,809
-11,619	Movement in Receipts in Advance	7,377
-1,099	Movement in Provisions (Long-Term)	-5,561
-73,424		-32,554
	Adjustments for items included in the net surplus or deficit on the	
	provision of services that are investing and financing activities	
-4,057	Loss (-) on Sale of Fixed Assets	261
15,314	Capital Grants and Contributions credited to the CIES	20,726
958	Capital receipts not related to disposals	753
-16	Reduction of Capital Receipts Deferred re. Leased Out Buildings	0
1,072	Other Adjustments	-236
13,271		21,504

The cash flows for operating activities include the following items:

2019/2020 £000s	The cash flows for operating activities include the following items:	2020/2021 £000s
-447	Interest received	-367
7,871	Interest Paid	7,805

# **FINANCING ACTIVITIES**

The following table provides a reconciliation between the movements on the Balance Sheet during the year and net cash flows from financing activities in the Cash Flow Statement:

2020/2021	<u>31 March</u> 2020	Financing Cash Flows	Acquisitions	Other non- financing Cash Flows	<u>31 March</u> <u>2021</u>
	£000s	£000s	£000s	£000s	£000s
Short-term Borrowing	-16,617	-4,689	0	-261	-21,567
Long-term Borrowing	-149,153	-18,072	0	0	-167,225
Short-term Deferred Liabilities	-918	-24	0	0	-942
Long-term Deferred Liabilities	-8,357	942	0	0	-7,415
Short-Term Debtors	49,131	395	0	92	49,618
Short-Term Creditors	-41,868	206	0	-18,438	-60,100
Total	-167,782	-21,242	0	-18,607	-207,631

The movements in short-term debtors and short-term creditors shown under Financing Cash Flows relate to the net amounts owed to or from the Government and Major Preceptors in respect of their share of council tax and business rates balances which are accounted for on an agency basis. The movements recorded under Other Cash Flows relate to operating and investing activities.

Total	-157,864	-13,043	0	3,125	-167,782
Short-Term Creditors	-30,546	-19	0	-11,303	-41,868
Short-Term Debtors	35,866	73	0	13,192	49,131
Long-term Deferred Liabilities	-9,275	918	0	0	-8,357
Short-term Deferred Liabilities	-884	-34	0	0	-918
Long-term Borrowing	-142,693	-6,460	0	0	-149,153
Short-term Borrowing	-10,332	-7,521	0	1,236	-16,617
	£000s	£000s	£000s	£000s	£000s
<u>2019/2020</u>	<u>31 March</u> 2019	Financing Cash Flows	Acquisitions	Other non- financing Cash Flows	<u>31 March</u> <u>2020</u>

#### 45 INTEREST IN COMPANIES

#### Sefton New Directions Limited

Sefton New Directions Limited was incorporated on 15 January 2007 and began trading on 1 April 2007. It is a wholly owned subsidiary of the Council. Its principal activity is providing Social Care Services for Adults and those with Learning and / or Physical Disabilities.

The Company's accounts for 2020/2021 will be able to be obtained from The Company Secretary, Sefton New Directions Head Office, Third Floor, Burlington House, Crosby Road North, Waterloo, Liverpool, Merseyside, United Kingdom, L22 0PJ.

#### Sandway Homes

On 19 July 2018 Sefton (ACS) Development Company Limited, a company limited by shares and wholly owned by Sefton MBC, was incorporated. On 29 October 2018 Sandway Homes Limited, a company limited by share and wholly owned by Sefton (ACS) Developments Limited, was incorporated. The nature of business of Sandway Homes Limited is registered as development of building projects. The Filing of accounts of both companies is required by Companies House by 31 December 2021. For 2018/2019 and 2019/2020 the accounts of the group were not consolidated into the accounts of Sefton MBC on the grounds of materiality. However, for 2020/2021 the activities of the companies are considered material enough to be consolidated in Sefton's Group Accounts.

## 46 OPERATING LEASES

#### Authority as a Lessee

The Council employs operating leases to obtain the use of certain vehicles and equipment. During 2020/2021 operating lease payments totalled £0.027m (£0.035m in 2019/2020).

In addition, the Council leases a number of properties from third parties under operating lease agreements. During 2020/2021 lease rentals paid for properties under these lease agreements totalled £0.118m (£0.069m in 2019/2020).

The future lease payments due under non-cancellable leases in future years are:

<u>31 March</u> <u>2020</u> £000s		<u>31 March</u> <u>2021</u> £000s
69 204 2,371	Not later than one year Later than one year and not later than five years Later than five years	118 251 2,321
2,644		2,690

#### Authority as a Lessor

The Council leases a number of properties to third parties under operating lease agreements. The assets leased include shops, offices, land and other commercial properties. These property leases are for economic development purposes to provide suitable affordable accommodation for local businesses. During 2020/2021 lease rentals received from these operating lease agreements totalled £5.222m (£5.325m in 2019/2020).

The future lease payments receivable under non-cancellable leases in future years are:

<u>31 March</u> <u>2020</u> £000s		<u>31 March</u> <u>2021</u> £000s
5,109 15,884 277,642	Not later than one year Later than one year and not later than five years Later than five years	5,030 15,690 277,294
298,635		298,014

# 47 **FINANCE LEASES**

#### Authority as Lessee

The Council has acquired a number of administrative buildings under finance leases.

The assets acquired under these leases are carried as Property, Plant and Equipment in the Balance Sheet at the following net amounts:

<u>31 March</u> <u>2020</u> £000s		<u>31 March</u> <u>2021</u> £000s
2,204	Other Land and Buildings	2,017
2,204		2,017

The Authority is committed to making minimum payments under these leases comprising settlement of the long-term liability for the interest in the property acquired by the Authority and finance costs that will be payable by the Authority in future years while the liability remains outstanding. The minimum lease payments are made up of the following amounts:

<u>31 March</u> <u>2020</u> £000s		<u>31 March</u> <u>2021</u> £000s
	Finance lease liabilities (net present value of minimum lease payments):	
166 3,345	<ul><li>Current</li><li>Non-current</li></ul>	183 3,162
2,147	Finance costs payable in future years	1,833
5,658	Minimum lease payments	5,178

The minimum lease payments will be payable over the following periods:

	Minimum Lea	se Payments	Finance Lea	se Liabilities
	<u>31 March</u> <u>2020</u> £000s	<u>31 March</u> <u>2021</u> £000s	<u>31 March</u> <u>2020</u> £000s	<u>31 March</u> <u>2021</u> £000s
Not later than one year	480	480	166	183
Later than one year and not later than five years	1,920	1,920	853	942
Later than five years	3,257	2,777	2,491	2,220
	5,657	5,177	3,510	3,345

The minimum lease payments do not include rents that are contingent on events taking place after the lease was entered into, such as adjustments following rent reviews. In 2020/2021 £0.020m contingent rents were payable by the Authority (£0.020m were paid in 2019/2020).

# Authority as Lessor

The Authority did not lease out any properties on finance leases in 2020/2021 (none in 2019/20).

# 48 PFI AGREEMENT / SERVICE CONCESSION

# Crosby Leisure Centre

On 18 September 2001, the Council entered into an agreement under a Private Finance Initiative with Waterfront Leisure (Crosby) Limited for the provision and operation of a leisure centre in Crosby. Under the terms of the agreement Waterfront Leisure constructed the centre and will operate it for a period of 25 years in accordance with the Council's specification. The contractor has the obligation to maintain the building to a minimum acceptable condition and to procure and maintain the plant and equipment needed to operate the leisure centre. The building and any plant and equipment installed will be transferred to the Council at the end of the 25-year contract for nil consideration. The Council only has the right to terminate the contract if it pays within three months:

- 1. the senior cost;
- 2. any redundancy payments of the contractor that have been reasonably incurred;
- 3. all amounts shown in the base financial model as payable by the contractor from the termination date.

# Payments

The Council will pay an annual unitary charge for the serviced facility. At the start of the contract it was estimated this would total £23.860m over the life of the concession period (25 years). The figure is subject to inflationary increases with potential reductions should the service provided fall below specified standards. The charge is also eligible for government grant. The centre was opened on 17 February 2003. Payments to the contractor in 2020/2021 were £1.607m (£1.282m in 2019/2020) with government grants of £0.561m received in the year (£0.561m in 2019/2020).

The outstanding commitments (Unitary Payments) due to be made to Waterfront Leisure (Crosby) Limited each year until the end of the contract in 2028 are required to be brought in to the Comprehensive Income and Expenditure Statement. In addition to this unitary payment, Waterfront Leisure generates income through the provision of goods and services, which has enabled a lower unitary payment charge.

The table below shows the outstanding commitment for the PFI contract and has been split between the key elements. It should be noted that the outstanding commitment has been inflated using the inflationary factors included within the original contract.

Commitments under PFI Contract	Reimbursement of Capital	Interest	Service
	Expenditure		Charge
	£000s	£000s	£000s
Contract Payments in 2021/2022	214	649	771
Contract Payments between 2022/2023 and 2025/2026	1,075	2,374	3,365
Contract Payments between 2026/2027 and 2027/2028	783	1,001	1,796

# Liabilities

Although the payments made to the contractor are described as unitary payments, they have been calculated to compensate the contractor for the fair value of the services they provide, the capital expenditure incurred and interest payable whilst the capital expenditure remains to be reimbursed. The liability outstanding to pay the liability to the contractor for capital expenditure incurred is as follows:

2019/2020 £000s		2020/2021 £000s
-2,468	Balance outstanding at start of year	-2,279
189	Payments during the year	207
-2,279	Balance outstanding at the year-end	-2,072

# Property Plant and Equipment

The assets used to provide services at Crosby Leisure Centre are recognised on the Council's Balance Sheet. The following table shows the value of assets held under Crosby Leisure Centre PFI scheme at each Balance Sheet date and an analysis of the movement in those values:

2019/2020 £000s	Other Land & Buildings: PFI Assets	<u>2020/2021</u> £000s		
20003	Cost or Valuation	20003		
0.047		0.000		
	Opening Balance at 1 April	9,680		
33	Additions	0		
0	Revaluations	0		
9,680	9,680 Closing Balance at 31 March			
	Depreciation and Impairments			
-537	-537 Opening Balance at 1 April			
-276	-276 Depreciation Charge			
	Revaluations	0		
-813	Closing Balance at 31 March	-1,090		

2019/2020 £000s	Other Land & Buildings: PFI Assets	2020/2021 £000s
	Balance Sheet Amount	
	Opening Balance at 1 April Closing Balance at 31 March	8,867 8,590

## 49 PARTICIPATION IN PENSION SCHEMES

As part of the terms and conditions of employment of its officers and other employees, the Authority offers retirement benefits. Although retirement benefits will not actually be payable until employees retire, the Authority has a commitment to make the payments that needs to be disclosed at the time that employees earn their future entitlement.

The Authority participates in three pension schemes:

#### Pension Schemes Accounted for as Defined Contribution Schemes

#### Teachers' Pension Scheme (TPS)

Teachers employed by the Authority are members of the Teachers' Pension Scheme, administered by Capita Teachers' Pensions on behalf of the Department for Education. It provides teachers with specified benefits upon their retirement, and the Authority contributes towards the costs of making contributions based on a percentage of members' pensionable salaries.

The Scheme is a multi-employer defined benefit scheme. The scheme is unfunded, and the Department for Education uses a notional fund as the basis for calculating the employers' contribution rate paid by local authorities. Valuations of the notional fund are undertaken every four years.

The scheme has approximately 11,200 participating employers and consequently the Authority is not able to identify its share of the underlying financial position and performance of the scheme with sufficient reliability for accounting purposes. For the purpose of this Statement of Accounts, it is therefore accounted for on the same basis as a defined contribution scheme. As a proportion of the total contributions into the Teachers' Pension Scheme during the year ending 31 March 2021, the Authority's own contributions equate to approximately 0.19%.

In 2020/2021, the Council paid £14.171m to Teachers' Pensions in respect of teachers' retirement benefits, representing 23.68% of teachers' pensionable pay. The figures for 2019/2020 were £12.206m and 20.73%. The increase was due to the employer rate increasing to 23.68% from 1<sup>st</sup> September 2019. Contributions of £1.190m remained payable at the year-end. The contributions due to be paid in 2021/2022 are estimated to be £14.206m.

In cases of redundancy or early retirement in the interests of the efficiency of the service, the Authority is responsible for the cost of any additional benefits awarded that are outside the terms of the teachers' scheme. In 2020/2021 these contributions amounted to £0.902m, representing 1.51% of teachers' pensionable pay. The figures for 2019/2020 were £0.984m and 1.67%.

#### NHS Pension Scheme

As a result of the transfer of responsibility for Public Health to local authorities in April 2013, a number of staff also transferred who are members of the NHS Pension Scheme, administered by NHS Pensions on behalf of the Department of Health. It provides staff with specified benefits upon their retirement, and the Authority contributes towards the costs of making contributions based on a percentage of members' pensionable salaries.

The Scheme is a multi-employer defined benefit scheme. The scheme is unfunded, and the Department of Health uses a notional fund as the basis for calculating the employers' contribution rate paid by local authorities. Valuations of the notional fund are undertaken every four years.

The scheme has approximately 8,300 participating employers and consequently the Authority is not able to identify its share of the underlying financial position and performance of the scheme with sufficient reliability for accounting purposes. For the purpose of this Statement of Accounts, it is therefore accounted for on the same basis as a defined contribution scheme. As a proportion of the total contributions into the NHS Pension Scheme during 2020/2021, the Authority's own contributions equate to less than 0.001% (0.001% in 2019/2020).

In 2020/2021, the Council paid £0.026m to NHS Pensions in respect of retirement benefits, representing 16.3% of the employees' pensionable pay. The figures for 2019/2020 were £0.028m and 14.3%. Contributions of £0.002m remained payable at 31 March 2021 (£0.002m at 31 March 2020). The contributions due to be paid in 2021/2022 are estimated to be £0.026m.

#### **Defined Benefit Schemes**

#### Local Government Pension Scheme (LGPS)

All employees not eligible to join the Teachers' Pension Scheme or the NHS Pension Scheme are, subject to certain qualifying criteria, eligible to join the Local Government Pension Scheme. Wirral Metropolitan Borough Council acts as the administering authority of the LGPS as lead authority for the Merseyside councils' scheme, the Merseyside Pension Fund (MPF). This is a funded defined benefit final salary scheme (career average revalued earnings scheme from 1 April 2014), meaning that the Authority and employees pay contributions into the fund, calculated at a level intended to balance the pension liabilities with investment assets.

In 2020/2021, the Council paid £18.428m to the MPF in respect of retirement benefits, representing 17.14% of employees' pensionable pay. The figures for 2019/2020 were £16.772m and 16.09%. Contributions of £0.843m remained payable at 31 March 2021 (£1.557m at 31 March 2020).

In cases of redundancy or early retirement in the interests of the efficiency of the service, the cost of any added years awarded is borne by the Council and not the Local Government Pension Scheme. In 2020/2021 these contributions amounted to  $\pounds$ 1.351m representing 1.26% of pensionable pay. The figures for 2019/2020 were £1.369m and 1.31%.

The principal risks of the scheme to the Authority are the longevity assumptions, statutory changes to the scheme, structural changes to the scheme (i.e. large-scale withdrawals from the scheme), changes to inflation, bond yields and the performance of the equity investments held by the scheme. These are mitigated to a certain extent by the statutory requirements to charge the General Fund the amounts required by statute, as described in the accounting policies note.

#### Transactions Relating to Post-Employment Benefits

The cost of retirement benefits is recognised in the Cost of Services when they are earned by employees, rather than when the benefits are eventually paid as pensions. However, the charge we are required to make against Council Tax is based on the cash payable in the year, so the real cost of retirement benefits are reversed out of the General Fund via the Movement in Reserves Statement.

The following transactions have been made in the Comprehensive Income and Expenditure Statement and the General Fund Balance via the Movement in Reserves Statement during the year:

	<u>2019/2020</u>		Comprehensive Income and Expenditure	<u>2020</u>	/2021
	LGPS	TPS	<u>Statement</u>	LGPS	TPS
		Unfunded			Unfunded
		Liabilities			Liabilities
	£000s	£000s		£000s	£000s
			Cost of Services:		
	36,018	0	Current Service Cost	33,333	0
	557	0	Curtailment Cost	153	0
	521	0	Administration Expenses	538	0
	0	0	Effect of Settlements	0	0
	5,477	0	Past Service Cost	11	0
		×	Financing and Investment Income and Expenditure:		
	10,764	194	Net Interest Cost	8,373	154
L					
	53,337	194	Total Post Employment Benefit Charged to the	42,408	154
			Surplus or Deficit on the Provision of Services		
	-97,324	-952	Re-measurement of the Net Defined Benefit Liability	47,862	210
	-43,987	-758	Total Post Employment Benefit Charged to the	90,270	364
			Comprehensive Income and Expenditure Statement		

2019	/2020	Movement in Reserves Statement	2020	/2021
LGPS	TPS		LGPS	TPS
	Unfunded			Unfunded
	Liabilities			Liabilities
£000s	£000s		£000s	£000s
-53,337	-194	Reversal of net charges made to the Deficit for the Provision of Services for post-employment benefits in accordance with the Code	-42,408	-154
		Actual amount charged against the General Fund for pensions in the year:		
18,141	984	<ul><li>employers' contributions payable to the scheme</li><li>retirement benefits payable direct to pensioners</li></ul>	20,712	902

# Assets and Liabilities in Relation to Retirement Benefits

Pensions Assets and Liabilities Recognised in the Balance Sheet

The amount included in the Balance Sheet arising from the Authority's obligation in respect of its defined benefit plans is as follows:

2019/2020			2020/2021	
LGPS	TPS Unfunded		LGPS	TPS Unfunded
£000s	Liabilities £000s		£000s	Liabilities £000s
-1,302,339	-6,854	Present Value of the Defined Benefit Obligation	-1,513,855	-6,316
906,841	0	Fair Value of Plan Assets	1,048,799	0
-395,498	-6,854	Net Liability arising from defined benefit obligation	-465,056	-6,316

# Reconciliation of Present Value of the Scheme Liabilities (Defined Benefit Obligation)

<u>2019/</u>	2020		<u>2020/</u>	2021
LGPS	TPS		LGPS	TPS
	Unfunded			Unfunded
	Liabilities			Liabilities
£000s	£000s		£000s	£000s
1,402,273	8,596	Opening Balance at 1 April	1,302,339	6,854
			, ,	,
36,018	0	Current Service Cost	33,333	0
33,280	194	Interest Cost on Pension Liabilities	30,900	154
6,594	0	Contributions from scheme participants	6,784	0
,		Remeasurement Gains (-) and Losses:	,	
-82,818	-710	- Actuarial Gains / Losses arising from	0	0
,		changes in demographic assumptions		
-27,896	-94	- Actuarial Gains / Losses arising from	203,173	312
,		changes in financial assumptions	,	
-33,420	-148	- Experience Gains / Losses	-26,280	-102
-37,726	-984	Benefits paid	-36,558	-902
557	0	Curtailment Cost	153	0
0	0	Settlements	0	0
5,477	0	Past Service Cost	11	0
1,302,339	6,854	Closing Balance at 31 March	1,513,855	6,316

# Reconciliation of the Movements in the Fair Value of the Scheme (Plan) Assets

2019/	2020		<u>2020</u> /	<u>2021</u>		
LGPS	TPS		LGPS	TPS		
	Unfunded			Unfunded		
	Liabilities			Liabilities		
£000s	£000s		£000s	£000s		
044.047	0	On anime Delance at 4 Annil	000 044	0		
944,647	0	Opening Balance at 1 April	906,841	0		
22,516	0	Interest Income	22,517	0		
,0 : 0	Ū	Remeasurement Gains / Losses (-):	,• · · ·	· ·		
-46,810	0	- The return on plan assets, excluding the	129,031	0		
		amount included in the net operating expense				
18,141	984	Contributions from Employer	20,712	902		
6,594	0	Contributions from Employees into the Scheme	6,784	0		
-37,726	-984	Benefits paid	-36,558	-902		
-521	0	Administration Expenses	-538	0		
000 044	0	Clasing Delense et 21 March	1 0 4 0 7 0 0	0		
906,841	0	Closing Balance at 31 March	1,048,799	0		
		n Oshama Assata Osmaisad				
Local Government Pension Scheme Assets Comprised:						

2019/	2020		2020/	2021
Quoted	Unquoted		Quoted	Unquoted
£000s	£000s		£000s	£000s
13,971	0	Cash and Cash Equivalents	23,580	0
			•	
		Equities:		
124,478	18,568	- UK	161,292	21,174
205,923	90,456	- Global	249,554	109,760
330,401	109,024		410,846	130,934
		Bonds:		
15,981	0	- UK Government	13,500	0
40,279	0	- UK Corporate	34,920	0
70,087	0	- UK Index Linked	83,160	0
0	0	- Overseas Corporate	5,670	0
0	0	- Derivative Contracts	-3,510	0
126,347	0		133,740	0
		Property:		
0	53,808	- UK Direct Property	0	50,559
2,388	15,850	- Property Managed (UK)	1,945	18,581
0	24,100	<ul> <li>Property Managed (Global)</li> </ul>	0	23,875
2,388	93,758		1,945	93,015
		Alternatives:		
111	11,626	- Private Equity (UK)	0	20,310
0	59,902	- Private Equity (Global)	0	57,689
2,245	14,641	- Other Alternatives (UK)	1,837	5,834
3,709	24,694	- Other Alternatives (Global)	0	39,756
1,690	35,072	- Infrastructure (UK)	1,404	38,351
0	29,895	- Infrastructure (Global)	0	29,817
2,483	22,060	- Opportunities (UK)	324	20,850
859	21,965	- Opportunities (Global)	1,512	37,055
11,097	219,855		5,077	249,662
484,204	422,637	Total Assets (Quoted / Unquoted)	575,188	473,611
707,204	722,037	Total Assets (whoten / Unquoten)	575,100	J,011
	906,841	Total Assets		1,048,799

## Basis for Estimating Assets and Liabilities

Liabilities have been assessed on an actuarial basis using the projected unit credit method, an estimate of the pensions that will be payable in future years dependent upon assumptions about mortality rates, salary levels etc. Both the Local Government Pension Scheme and Teachers' Pension Scheme Unfunded Liabilities have been estimated by Mercer Human Resource Consulting, an independent firm of actuaries, estimates being based on the latest full actuarial valuation of the scheme as at 31 March 2019.

The principal assumptions used by the actuary have been:

2019/2020		2020/2021
	Martality accumptions (years)	
	Mortality assumptions (years):	
	Local Government Pension Scheme:	
20.9	Longevity at 65 for current pensioners: Men	21.0
24.0	Longevity at 65 for current pensioners: Women	24.1
22.5	Longevity at 65 for future pensioners: Men	22.6
25.9	Longevity at 65 for future pensioners: Women	26.0
	Teachers' Pension Scheme Unfunded Liabilities:	
20.9	Longevity at 65 for current pensioners – aged 65: Men	21.0
24.0	Longevity at 65 for current pensioners – aged 65: Women	24.1
12.5	Longevity at 65 for current pensioners – aged 75: Men	12.5
14.9	Longevity at 65 for current pensioners – aged 75: Women	15.0
	Other assumptions	
2.1%	Rate of Inflation - CPI	2.7%
3.6%	Rate of increase in salaries	4.2%
2.2%	Rate of increase in pensions	2.8%
2.4%	Rate for discounting scheme liabilities (LGPS)	2.1%
2.4%	Rate for discounting scheme liabilities (TPS Unfunded Liabilities)	2.1%

The estimation of the defined benefit obligations is sensitive to the actuarial assumptions set out in the table above. The sensitivity analyses below have been determined based on reasonably possible changes of the assumptions occurring at the end of the reporting period and assumes for each change that the assumption analysed changes while all the other assumptions remain constant. The assumptions for longevity, for example, assume that life expectancy increases for men and women. In practice, this is unlikely to occur, and changes in some of the assumptions are interrelated. The estimations in the sensitivity analysis have followed the accounting policies of the scheme, i.e. on an actuarial basis using the projected unit cost method. The methods and types of assumptions used in preparing the sensitivity analysis below did not change from those used in the previous period.

	Impact on the Defined Benefit Obligation in the Scheme	
	Increase in Assumption	Decrease in Assumption
	£000s	£000s
Local Government Pension Scheme Longevity (increase or decrease in 1 year)	46,593	-46,593
Rate of Inflation (increase or decrease by 0.1%)	24,427	-24,427
Rate of Increase in Salaries (increase or decrease by 0.1%)	2,963	-2,963
Rate of Increase in Pensions (increase or decrease by 0.1%)	24,427	-24,427
Rate for Discounting Scheme Liabilities (increase or decrease by 0.1%)	-24,039	24,039
Investment Returns (increase or decrease by 1%)	-10,806	10,806
Teachers' Additional Unfunded Pensions Longevity (increase or decrease in 1 year)	376	-376
Rate of Inflation (increase or decrease by 0.1%)	37	-37
Rate for Discounting Scheme Liabilities (increase or decrease by 0.1%)	-34	34

#### Impact on the Authority's Cash Flows

The objectives of the Local Government Pension Scheme are to keep employers' contributions at as constant a rate as possible. The Council has agreed a strategy with the scheme's actuary to achieve a funding level of 100% over the next 16 years. Funding levels are monitored on an annual basis. The most recent triennial valuation took place on 31 March 2019 and has set contributions levels for 2020/2021 to 2022/2023.

The total payments expected to be made to the local government pension scheme by the Council in the year to 31 March 2022 is £20.059m.

The total payments expected to be made by the Council to former teachers receiving additional unfunded pensions in the year to 31 March 2022 is £0.902m.

The weighted average duration of the defined benefit obligation for Local Government Pension Scheme members is 16 years in 2020/2021 (16 years in 2019/2020). The weighted average duration for former teachers receiving additional unfunded pensions is 6 years in 2020/2021 (6 years in 2019/2020).

## 50 CONTINGENT LIABILITIES

# <u>Collateral warranty by the Council in favour of the Security Trustee (Prudential Trustee Company Limited)</u>

The Council has given a number of warranties for up to 35 years in respect of environmental pollution, statements, title, encumbrances, planning matters, statutory obligations, adverse orders, tenancies, information and statistics supplied, sales off, disputes and litigation, rights of entry to maintain and repair, absence of adverse replies, electricity sub-stations and shop leases, leasehold property, wayleaves, telecommunications and works undertaken.

In addition, the following specific warranties have been given from the date of transfer (30 October 2006):

- Unlimited warranty for up to 35 years in respect of vires claims
- Warranty for up to 20 years in respect of claims in relation to asbestos, except that this shall not apply in respect of the first £10,685,780 of costs and expenses incurred in aggregate on asbestos works.

In aggregate, the value of these warranties is limited to £100,500,000 plus any costs associated with interest and loan breakage costs due under the One Vision Loan Agreement.

#### Collateral warranty by the Council in favour of One Vision Housing Limited

The Council has given a number of warranties for up to 17 years in respect of statements, title, encumbrances, planning matters, statutory obligations, adverse orders, tenancies, information and statistics supplied, sales off, disputes and litigation, rights of entry to maintain and repair, absence of adverse replies, electricity sub-stations and shop leases, leasehold property, wayleaves, telecommunications and works undertaken.

In addition, the following specific warranties have been given from the date of transfer (30 October 2006):

- Warranty not exceeding £100,500,000 for up to 20 years in respect of environmental pollution.
- Warranty for up to 20 years in respect of claims in relation to asbestos, except that this shall not apply in respect of the first £8,439,750 of costs and expenses incurred in aggregate on asbestos works.
- Unlimited warranty for up to 17 years in respect of vires claims.

<u>Contamination Costs</u>: During 2011/2012, it was identified there was a site in the Borough that was contaminated and there would be significant costs associated with clearing the contamination. Sefton has an Earmarked Reserve of £1.432m to cover potential costs associated with clearing the contamination. There is a potential further liability if the costs of clearing the contamination are greater than currently envisaged.

<u>Merseyside Pension Fund</u> - <u>Contractor Admission Bodies</u>: The Council provides guarantees for any potential unfunded liabilities on the Merseyside Pension Fund for Sefton New Directions Limited and Agilisys Limited. The most recently notified value of the guarantees was nil for Sefton New Directions Limited and £1.077m for Agilisys Limited. The values are highly dependent on market conditions at the time of the valuation and can vary significantly between valuations.

# 51 CONTINGENT ASSETS

<u>Receipts from Former Council House Sales</u>: The Council agreed to share any proceeds of former council house sales if they were subsequently sold by One Vision Housing Limited. The arrangement lasts until 31 March 2037 and the amount received will depend on the number of sales each year.

<u>VAT Sharing Arrangement</u>: As part of the voluntary stock transfer an agreement was reached with One Vision Housing Limited to share their VAT that they can claim from HM Revenue and Customs. This arrangement is unique to councils and registered social landlords upon transfer. This arrangement was due to end on 30 October 2016 but has now been extended until 2027. Sefton's share of reclaimable VAT is estimated to be in the region of £1.2m until the end of the arrangement.

## 52 FINANCIAL INSTRUMENTS

A financial instrument is any contract that gives rise to a financial asset of one entity and a financial liability of another. Typical financial instruments include trade creditors and borrowings (liabilities) and investments and trade debtors (assets).

Financial Instruments in so far as the Authority is concerned relate to investments, cash and cash equivalents, loans receivable, borrowings, trade creditors and debtors.

The following categories of financial instrument are carried in the Balance Sheet:

		A		
FINANCIAL ASSETS	Long	Term	Cur	rent
	31/03/2020	31/03/2021	31/03/2020	31/03/2021
	£000s	£000s	£000s	£000s
Fair Value through Profit or Loss				
Investments	5,541	6,502	99	163
Amortised Cost				
Debtors	4,806	5,207	38,829	41,877
Cash and cash equivalents	0	0	38,988	66,410
Total Financial Assets	10,347	11,709	77,916	108,450
Non-financial assets - Debtors	0	0	10,302	7,741
Total	10,347	11,709	88,218	116,191

FINANCIAL LIABILITIES	Long	Long Term		Current	
	31/03/2020	31/03/2021	31/03/2020	31/03/2021	
	£000s	£000s	£000s	£000s	
Amortised Cost					
Borrowing	149,153	167,225	16,617	21,567	
Creditors	0	0	41,868	60,100	
Service Concessions and Finance Lease Liabilities	8,357	7,415	918	942	
Total Financial Liabilities	157,510	174,640	59,403	82,609	

#### Designated to fair value through profit and loss and statutory override

The Council holds a £5m pooled investment in a property fund. As a result of the change in accounting standards for 2018/2019, under IFRS 9, this investment had been reclassified as Fair Value through Profit and Loss. To avoid any impact on the General Fund balance, the Ministry of Housing, Communities and Local Government have agreed a temporary override to allow English Local Authorities time to adjust their portfolio of all pooled investments. This override commences on the 1st April 2018 and lasts for five years. The Council will use the statutory override to account for any changes in the fair value on its pooled investments.

# Items of income, expense, gains or losses

The gains and losses recognised in the Comprehensive Income and Expenditure Statement in relation to the above financial instruments are made up as follows:

	31 March 2021			
	Surplus or Deficit on the Provision of Services £000s	Other Comprehensive Income and Expenditure £000s	Total £000s	
Net Gains/ Losses on:		<u>^</u>		
Financial assets measured at fair value through profit or loss	-38	0	-38	
Total net gains/ losses (-)	-38	0	-38	
Interest Revenue				
Financial assets measured at fair value through profit or loss	431	0	431	
Total Interest Revenue	431	0	431	
Interest Expense	-8,066	0	-8,066	

Comparative figures for the previous financial year are made up as follows:

		31 March 2020	
	Surplus or Deficit on the Provision of Services £000s	Other Comprehensive Income and Expenditure £000s	Total £000s
Net Gains/ Losses on:			
Financial assets measured at fair value through profit or loss	-201	0	-201
Total net gains/ losses (-)	-201	0	-201
Interest Revenue			
Financial assets measured at fair value through profit or loss	484	0	484
Total Interest Revenue	283	0	283
Interest Expense	-6,635	0	-6,635

# Fair Value of Assets and Liabilities.

The Churches and Charities Local Authority LAMIT Property Fund asset is measured in the balance sheet (Long Term Investments) at fair value on a recurring basis.

Recurring Fair Value	Input level in	Valuation technique used to	31 March	31 March
Measurements	Fair Value	measure Fair Value	2020	2021
	<u>Hierarchy</u>		£000s	£000s
Financial Instruments - CCLA	Level 1	Unadjusted quoted prices in active markets for identical shares	5,414	5,376

The Fair Values of Financial Assets and Liabilities that are not measured at Fair Value but require a Fair Value disclosure.

Financial liabilities and financial assets represented by loans and debtors are carried in the Balance Sheet at amortised cost. Their fair value can be assessed by calculating the present value of the cash flows that will take place over the remaining term of the instruments (Level 2 Input – inputs other than quoted prices that are observable for the financial asset/ liability). We have used the following assumptions:

- The discount rate used in the net present value calculation is equal to the current rate in relation to the same instrument from a comparable lender. This rate will be the rate applicable in the market on the date of valuation (31<sup>st</sup> March 2021), for an instrument of the same duration.
- For PWLB debt the new borrowing rate has been used, as opposed to the premature repayment rate.

The fair value calculation has been based on the comparable new borrowing / deposit rate for the same financial instruments from a comparable lender. A consistent approach has been applied to assets and liabilities.

The purpose of the fair value valuation is to allow evaluation quantitatively of the Authority's financial position and performance with regard to each class of financial instrument, and also to indicate the extent of the Authority's risk exposure arising as a result of these transactions. The fair value also indicates the cost / benefits to the Council of retaining fixed interest borrowings and investments to maturity.

The fair values calculated are as follows:

FINANCIAL	31 Marc	ch 2020	31 Marc	ch 2021
LIABILITIES	Carrying amount	Fair value	Carrying amount	Fair value
	£000s	£000s	£000s	£000s
Financial Liabilities				
held at amortised				
<u>cost</u>				
Borrowing-PWLB	163,735	188,081	186,770	220,831
Borrowing-Other	2,035	2,035	2,022	2,022
Short-term Creditors	41,868	41,868	60,100	60,100
PFI and finance lease	9,275	9,275	8,357	8,357
liabilities				
Total	216,913	241,259	257,249	291,310

The fair value is more than the carrying amount because the Authority's portfolio of loans includes a number of fixed rate loans where the interest rate payable is higher than the rates available for similar loans at the Balance Sheet date. This commitment to pay interest above the current market rate increases the amount that the Authority would have to pay if the lender requested or agreed to early repayment of the loan.

FINANCIAL ASSETS	31 March 2020		31 March 2021	
	Carrying amount £000s	Fair value £000s	Carrying amount £000s	Fair value £000s
Investments Cash and Cash Equivalents Short-term Debtors Long-term Debtors	99 38,988 38,829 4,806	99 38,988 38,829 4,806	163 66,410 41,877 5,207	163 66,410 41,877 5,207
Total	82,722	82,722	113,657	113,657

No fixed rate investments were held at the Balance Sheet date therefore, the fair value is the same as the carrying amount as all investments are at current market rates.

Short term debtors and creditors are carried at cost as this is a fair approximation of the value.

# 53 NATURE AND EXTENT OF RISKS ARISING FROM FINANCIAL INSTRUMENTS

The Authority is required to disclose information, which enables the user of these statements of accounts to evaluate the nature and extent of any risk arising from Financial Instruments.

The Authority's activities expose it to a variety of financial risks:

- i) Credit risk the possibility that other parties may fail to pay amounts due to the Authority;
- ii) Liquidity risk the possibility that the Authority may not have funds available to meet its commitments to make payments;
- iii) Market risk the possibility that financial loss may arise for the Authority as a result of changes in such measures as interest rates or stock market movements.

The Treasury Management Policy and Strategy documents approved by Council annually seek to limit the risk of potential adverse effects on resources available to fund services arising due to the impact of unpredictable movements in the financial markets on treasury management activity undertaken by the in-house team.

#### Credit Risk

The main element of credit risk the Authority is exposed to arises from deposits with banks, building societies and money market funds, as well as credit exposures to the Authority's customers.

This risk is managed through the Authority's Treasury Management Policy and Strategy documents approved by Council annually. These documents set out the limits in terms of value and duration over which investment can be made with the various Banks and Building Societies included on the Authority's Counter Party lending list. This counter party list is made up of the institutions that have been rated using the Fitch scoring methodologies and any changes to the institutions rating that result in a non-compliance with the minimum criteria will see the institution taken off the counter party list.

Credit rating agencies such as Fitch rate institutions depending upon:

- Long term ability to meet all of their most senior financial obligations on a timely basis
- Short term ability to meet financial obligations within a relatively short time period
- Viability rating attempts to assess how a bank would be viewed if it was entirely independent of any external support
- Sovereign rating reflects the strength of a country's economy, and hence the ability of a country's Government to support its financial institutions.

Financial Asset Category	Criteria	Maximum Investment
Deposits with banks	Sovereign rating: AA+ Short Term: F1+ Long Term: A- Individual rating: C Support: 2 Active in sterling markets	£25m (the Authority currently operates an operational limit of £15m)
Deposits with building societies	Short Term: F1 (Fitch) / P-1 (Moody) Active in sterling markets Minimum total assets: £2,000m	£25m (the Authority currently operates an operational limit of £15m)
Deposits with money market funds	Sovereign rating: AAA	£15m

The credit criteria in respect of Financial Assets held by the Authority is as detailed below:

The above table demonstrates that the Authority will only invest in institutions that have the highest credit rating scores. For Banks, a risk score of F1+ (exceptionally strong credit quality), A- (High credit quality - low credit risk and very strong capacity to pay financial commitments), Building Societies that have a risk score of F1 (highest credit quality), P-1 (low risk) and Money Market Funds rating of AAA (highest credit quality).

The following analysis summarises the Authority's potential maximum exposure to credit risk at the balance sheet date. The figures represent the actual investment made and, based on experience of default and uncollectability over the last 15 financial years, adjusted to reflect current market conditions:

Estimated maximum exposure at 31/03/20		Amount at 31/03/21	Historical experience of default	Historical experience adjusted for market conditions at 31/03/20	Estimated maximum exposure to default & uncollectability at 31/03/21
£000s		£000s A		С	£000s (A x C)
0 0 0 696	Deposits with Banks Deposits with Money Market Deposits Other Customers	0 65,266 0 22,193	0 0 3.29%	0 0 3.29%	0 0 730
696					730

The Authority has no history of non-repayment of investments. There were no instances of counterparties failing to meet contractual obligations in relation to deposits during the financial year, and whilst no guarantee can be given against default, the Authority does not expect any losses from non-performance by any of its counterparties in relation to deposits.

The Authority also reduces its exposure of credit risk by limiting the number of investments with a maturity period of between 1 and 5 years to a maximum of 40% of our total investments. This ensures that the Authority does not tie up all its funds for a long period of time, increasing the risk of a bank running into financial problems.

As mentioned previously, the Authority has changed its investment policy with banks and when investing in banks it now only invests with extremely highly rated ones (with a Sovereign rating: AA+) that are backed by the Government in which the bank is situated. The Authority currently has no investments with banks. The Council does have an investment with the Churches & Charities Local Authority LAMIT Property Fund (CCLA) – this investment is an accordance with the Council's Treasury Management Policy.

The profile of investments by country is shown below:

	Total Investments at 31 March 2020 £000s	Total Investments at 31 March 2021 £000s
United Kingdom Banks Other: CCLA	0 5,414 5,414	0 5,376 5,376

Although the Authority does not generally allow credit for customers, £18.088m of the £22.193m balance is past its due date for payment. The total debt amount can be analysed by age as follows:

	31 March 2020 £000s	31 March 2021 £000s
Loss than three months		
Less than three months Three months to one year	12,484 3,605	9,841 5,748
More than one year	5,076 21,165	6,604 22,193

A provision for bad debts relating to customers exists which totals £2.955m at 31 March 2021 (£2.681m at 31 March 2020). This provision relates to a wide variety of assets of which none are individually significant. The provision was increased by £0.319m in 2020/2021 (£0.421m in 2019/2020) and £0.045m was written-off during the year (£0.012m in 2019/2020).

Of this debt £5.048m is secured against properties at 31 March 2021 (£4.635m as at 31 March 2020). These properties are held as collateral but cannot be pledged or resold unless the owner defaults.

# Liquidity Risk

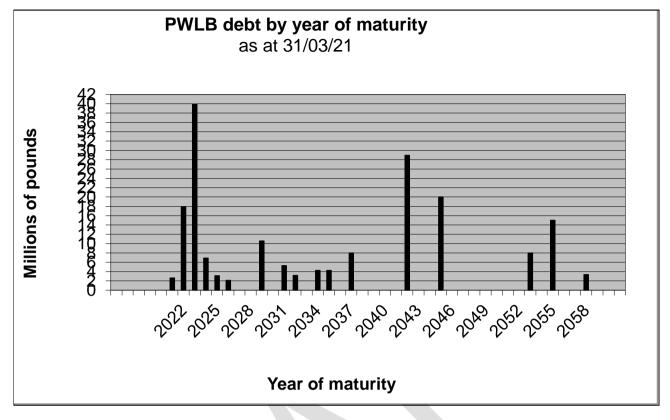
The Authority has a comprehensive cash flow management system that seeks to ensure that cash is available as needed. If unexpected movements happen, the Authority has ready access to borrowings from the Public Works Loans Board (PWLB) and Money Markets as a result of the annual Treasury Management Policy and Strategy documents approved by Council. The authority has set an affordable borrowing limit that reflects its underlying need to borrow for a capital purpose, and this includes an allowance for exceptional cash flow movements. There is thus no significant risk that the Authority will be unable to raise finance to meet its commitments.

The risk for the Authority is that it will need to replace its borrowings at a time when interest rates are unfavourable, leading to additional ongoing financing costs. The strategy for the Council is to ensure that by careful planning of the repayment date for new and replacement loans, and (when economic to do so) the restructuring of debt, the maturity profile of its fixed rate loans do not exceed or fall below the limits for the periods set out below. These limits also ensure that the Authority does not have significant amounts of variable borrowing in the long term, exposing itself to major movements in interest rates. Analyses of the Council's debt by type and maturity are shown in the following tables.

Without Interest <u>31 March</u> <u>2020</u> £000s	<u>With</u> Interest Due <u>31 March</u> <u>2020</u> £000s	Analysis of Loans by Type:	Range of Interest Rates Payable (%)	<u>Without</u> Interest <u>31 March</u> <u>2021</u> £000s	<u>With</u> Interest Due <u>31 March</u> <u>2021</u> <u>£000s</u>
163,736 0 16	255,685 0 16	Public Works Loan Board Money Market Individuals	0.00 - 0.00	186,770 0 16	273,518 0 16
0 2,018	0 2,018	Other Local Authorities Other	0.00 - 0.00	0 2,006	0 2,006
165,770	257,719	Total		188,792	275,54

Without Interest 31 March 2020 £000s	<u>With</u> Interest Due <u>31 March</u> <u>2020</u> £000s	Analysis of Loans by Maturity:	Without Interest <u>31 March</u> <u>2021</u> £000s	With Interest Due <u>31 March</u> <u>2021</u> <u>£000s</u>
16,617 3,708 31,658 24,006 19,479 18,226 25,698 0 8,000 18,358 0 20	22,858 9,739 46,653 43,388 34,117 28,638 34,144 5,608 13,062 19,491 0 20	Maturing within one year Maturing in 1-2 years Maturing in 2-5 years Maturing in 5-10 years Maturing in 10-15 years Maturing in 15-20 years Maturing in 20-25 years Maturing in 25-30 years Maturing in 30-35 years Maturing in 35-40 years Maturing in 40-45 years Maturing in more than 45 years	21,587 33,511 24,211 23,861 15,747 22,496 0 23,000 3,358 0 0	28,242 39,676 37,544 39,628 37,555 25,535 30,320 5,608 27,698 3,734 0 0
165,770	257,719	Total	188,792	275,540

The Analysis of Loans by Maturity shows the total of loans that are due to be repaid within one year (shown as Short-Term Borrowing on the Balance Sheet) and those due to be repaid in more than one year (shown as Long-Term Borrowing on the Balance Sheet).



The maturity profile of the Council's PWLB debt only is shown in the following chart.

All trade and other creditors are due to be repaid within one year.

#### Market Risk

#### a) Foreign Exchange Risk

The Authority has no financial assets or liabilities denominated in foreign currencies, and thus has no exposure to loss arising from movements in exchange rates.

# b) Price Risk

Price risk arises on financial assets because of changes in commodity prices or equity prices. The Authority's holdings in the CCLA Local Authority Property Fund are held on the Balance Sheet at bid price. This is the expected return if the Authority decided to sell its holdings. The asset value will reflect fluctuations in Property Values and rents and are therefore exposed to risk arising from movements in the price of such assets due to changes in general economic conditions. The property fund is classified at fair value through profit ot loss, meaning that all movements in price will impact on gains and losses recognised in the surplus or deficit on the provision of services. However, for a five-year period commencing the 1<sup>st</sup> April 2018, there is a statutory override to avoid such an impact.

#### c) Interest Rate Risk

The Authority is exposed to significant risk in terms of its exposure to interest rate movements on its borrowings and investments. As an example of this, a rise in interest rate has the following effects:

- i) Borrowings at variable rates the interest expense charged to the surplus or deficit on the provision of services will rise;
- ii) Borrowings at fixed rates the fair value of the loan will fall;
- iii) Investments at variable rates the interest income credited to the surplus or deficit on the provision of services will rise;
- iv) Investments at fixed rates the fair value of the investment will fall.

Borrowings are carried at amortised cost on the Balance Sheet not fair value, and so nominal gains and losses on fixed rate borrowings would not impact on the Surplus or Deficit on the Provision of Services or Other Comprehensive Income and Expenditure. However, changes in variable rates on borrowings and investments will be posted to the Surplus or Deficit on the Provision of Services and affect the General Fund Balance.

The annual Treasury Management Policy and Strategy documents approved by Council contain a number of strategies for managing interest rate risk. To guard against the impact of adverse changes in interest rates, the maximum proportion of borrowing subject to variable interest rates is limited to 33% along with a maximum proportion of investments subject to variable rates limited to 40%.

During periods of falling interest rates, and where economic circumstances make it favourable, the Authority will look to reschedule its loans in order to limit its exposure to losses and so reduce its capital financing costs.

The in-house Treasury Management team receives professional advice and has an active strategy for assessing interest rate exposure via the use of indicators. This is used to establish and monitor the budget for capital financing costs, allowing any adverse changes to be accommodated. The monitoring of interest rate exposure assists with the decision as to whether new borrowing or investment undertaken is fixed or variable.

Based on the assessment strategy for interest rate risk if interest rates had been 1% higher with all other variables held constant on 31 March, the financial effect would be (note that the percentages quoted are for illustrative purposes only and are not an indication of the likely change):

31 March 2020 £000s		31 March 2021 £000s
275	Increase in interest receivable on variable rate investments (and resultant impact on the Surplus or Deficit on the Provision of Services)	870
-18,839	Decrease in fair value of fixed rate loans (no impact on Other Comprehensive Income and Expenditure)	-20,721
0	Increase in fair value of fixed rate investments (impact on Other Comprehensive Income and Expenditure)	0
0	Increase in fair value of financial liabilities (no impact on Other Comprehensive Income and Expenditure)	0

The impact of a 1% fall in interest rates would be as above but with the movements being reversed. The 1% variation chosen for sensitivity analysis can be treated as a flat line change, so a 5% variation will result in amounts totalling five times the amount included in the table above.

The Authority held no loans at variable rate at the Balance Sheet date so any movement in interest rates will have no effect on the Surplus or Deficit on the Provision of Services.

#### 54 STATEMENT OF SINGLE ENTITIY AND GROUP ACCOUNTING POLICIES

#### (a) <u>GOING CONCERN</u>

The provisions in the Code in respect of going concern reporting requirements reflect the economic and statutory environment in which local authorities operate. These provisions confirm that, as authorities cannot be created or dissolved without statutory prescription, they must prepare their financial statements on a going concern basis of accounting.

Local authorities carry out functions essential to the local community and are themselves revenue raising bodies (with limits on their revenue raising powers, arising only at the discretion of central government). If an authority were in financial difficulty, the prospects are thus that alternative arrangements might be made by central government either for the continuation of the services it provides or for assistance with the recovery of a deficit over more than one financial year. As a result of this, it would not therefore be appropriate for local authority financial statements to be provided on anything other than a going concern basis.

The accounts are prepared on the expectation that the services and functions of the Council are expected to continue in operational existence for the foreseeable future. Therefore, these financial statements are produced on a going concern basis.

Additionally, management have assessed cash flow modelling through to July 2022 which demonstrates the Council's ability to work within its Capital Financing Requirement and Cash management framework, with appropriate headroom (at least £6m), and identified no significant risks to liquidity within the next twelve months from the date of issue of these financial statements.

The Narrative Report sets out the significant impacts of the pandemic on the local economy and on Council finances, as well as the response structures and steps taken to manage the risks and impacts. The Council is still experiencing a reduction in income in the current year, with losses of fees and charges and Council Tax and Business Rates. The pandemic is also still resulting in the Council bearing significant extra costs, particularly in social care.

The Council has received additional grant support from Government in 2021/22 to fund a proportion of these costs, including emergency funding, and compensation for an element of losses on sales, fees and charges and council tax. It is estimated that this funding will offset a significant proportion of costs and income losses, with no residual losses currently included in the Council's budget monitoring position for the year.

Current cash and cash-equivalents of £66m at the balance sheet date have been modelled, using reasonable assumptions regarding service costs, staff costs and income, for 12 months from the final certification of these statements to July 2022, including down side scenarios for cash collection and the ongoing impact of reduction on fees and charges. The low point in liquidity is in March 2022 due to the cumulative impacts of the down-side scenarios modelled and the usual cycle of taxation collection resulting in lower cash income in February and March. The Council remains in a positive cash position for the duration of the forecast.

The Council do not plan for any borrowing to support cashflow until March 2022, and only then in the downside scenario. In line with the treasury management strategy of the Council, planned borrowing is limited to the refinancing of a loan due for repayment. The Council remains within its prudential borrowing limits with sufficient headroom should further need arise.

The Council budget and medium-term financial strategy identify savings requirements over the next three years. The Council plan to maintain the General Fund Balance above the minimum 3.5% of Council net budget as set by the Section 151 officer. There is no planned use of the Council's earmarked reserves to support the short- or medium-term budgets. However, given the pandemic is ongoing, the associated economic impact and service implications remain unclear, and there remains significant uncertainty over the final cost to the Council. Any use of these reserves to meet further unplanned or unfunded expenditure will necessitate their replenishment, and plans will be developed to do this in line with the Council's track record of achieving savings required by difficult financial decisions.

The Council recognise that Collection Fund losses from 2020/2021 can be carried forward and funded over three years in line with Government guidance.

As the cash flow modelling demonstrates that the Council will continue to have liquidity for the next 12 months, to support the continuation of service assumption, management are satisfied that there is no material uncertainty relating to going concern.

#### (b) <u>GENERAL PRINCIPLES</u>

The Statement of Accounts summarises the Council's transactions for the financial year and its position at the year end. The Council is required to prepare an Annual Statement of Accounts by the Accounts and Audit (England) Regulations 2015 in accordance with proper accounting practices. These practices are set out primarily the *Code of Practice on Local Authority Accounting in the United Kingdom 2020/2021*.

The accounting convention adopted in the Statement of Accounts is primarily historical cost, modified by the revaluation of certain categories of non-current assets and financial instruments.

#### (c) ACCRUALS OF INCOME AND EXPENDITURE

Activity is accounted for in the year that it takes place, not simply when cash payments are made or received, in particular:

- Revenue from contracts with service recipients, whether for services or the provision of goods, is
  recognised when (or as) the goods or services are transferred to the service recipient in
  accordance with the performance obligations in the contract.
- Supplies are recorded as expenditure when they are consumed where there is a gap between the date supplies are received and their consumption, they are carried as inventories on the Balance Sheet.
- Expenses in relation to services received (including services provided by employees) are recorded as expenditure when the services are received rather than when payments are made.
- Interest receivable on investments and payable on borrowings is accounted for respectively as income and expenditure on the basis of the effective interest rate for the relevant financial instrument rather than the cash flows fixed or determined by the contract.
- Where revenue and expenditure have been recognised but cash has not been received or paid, a debtor or creditor for the relevant amount is recorded in the Balance Sheet. Where debts may not be settled, the balance of debtors is written down and a charge made to revenue for the income that might not be collected.

# (d) BUSINESS IMPROVEMENT DISTRICTS

A Business Improvement District (BID) scheme applies to an area in Southport Town Centre. The scheme is funded by a BID levy paid by non-domestic ratepayers. The Authority acts as principal under the scheme, and accounts for income received and expenditure incurred (including contributions to the BID project) within the relevant services within the Comprehensive Income and Expenditure Statement.

## (e) <u>CASH AND CASH EQUIVALENTS</u>

Cash is represented by cash in hand and deposits with financial institutions repayable without penalty on notice of not more than 24 hours. Cash equivalents are investments that mature in three months or less from the date of acquisition and that are readily convertible to known amounts of cash with insignificant risk of change in value.

In the Balance Sheet and Cash Flow Statement, cash and cash equivalents are shown net of bank overdrafts that are repayable on demand and form an integral part of the Council's cash management.

# (f) CHARGES TO REVENUE FOR NON-CURRENT ASSETS

Services, support services and trading accounts are debited with the following amounts to record the cost of holding Property, Plant and Equipment and Intangible Assets during the year:

- Depreciation attributable to the assets used by the relevant service;
- Revaluation and impairment losses on assets used by the service where there are no accumulated gains in the Revaluation Reserve against which the losses can be written off; and
- Amortisation of intangible assets attributable to the service.

The Council is not required to raise council tax to fund depreciation, revaluation and impairment losses or amortisation. However, it is required to make an annual contribution from revenue towards the reduction in its overall borrowing requirement equal to an amount calculated on a prudent basis determined by the Council in accordance with statutory guidance. Depreciation, revaluation and impairment losses are therefore replaced by the contribution in the General Fund Balance (Statutory Provision for the Financing of Capital Investment) by way of an adjusting transaction with the Capital Adjustment Account in the Movement of Reserves Statement for the difference between the two.

# (g) COUNCIL TAX AND NON-DOMESTIC RATES

Sefton Council as a billing authority acts as an agent, collecting council tax and non-domestic rates (NDR) on behalf of the major preceptors (Merseyside Police and Crime Commissioner, Merseyside Fire and Rescue Service, and Liverpool City Region Combined Authority) and, as principal, collecting council tax and NDR for the Council. Billing authorities are required by statute to maintain a separate fund (i.e. the Collection Fund) for the collection and distribution of amounts due in respect of council tax and NDR. Under the legislative framework for the Collection Fund, billing authorities, major preceptors and central government share proportionately the risks and rewards that the amount of council tax and NDR collected could be less or more than predicted. Sefton is part of the Liverpool City Region Business Rate Retention Pilot scheme currently retains 99% of NDR rates, which includes the 50% that would otherwise be due to central government.

# Accounting for Council Tax and NDR

The council tax and NDR income included in the Comprehensive Income and Expenditure Statement (CIES) is the authority's share of accrued income for the year. However, regulations determine the amount of council tax and NDR that must be included in the authority's General Fund. Therefore, the difference between the income included in the CIES and the amount required by regulation to be credited to the General Fund is taken to the Collection Fund Adjustment Account and included as a reconciling item in the Movement in Reserves Statement.

The Balance Sheet includes the authority's share of the end of year balances in respect of council tax and NDR relating to arrears, impairment allowances for doubtful debts, overpayments and prepayments and appeals.

# (h) <u>EMPLOYEE BENEFITS</u>

# Benefits payable during employment

Short term employee benefits are those due to be settled within 12 months of the year end. They include such benefits as wages, salaries, paid annual leave and paid sick leave, bonuses and non-monetary benefits (e.g. cars) for current employees and are recognised as an expense for services in the year in which the employees render service for the Council. An accrual is made for the cost of holiday entitlements (or any form of leave e.g. time off in lieu), earned by employees but not taken before the year-end which employees can carry forward into the next financial year. The accrual is made at the wage and salary rates applicable in the following financial year, being the period in which the employee takes the benefit. The accrual is charged to Surplus or Deficit on the Provision of Services, but then reversed out through the Movement in Reserves Statement so that holiday entitlements are charged to revenue in the financial year to which the holiday absence occurs.

# **Termination Benefits**

Termination benefits are amounts payable as a result of a decision by the authority to terminate an officer's appointment before the normal retirement date or an officer's decision to accept voluntary redundancy in exchange for those benefits and are charged on an accruals basis to the appropriate service or, where applicable, to the Corporate Unallocated Costs line in the Comprehensive Income and Expenditure Statement at the earlier of when the Authority can no longer withdraw the offer of those benefits or when the Authority recognises costs for a restructuring.

Where termination benefits involve the enhancement of pensions, statutory provisions require the General Fund balance to be charged with the amount payable by the Authority to the pension fund or pensioner in the year, not the amount calculated according to the relevant accounting standards. In the Movement in Reserves Statement, appropriations are required to and from the Pensions Reserve to remove the notional debits and credits for pension enhancement termination benefits and replace them with debits for the cash paid to the pension fund and pensioners and any such amounts payable but unpaid at the year end.

# Post-Employment Benefits

Employees of the Council are members of three separate pension schemes:

- The Teachers' Pension Scheme administered by Capita Teachers' Pensions on behalf of the Department for Education.
- The NHS Pension Scheme administered by NHS Pensions on behalf of the Department of Health.
- Local Government Pension Scheme (Merseyside Pension Fund) administered by Wirral Metropolitan Borough Council.

These Schemes are defined benefits schemes in that they provide defined benefits to members (retirement lump sums and pensions) earned as employees working for the Council.

However, the arrangements for the Teachers' Pension Scheme and NHS Pension Scheme mean that liabilities for these benefits cannot ordinarily be identified specifically to the Council. The scheme is therefore accounted for as if it were a defined contribution scheme and no liability for future payments of benefits is recognised in the Balance Sheet. The Schools and Families - Schools line in the Comprehensive Income and Expenditure Statement is charged with the employer's contributions payable to Teachers' Pensions. The Health and Wellbeing line in the Comprehensive Income and Expenditure Statement is charged with the employer's contributions payable to NHS Pensions in the year.

# The Local Government Pension Scheme

The Local Government Scheme is accounted for as a defined benefits scheme:

- The liabilities of the Merseyside Pension Fund attributable to the Council are included in the Balance Sheet on an actuarial basis using the projected unit method i.e. an assessment of the future payments that will be made in relation to retirement benefits earned to date by employees, based on assumptions about mortality rates, employee turnover rates etc. and projections of current earnings for current employees.
- Liabilities are discounted to their present value at current prices using a discount rate based on the indicative rate of return on high quality corporate bonds (based on a weighted average of 'spot yields' on AA rated corporate bonds). The discount rate used for the year is disclosed in the Participation in Pension Schemes note.
- The assets of Merseyside Pension Fund attributable to the Council are included in the Balance Sheet at their fair value:
  - Quoted Securities current bid price,
  - Unquoted securities professional estimate,
  - Unitised securities- current bid price,
  - Property market value.
- The change in the net pensions' liability is analysed into the following components:

#### Service cost comprising:

- Current Service Cost the increase in liabilities as a result of years of service earned this year allocated in the Comprehensive Income and Expenditure Statement to the services for which the employee worked.
- Past Service Cost the increase in liabilities as a result of scheme amendment or curtailment whose effect relates to years of service earned in earlier years - debited to the Surplus or Deficit on the Provision of Services in the Comprehensive Income and Expenditure Statement as part of Corporate Unallocated Costs,
- Net Interest on the Net Defined Benefit Liability (Asset), i.e. net interest expense of the Authority - the change during the period in the net defined benefit liability (asset) that arises from the passage of time charged to the Financing and Investment Income and Expenditure line in the Comprehensive Income and Expenditure Statement – this is calculated by applying the discount rate used to measure the defined benefit obligation at the beginning of the period to the net defined benefit liability (asset) at the beginning of the period – taking into account any changes in the net defined benefit liability (asset) during the year as a result of contribution and benefit payments.

#### Remeasurements comprising:

- The Return on Plan Assets excluding amounts included in net interest on the net defined benefit liability (asset) – charged to the Pensions Reserve as Other Comprehensive Income and Expenditure.
- Actuarial Gains and Losses changes in the net pensions liability that arise because events have not coincided with assumptions made at the last actuarial valuation or because the actuaries have updated their assumptions - charged to the Pensions Reserve as Other Comprehensive Income and Expenditure.

# Contributions paid to the Merseyside Pension Fund

 Cash paid as employer's contributions to the pension fund in settlement of liabilities; not accounted for as an expense.

In relation to retirement benefits, statutory provisions require the General Fund balance to be charged with the amount payable by the Authority to the pension fund or directly to pensioners in the year, not the amount calculated according to the relevant accounting standards. In the Movement in Reserves Statement, this means that there are transfers to and from the Pensions Reserve to remove the notional debits and credits for retirement benefits and replace them with debits for the cash paid to the pension fund and pensioners and any such amounts payable but unpaid at the year end. The negative balance that arises on the Pensions Reserve therefore measures the beneficial impact on the General Fund of being required to account for retirement benefits on the basis of cash flows rather than benefits which are earned by employees.

# **Discretionary Benefits**

The Council also has restricted powers to make discretionary awards of retirement benefits in the event of early retirements. Any liabilities estimated to arise as a result of an award to any member of staff (including teachers) are accrued in the year of the decision to make the award and accounted for using the same policies as are applied to the Local Government Pension Scheme.

# (i) EVENTS AFTER THE BALANCE SHEET DATE

Events after the Balance Sheet date are those events, both favourable and unfavourable that occur between the end of the reporting period and the date when the Statement of Accounts is authorised for issue. Two types of events can be identified:

- Those that provide evidence of conditions that existed at the end of the reporting period the Statement of Accounts is **adjusted** to reflect such events.
- Those that are indicative of conditions that arose after the reporting period the Statement of Accounts is **not adjusted** to reflect such events, but where a category of events would have a material effect, disclosure is made in the notes of the nature of the events and their estimated financial effect.

Events taking place after the authorisation to issue are not reflected in the Statement of Accounts.

# (j) FAIR VALUE MEASUREMENT

The Council measures some of its assets and liabilities at fair value at the end of the reporting period. Fair value is the price that would be received to sell an asset or paid to transfer a liability at the measurement date. The fair value measurement assumes that the transaction to sell the asset or transfer the liability takes place either:

a) in the principal market for the asset or liability, or

b) in the absence of a principal market, in the most advantageous market for the asset or liability.

The Council uses external valuers to provide a valuation of its assets and liabilities in line with the highest and best use definition within the accounting standard. The highest and best use of the asset or liability being valued is considered from the perspective of a market participant.

Inputs to the valuation techniques in respect of the Council's fair value measurement of its assets and liabilities are categorised within the fair value hierarchy as follows:

Level 1 – quoted prices (unadjusted) in active markets for identical assets or liabilities that the authority can access at the measurement date.

<u>Level 2</u> – inputs other than quoted prices included within Level 1 that are observable for the asset or liability, either directly or indirectly.

Level 3 – unobservable inputs for the asset or liability.

# (k) FINANCIAL INSTRUMENTS

#### General Comment

A financial instrument is any contract that gives rise to a financial asset in one entity, and a financial liability in another. Most straight forward financial assets (debtors, bank deposits, investments etc.) and liabilities (creditors, borrowings etc) are covered by this policy.

# **Financial Liabilities**

Financial liabilities are recognised on the Balance Sheet when the authority becomes a party to the contractual provisions of a financial instrument and are initially measured at fair value and are subsequently carried at their amortised cost. Annual charges to the Financing and Investment Income and Expenditure line in the Comprehensive Income and Expenditure Statement for interest payable are based on the carrying amount of the liability, multiplied by the effective rate of interest for the investment. The effective interest rate is the rate that exactly discounts estimated future cash payments over the life of the instrument to the amount at which it was originally recognised.

For most of the borrowings that the Council has, this means that the amount presented in the Balance Sheet is the outstanding principal repayable (plus accrued interest); and interest charged to the Comprehensive Income and Expenditure Statement is the amount payable for the year according to the loan agreement.

Gains and losses on the repurchase or early settlement of borrowing are credited and debited to the Financing and Investment Income and Expenditure line in the Comprehensive Income and Expenditure in the year of repurchases/settlement. However, where repurchase has taken place as part of a restructuring of the loan portfolio that involves the modification or exchange of existing instruments, the premium or discount is respectively deducted from or added to the amortised cost of the new or modified loan and the write down is spread over the life of the loan by an adjustment to the effective interest rate. This is managed by a transfer to or from the Financial Instruments Adjustment Account in Movement in Reserves Statement.

Where premiums and discounts have been charged to CIES, regulations allow the impact on the General Fund Balance to be spread over future years. The Council has a policy of spreading the gain or loss over the term that was remaining on the loan against which the premium payable or discount receivable when it was repaid.

# Financial Assets

Financial assets are classified based upon a classification and measurement approach that reflects the business model for holding financial assets and their cash flow characteristics. There are three main classes of financial assets measured at

- Amortised costs
- Fair value through profit and loss (FVPL), and
- Fair value through other comprehensive income (FVOCI)

The Council does not hold investments that are measured fair value through FVOCI.

#### Financial assets measured at amortised cost

Financial assets measured at amortised cost are recognised on the Balance Sheet when the Council becomes a party to the contractual provision of a financial instrument and are initially valued at fair value. They are subsequently measured at their amortised costs. Annual credits to the Financing and Investment Income and Expenditure line in the Comprehensive Income and Expenditure Statement (CIES) for interest receivable are based on the carrying amount of the asset multiplied by the effective rate of interest for the instrument. For most of the financial instrument held by the Council, this means that the amount presented in the Balance Sheet is the outstanding principal receivable (plus accrued interest) and interest credited to CIES is the amount receivable for the year in the loan agreement.

#### Financial assets measured at fair value through profit and loss

Financial assets that are measured at FVPL are recognised on the Balance Sheet when the Council becomes a party to the contractual provision of a financial instrument and are initially measured and carried at fair value. Fair value gains and losses are recognised as they arise in the Surplus or Deficit on the Provision of Services.

The fair value measurement is based on the following techniques:

- Instruments with quoted market prices the market price
- Other instruments with fixed determinable payments discounted cash flow analysis

The inputs to the measurement techniques are categorised in accordance with the accounting policy set out in section (i) Fair Value Measurement.

#### Churches & Charities Local Authority LAMIT Property Fund:

The Ministry for Housing, Communities and Local Government introduced a mandatory statutory override requiring local authorities to reverse out all unrealised fair value movements resulting from pooled investment funds to protect the General Fund. This will be effective for 5 years from the financial year commencing 1 April 2018, and upon expiry all fair value movements will then impact on the General Fund Balance.

#### Credit loss model

The credit risk model allows the authority to measure the loss allowance for a financial instrument at an amount equal to the lifetime expected credit losses if the credit risk on that instrument has increased significantly since initial recognition. To make the assessment the authority compares the risk of a default occurring on the financial instrument. This is carried out with market intelligence supplied by external treasury consultants.

#### Warranties and Guarantees

The Council has entered into a number of Guarantees that are not required to be accounted for as Financial Instruments. These guarantees are reflected in the Statement of Accounts to the extent that at some future date a provision or earmarked reserve may have to be set up. These guarantees relate to:

- Housing stock transfer warranties,
- Pension guarantees related to contractor admissions bodies, such as New Directions.

#### (I) FOREIGN CURRENCY TRANSLATION

Where the Council has entered into a transaction denominated in a foreign currency, the transaction is converted into sterling at the exchange rate applicable on the date the transaction was effective.

## (m) GOVERNMENT GRANTS AND CONTRIBUTIONS

Whether paid on account, by instalments or in arrears government grants and third-party contributions and donations are recognised as due to the authority where there is reasonable assurance that:

- The Authority will comply with the conditions attached to the payments, and
- The grants or contributions will be received.

Amounts recognised as due to the Council are recognised immediately in the CIES, except to the extent that the grant or contribution has a condition(s) relating to initial recognition that the Authority has not satisfied. Conditions are stipulations that specify that the future economic benefits or service potential embodied in the asset received in the form of the grant or contribution are required to be consumed by the recipient as specified, or future economic benefits or service potential must be returned to the transferor.

Monies advanced as grants and contributions for which conditions have not been satisfied are carried in the Balance Sheet as receipts in advance. When conditions are satisfied, the grant or contribution is credited to the relevant services line (attributable revenue grants and contributions) or Taxation and Non-Specific Grant Income (Non-Ringfenced Government Grants and Capital Grants and Government Grants) in the Comprehensive Income and Expenditure Statement.

Where capital grants are credited to the Comprehensive Income and Expenditure Statement, they are reversed out of the General Fund Balance in the Movement in Reserves Statement. Where the grant has yet to be used to finance capital expenditure, it is posted to the Capital Grants Unapplied Reserve. Where it has been applied, it is posted to the Capital Adjustments Account. Amounts in the Capital Grants Unapplied Reserve are transferred to the Capital Adjustments Account once they have been applied to fund capital expenditure.

# (n) HERITAGE ASSETS

A heritage asset is an asset that is held due to its historical, artistic, scientific, technological, or environmental qualities, and is maintained principally for its contribution to knowledge and culture. The Authority's heritage assets are held in a number of locations, such as Town Halls and the Atkinson Centre.

The collection consists principally of a ceramic collection, a silver collection, works of art, an Egyptology collection, several war memorials, and the art installation "Another Place". The collection is mainly valued on an insurance valuation basis. However, a number of war memorials are held that are valued at a nominal £1.

The assets are felt to have indeterminate lives and a high residual value; hence the Authority does not consider it appropriate to charge depreciation.

The Authority considers that obtaining valuations for the collection would involve disproportionate cost. This is because of the diverse nature of the assets and the lack of comparable market values.

Heritage Assets are recognised and measured (including the treatment of revaluation gains and losses) in accordance with the Authority's accounting policies on property, plant and equipment (note (q). The carrying amounts of Heritage Assets would be reviewed where there was evidence of impairment, e.g. where an item has suffered physical deterioration or breakage or where doubts arise about its authenticity. Any impairment would be recognised and measured in accordance with the Authority's general policies on impairment (see Impairment section of note (v)). If any items were disposed of, the proceeds would be accounted for in accordance with the Authority's general provisions relating to the disposal of property, plant and equipment. Disposal proceeds are disclosed separately in the notes to the financial statements and are accounted for in accordance with statutory accounting requirements relating to capital expenditure and capital receipts.

# (o) INTANGIBLE ASSETS

Expenditure on non-monetary assets that do not have physical substance but are controlled by the Council as a result of past events (e.g. software licenses) is capitalised when it is expected that the future economic benefits or service potential will flow from the intangible asset to the Council.

Expenditure on the development of websites is not capitalised if the website is solely or primarily intended to promote or advertise the Councils goods or services.

Intangible assets are carried at amortised cost. An intangible asset is amortised over its useful life to the relevant service lines in the Comprehensive Income and Expenditure Statement. An asset is tested for impairment whenever there is an indication that the asset might be impaired - any losses recognised are posted to the relevant service line(s) in the Comprehensive Income and Expenditure Statement. Any gain or loss arising on the disposal or abandonment of an intangible asset is posted to the Other Operating Expenditure line in the Comprehensive Income and Expenditure Statement.

Where expenditure on intangible assets qualifies as capital expenditure for statutory purposes, amortisation, impairment losses and disposal gains and losses are not permitted to have an impact on the General Fund Balance. The gains and losses are therefore reversed out of the General Fund Balance in the Movement of Reserves Statement and posted to the Capital Adjustments Account and (if sales proceeds exceed £10,000) the Capital Receipts Reserve.

#### (p) INTERESTS IN COMPANIES AND OTHER ENTITIES

The Council has a material interest in companies that are subsidiaries and is required to prepare group accounts. In the Council's own single entity accounts the interest in the companies is recorded as a long-term investment at cost.

In the group accounts transactions and balances between the Council and subsidiary are netted out on consolidation.

# (q) INVENTORIES AND LONG-TERM CONTRACTS

Inventories are included in the Balance Sheet at the lower of cost or net realisable value. The cost of inventories is assigned using the First-In-First-Out costing formula.

Long term contracts are accounted for on the basis of charging the Surplus or Deficit on the Provision of Services with the value of works and services received under the contract during the financial year.

# (r) INVESTMENT PROPERTY

Investment properties are those that are used solely to earn rentals and/or for capital appreciation. The definition is not met if the property is used in any way to facilitate the delivery of services or the production of goods or is held for sale.

Investment Properties are measured initially at cost. This is the amount of cash or cash equivalents paid or the fair value of other consideration given to acquire an asset at the time of its acquisition. They are subsequently measured at fair value, based on the market price that would be received to sell an asset in an orderly transaction between market participants at the measurement date. Properties are not depreciated but are revalued. An annual revaluation of all investment properties is undertaken. Gains and losses on revaluation are posted to the Financing and Investment Income and Expenditure line in the Comprehensive Income and Expenditure Statement. The same treatment is applied to gains and losses on disposal.

Rentals received in relation to investment properties are credited to the Financing and Investment Income line and result in a gain for the General Fund Balance. However, revaluation and disposal gains and losses are not permitted by statutory arrangements to have an impact on the General Fund Balance. The gains and losses are therefore reversed out of the general fund balance in the movement in reserves statement and posted to the capital adjustment account and (for any sale proceeds greater than £10,000) the capital receipts reserve.

# (s) JOINT OPERATIONS

Joint operations are arrangements where the parties that have joint control of the arrangement have rights to the assets and obligations for the liabilities relating to the arrangement. The activities undertaken by the authority in conjunction with other joint operators involve the use of the assets and resources of those joint operators. In relation to its interest in a joint operation, the authority as a joint operator recognises:

- its assets, including its share of any assets held jointly
- its liabilities, including its share of any liabilities incurred jointly
- its revenue from the sale of its share of the output arising from the joint operation
- its share of the revenue from the sale of the output by the joint operation
- its expenses, including its share of any expenses incurred jointly.

# (t) <u>LEASES</u>

Leases have been classified as finance leases where the terms of the lease transfer substantially all the risks and rewards incidental to the ownership of property from the lessor to the lessee. All other leases are to be classified as operating leases.

Where a lease covers both land and buildings, the land and buildings elements are considered separately for classification.

Arrangements that do not have the legal status of a lease but convey a right to use an asset in return for a payment are accounted for under this policy where fulfilment of the arrangement is dependent on the use of specific assets.

# THE COUNCIL AS A LESSEE

#### Finance Leases

Property, plant and equipment held under Finance leases will be recognised on the balance sheet at the commencement of the lease at its fair value measured at the leases inception (or the present value of the minimum lease payments if lower). The asset recognised will be matched by a liability for the obligation to pay the lessor. Initial direct costs of the Authority are added to the carrying amount of the asset. Premiums paid on entry into a lease are applied to writing down the lease liability. Contingent rents are charged as expenses in the periods in which they are incurred.

Lease payments will be apportioned between:

- A charge for the acquisition of the interest in the property, plant or equipment applied to write down the lease liability,
- A finance charge (debited to the Financing and Investment Income and Expenditure line in the Comprehensive Income and Expenditure Statement).

Property, Plant and Equipment recognised under finance leases is accounted for using the policies applied generally to such assets, subject to depreciation being charged over the lease term if this is shorter than the asset's estimated useful life (where ownership of the asset does not transfer to the Council at the end of the lease period).

The Council is not required to raise Council Tax to cover depreciation or revaluation and impairment losses arising on leased assets. Instead a prudent annual contribution is made from revenue funds towards the deemed capital investment in accordance with statutory requirements. Depreciation and revaluation and impairment losses are therefore substituted by a revenue contribution in the General Fund Balance, by way of an adjusting transaction with the Capital Adjustment Account in the Movement in Reserves Statement for the difference between the two.

# **Operating Leases**

Rentals paid under operating leases are charged to the Comprehensive Income and Expenditure Statement as an expense of the services benefiting from the use of the leased property, plant and equipment. Charges are made on a straight-line basis over the life of the lease, even if this does not match the pattern of payments (i.e. there is a rent free period at the commencement of the lease).

## THE COUNCIL AS A LESSOR

#### Finance Leases

Where the Council grants a finance lease over a property or an item of plant or equipment, the relevant asset is written out of the balance sheet as a disposal. At the commencement of the lease, the carrying amount of the asset in the balance Sheet (whether Property, Plant and Equipment or Assets Held for Sale) is written off to the Other Operating Expenditure line in the Comprehensive Income and Expenditure Statement as part of the gain or loss on disposal. A gain, representing the Authority's net investment in the lease is credited to the same line in the Comprehensive Income and Expenditure Statement also as part of a gain or loss on disposal (i.e. netted off against the carrying value of the asset at the time of disposal) matched by a lease (long term debtor) asset in the balance sheet.

Lease rentals receivable will be apportioned between:

- A charge for the acquisition of the interest in the property, plant or equipment applied to write down the lease debtor (together with any premiums received), and
- Finance income (credited to the Financing and Investment Income and Expenditure line in the Comprehensive Income and Expenditure Statement).

The gain credited to the Comprehensive Income and Expenditure Statement is not permitted by Statute to increase the General Fund Balance and is required to be treated as a capital receipt. Where a premium, this is posted out of the General Fund Balance to the Capital Receipts Reserve in the Movement in Reserves Statement. Where the amount due in relation to the lease asset is to be settled by the payment of rentals in future financial years, this is posted out of the General Fund Balance to the Deferred Capital Receipts Reserve in the Movement in Reserves Statement. When the Movement in Reserves Statement. When the future rentals are received, the element for the capital receipt for the disposal of the asset is used to write down the lease debtor. At this point, the deferred capital receipts are transferred to the Capital Receipts Reserve.

The written off value of disposals is not a charge against council tax, as the cost of Property, Plant and Equipment is fully provided for under separate arrangements for capital financing. Amounts are therefore appropriated to the Capital Adjustment Account from the General Fund Balance in the Movement in Reserves Statement.

# **Operating Leases**

Where the Council grants an operating lease over a property or an item of Plant or Equipment, the asset is retained in the Balance Sheet. Rental Income is credited to the Other Operating Expenditure line in the Comprehensive Income and Expenditure Statement.

Credits are made on a straight-line basis over the life of the lease, even if this does not match the pattern of payments (i.e. there is a premium paid at the commencement of the lease).

Initial direct costs incurred in negotiating and arranging the lease are added to the carrying amount of the relevant asset and charged as an expense over the term on the same basis as rental income.

# (u) OVERHEADS AND SUPPORT SERVICES

The costs of overhead and support services are charged to those services that benefit from them, in accordance with the Council's arrangements for accountability and financial performance.

# (v) <u>PRIOR YEAR ADJUSTMENTS, CHANGES IN ACCOUNTING POLICY AND ESTIMATES AND</u> <u>ERRORS</u>

Prior year adjustments may arise as a result of a change in accounting policies or to correct a material error. Changes in accounting estimates are accounted for prospectively, i.e. in the current and future years affected by the change and do not give rise to a prior year adjustment.

Changes in accounting policies are only made when required by proper accounting practices or the change provides more clear and reliable information about the effect of transactions, other events and conditions on the Council's financial position or financial performance. Where a change is made, it is applied retrospectively (unless otherwise stated) by adjusting opening balances and comparative amounts for the prior year as if the new policy had always been applied.

## (w) PRIVATE FINANCE INITIATIVE AND SIMILAR CONTRACTS

PFI and similar contracts are agreements to receive services, where the responsibility for making available the property, plant and equipment needed to provide the services passes to the PFI contractor. As the Council is deemed to control the services that are provided under its PFI schemes, and as ownership of the property, plant and equipment will pass to the Council at the end of the contracts for no additional charge, the Authority carries the assets used under the contracts on its Balance Sheet as Property Plant and Equipment.

The original recognition of these assets at fair value (based on the cost to purchase the Property, Plant and Equipment) was balanced by the recognition of a liability for amounts due to the scheme operator to pay for the capital investment.

These non-current assets recognised on the Balance Sheet are revalued and depreciated in the same way as property plant and equipment owned by the Council.

The amounts payable to the PFI operator each year are analysed into five elements:

- Fair value of the services received during the year debited to the relevant service in the Comprehensive Income and Expenditure Statement;
- Finance Cost An interest charge on the outstanding Balance Sheet Liability, debited to the Financing and Investment Income and Expenditure line in the Comprehensive Income and Expenditure Statement;
- Contingent Rent increases in the amount to be paid for the property arising during the contract, debited to the Financing and Investment Income and Expenditure line in the Comprehensive Income and Expenditure Statement;
- Payment towards liability applied to write down the balance sheet liability towards the PFI operator (the profile of write downs is calculated on the same basis as for a finance lease);
- Lifecycle replacement costs proportion of the amounts payable is posted to the Balance Sheet as a prepayment and then recognised as additions to Property, Plant and Equipment when the relevant works are eventually carried out.

# (x) <u>PROPERTY, PLANT AND EQUIPMENT</u>

Assets that have physical substance and are held for use in the production or supply of goods or services, for rental to others, or for administrative purposes and that are expected to be used during more than one financial year are classified as Property, Plant and Equipment (PP&E).

#### **Recognition**

Expenditure on the acquisition, creation or enhancement of Property Plant and Equipment is capitalised on an accruals basis, provided that it is probable that the future economic benefits or service potential associated with the item will flow to the authority and the cost of the item can be measured reliably. Expenditure that remains but does not add to an assets potential to deliver future economic benefits or service potential (i.e. repairs and maintenance) is charged as an expense when it is incurred.

All expenditure, regardless of value, is capitalised if it relates to an existing asset. Expenditure on new assets under £10,000 is not capitalised but treated as Revenue Expenditure Funded from Capital Under Statute (REFCUS), with expenditure over £10,000 being capitalised.

#### Measurement

Assets are initially measured at cost, comprising:

- The purchase price,
- Any costs attributable to bringing the asset to the location and condition necessary for it to be capable of operating in the manner intended by management,
- The initial estimate of the costs of dismantling and removing the item and restoring the site upon which it is located.

The Council does not capitalise borrowing costs incurred whilst assets are under construction.

The cost of assets acquired other than by purchase is deemed to be its current value, unless the acquisition does not have commercial substance (i.e. it will not lead to a variation in the cash flows of the authority). In the latter case, where an asset is acquired via an exchange, the cost of the acquisition is the carrying value of the asset given up by the Authority.

Assets are then carried in the Balance Sheet using the following measurement bases:

- Infrastructure, community assets and assets under construction depreciated historical cost,
- Non HRA dwellings and rented property current value, determined using the basis of existing use,
- Surplus assets fair value, determined as the amount that would be paid for the asset in its existing use.
- All other assets current value, determined as the amount that would be paid for the asset in its existing use.

Where there is no market-based evidence of fair value because of the specialist nature of an asset, depreciated replacement cost (DRC) is used as an estimate of current value.

Where non-property assets that have short useful lives or low values (or both), depreciated historical cost basis is used as a proxy for current value.

Assets included in the balance sheet at current value are revalued sufficiently regularly to ensure that their carrying amount is not materially different from their current value at the year end, but as a minimum every five years. Increases in valuations are matched by credits to the Revaluation Reserve to recognise unrealised gains. (Exceptionally gains might be credited to the Comprehensive Income and Expenditure Statement where they arise from the reversal of a loss previously charged to a service).

Where decreases in value are identified, they are accounted for by;

- Where there is a balance of revaluation gains for the asset in the Revaluation Reserve, the carrying amount of the Asset is written down against that balance (up to the amount of accumulated gains),
- Where there is no balance in the revaluation reserve or an insufficient balance, the carrying amount of the asset is written down against the relevant service line(s) in the Comprehensive Income and Expenditure Statement.

The Revaluation Reserve contains gains recognised since 1 April 2007 only, the date of its formal implementation. Gains arising before that date have been consolidated into the Capital Adjustment Account.

#### Impairment

Assets are assessed at each year end as to whether there is any indication that an asset may be impaired. Where indications exist and any possible differences are estimated to be material, the

recoverable amount of the asset is estimated and, where this is less than the carrying amount of the asset, an impairment loss is recognised for the shortfall.

Where impairment losses are identified, they are accounted for by:

- Where there is a balance of revaluation gains for the asset in the Revaluation Reserve, the carrying amount of the Asset is written down against that balance (up to the amount of accumulated gains),
- Where there is no balance in the Revaluation Reserve or an insufficient balance, the carrying amount of the asset is written down against the relevant service line(s) in the Comprehensive Income and Expenditure Statement.

Where an impairment loss is reversed subsequently, the reversal is credited to the relevant service line(s) in the Comprehensive Income and Expenditure Statement, up to the amount of the original loss, adjusted for depreciation that would have been charged if the loss had not been recognised.

#### Depreciation

Depreciation is provided for on all Property, Plant and Equipment assets by the systematic allocation of their depreciable amounts over their useful lives. An exception is made for assets without a determinable finite useful life, such assets that are not yet available for use (i.e. assets under construction) and assets held for a commercial return (i.e. investment properties).

Where an item of Property Plant or Equipment asset has major components whose cost is significant in relation to the total cost of the item, then the components are depreciated separately.

For those assets that have major components the percentage of the asset that makes up each component is shown below:

Asset Type	Building	Roof	<u>Services</u>	Externals	Total
Primary Schools	42%	9%	26%	23%	100%
Secondary Schools	50%	11%	22%	17%	100%
Sports Centres	49%	10%	23%	18%	100%
Libraries	49%	8%	28%	15%	100%

Revaluation gains are also depreciated, with an amount equal to the difference between current value depreciation charged on assets and the depreciation that would have been chargeable based on their historical cost being transferred each year from the Revaluation Reserve to the Capital Adjustment Account.

#### Disposals and non-current assets held for sale

When it becomes apparent that the carrying amount of an asset will be recovered principally through a sale transaction rather than through its continuing use, it is reclassified as an Asset Held for Sale. The asset is revalued immediately before reclassification and then carried at the lower of this amount and current value less costs to sell. Where there is a subsequent decrease to current value less costs to sell, the loss is posted to the Other Operating Expenditure line in the Comprehensive Income and Expenditure Statement. Gains in current value are recognised only up to the amount of any losses previously recognised in the Surplus or Deficit on Provision of Services. Depreciation is not charged on Assets Held for Sale.

If assets no longer meet the criteria to be classified as Assets Held for Sale, they are reclassified back to non-current assets and valued at the lower of the carrying amount before they were classified as held for sale; adjusted for depreciation, amortisation or revaluations that would have been recognised had they not been classified as Held for sale, and their recoverable amount at the date of the decision not to sell.

Assets that are to be abandoned or scrapped are not reclassified as Assets Held for Sale.

When an asset is disposed of or decommissioned, the carrying amount of the asset in the Balance Sheet (whether Property Plant and Equipment or Assets Held for Sale) is written off to the Other Operating Expenditure line in the Comprehensive Income and Expenditure Statement as part of the gain or loss on disposal, Receipts from disposals (if any) are credited to the same line in the Comprehensive Income and Expenditure Statement also as part of the gain or loss on disposal (i.e. netted off against the carrying value of the asset at the time of disposal). Any revaluation gains accumulated for the asset in the Revaluation Reserve are transferred to the Capital Adjustment Account.

When an asset has been fully depreciated it is assumed, unless otherwise known, that the asset is disposed of or decommissioned in the following year. The gross value of the asset and the matching accumulated depreciation are then written out as disposals in that year.

Amounts received for a disposal in excess of £10,000 are categorised as capital receipts.

The written off value of disposals is not a charge against council tax, as the cost of Property, Plant and Equipment is fully provided for under separate arrangements for capital financing. Amounts are appropriated to the capital adjustments account from the General Fund Balance in the Movement in Reserves Statement.

#### <u>Schools</u>

When a maintained school transfers to Foundation Trust or Academy status the transfer of the school is treated as a disposal. Voluntary Aided and Voluntary Controlled schools are not recognised on the Council's Balance Sheet. The land and building are owned by the trustees of the school and the Council provides educational services under mere licence with no assignment of rights to the property. The trustees can terminate the arrangement at any time and as such the risks and rewards of the asset have not transferred to the school.

#### (y) PROVISIONS, CONTINGENT LIABILITIES AND CONTINGENT ASSETS

#### **Provisions**

Provisions are made where an event has taken place that gives the Authority a legal or constructive obligation that probably requires settlement by a transfer of economic benefits or service potential, and a reliable estimate can be made of the amount of the obligation. For instance, the authority may be involved in a court case that could eventually result in the making of a settlement or the payment of compensation.

Provisions are charged as an expense to the appropriate service line in the Comprehensive Income and Expenditure Statement in the year that the Council becomes aware of the obligation and are measured at the best estimate at the Balance Sheet date of the expenditure required to settle the obligation taking into account relevant risks and uncertainties.

When payments are eventually made, they are charged to the provision carried within the Balance Sheet. Estimated settlements are reviewed at the end of each financial year - where it becomes less than probable that a transfer of economic benefits will now be required (or a lower settlement than anticipated is made) the provision is reversed and credited back to the relevant service.

Where some or all of the payment required to settle a provision is expected to be recovered from another party (e.g. an insurance claim), this is only recognised as income for the relevant service if it is virtually certain the reimbursement will be received if the Council settles the obligation.

Amounts needed to settle any obligation are only discounted where required when included in the accounts.

#### Internal Insurance Cover

The Authority has established a provision to cover the potential costs of certain known uninsured losses, i.e. losses arising from excesses that apply to the Authority's main insurance policies. This is accounted for in line with the normal policy above.

#### Provision for NDR Appeals

The Authority has established a provision to cover the potential costs for refunding ratepayers who have successfully appealed against the rateable value of their properties. The provision covers the Council's locally retained share (99%) of the cost. This is accounted for in line with the normal policy above.

#### **Contingent liabilities**

A contingent liability arises where an event has taken place that gives the Council a possible obligation whose existence will only be confirmed by the occurrence or otherwise of uncertain future events not wholly within the control of the authority. Contingent liabilities also arise in circumstances where a provision would otherwise be made but either it is not probable that an outflow of resources will be required, or the amount of the obligation cannot be measured reliably.

Contingent liabilities are not recognised in the Balance Sheet but disclosed in a note to the accounts.

#### Contingent Assets

A contingent asset arises where an event has taken place that gives the Council a possible asset whose existence will only be confirmed by the occurrence or otherwise of uncertain future events not wholly within the control of the authority.

Contingent Assets are not recognised in the Balance Sheet but disclosed in a note to the accounts where it is probable that there will be an inflow of economic benefit or service potential.

#### (z) <u>RESERVES</u>

The Council sets aside specific amounts as reserves for future policy purposes or to cover contingencies. Reserves are created by appropriating amounts out of the General Fund Balance in the Movement in Reserves Statement. When the expenditure to be financed from a reserve is incurred, it is charged to the appropriate service in that year to score against the Surplus or Deficit on the Provision of Services in the Comprehensive Income and Expenditure Statement. The reserve is then appropriated back into the General Fund Balance in the Movement of Reserves Statement so that there is no net change against council tax for the expenditure.

Certain reserves are held to manage the accounting processes for non-current assets, financial instruments, retirement and employee benefits and do not represent usable resources for the authority-these reserves are explained in the relevant notes and policies.

#### (aa) REVENUE EXPENDITURE FUNDED FROM CAPITAL UNDER STATUTE (REFCUS)

Expenditure incurred during the year that may be capitalised under statutory provisions but that does not result in the creation of a non-current asset has been charged as expenditure to the relevant service in the Comprehensive Income and Expenditure Statement in the year. Where the Council has determined to meet the cost of this expenditure from existing capital resources or from borrowing, a transfer in the Movement in Reserves Statement from the General Fund Balance to the Capital Adjustment Account then reverses out the amounts charged so that there is no impact on the level of council tax.

#### (bb) <u>SCHOOLS</u>

The Code of Practice on Local Authority Accounting in the United Kingdom confirms that the balance of control for local authority-maintained schools (ie those categories of school identified in the School Standards and Framework Act 1998, as amended) lies with the local authority. The Code also stipulates that those schools' assets, liabilities, reserves and cash flows are recognised in the local authority financial statements (and not the Group Accounts). Therefore, schools' transactions, cash flows and balances are recognised in each of the financial statements of the authority as if they were the transactions, cash flows and balances of the authority.

#### (cc) <u>VAT</u>

VAT payable is included as an expense only to the extent that it is not recoverable from Her Majesty's Revenue and Customs. VAT receivable is excluded from income.

Sefton MBC Statement of Accounts 2020/21

# 9 COLLECTION FUND

The Collection Fund is an agent's statement that reflects the statutory obligation for billing authorities to maintain a separate Collection Fund. The statement shows the transactions of the billing authority in relation to the collection from taxpayers and distribution to local authorities and the Government of council tax and non-domestic rates.

	<u>2019/2020</u>		INCOME AND EXPENDITURE ACCOUNT	<u>Note</u>	2020/2021		
Business Rates	<u>Council</u> <u>Tax</u>	<u>Total</u>			Business Rates	<u>Council</u> Tax	<u>Total</u>
£000s	£000s	£000s			£000s	£000s	£000s
			INCOME				
	-160,962	-160,962	Council Tax Income from Council Tax Payers			-165,572	-165,572
	-143	-143	<u>Transfers from the General Fund</u> Hardship Relief / Care leavers Discounts			-2,945	-2,945
-71,233 -109		-71,233 -109	<u>Business Rates</u> Income from Business Ratepayers Transitional Protection Receipts	2	-29,890 0		-29,890 0
0	0	0	<u>Contributions</u> Contributions towards previous year's deficit	3	0	-2,348	-2,348
-71,342	-161,105	-232,447	TOTAL INCOME		-29,890	-170,865	-200,755
			EXPENDITURE Distribution of Resources				
	158,306	158,306	Council Tax	5		166,267	166,267
65,393		65,393	Non-domestic Rates Income	6	66,838		66,838
0		0	Transitional Protection Payments		537		537
311	26	311 26	<u>Transfers to the General Fund</u> Cost of Collection Allowance Council Tax Benefit		305	15	305 15
1,413	5,000	6,413	Impairment of Debts / Appeals Provision for Bad and Doubtful Debts	7	4,351	6,857	11,208
2,572		2,572	Provision for Appeals	8	4,995		4,995
1,768	1,160	2,928	<u>Contributions</u> Contributions towards previous year's surplus	3	616	0	616
71,457	164,492	235,949	TOTAL EXPENDITURE		77,642	173,139	250,781
115	3,387	3,502	MOVEMENT ON FUND BALANCE		47,752	2,274	50,026

	<u>2019/2020</u>		INCOME AND EXPENDITURE ACCOUNT (continued)	<u>Note</u>	2020/2021		
Business Botos	Council	<u>Total</u>			Business Botos	Council	<u>Total</u>
Rates	<u>Tax</u>				Rates	<u>Tax</u>	
			COLLECTION FUND BALANCES				
-1,861	-983	-2,844	Balances Brought Forward		-1,746	2,404	658
115	3,387	3,502	Movement in Year		47,752	2,274	50,026
-1,746	2,404	658	BALANCES AT YEAR END		46,006	4,678	50,684
			BALANCES TO BE ALLOCATED				
-1,729	2,021	292	Sefton MBC		45,546	3,934	49,480
0	258	258	Police and Crime Commissioner		0	505	505
-17	101	84	Fire and Rescue Authority		460	193	653
0	24	24	Combined Authority		0	46	46
-1,746	2,404	658			46,006	4,678	50,684

# NOTES TO THE COLLECTION FUND

#### 1 COUNCIL TAX BASE

The Council's tax base, i.e., the number of chargeable dwellings in each valuation band for 2020/2021 (adjusted for dwellings where discounts apply) converted to a number of band D dwellings, has been calculated as follows:

<u>Band</u>	<u>Number of</u> <u>Chargeable</u> <u>Dwellings</u> <u>After Discounts</u>	Proportion of Band D Charge	<u>Band D</u> Equivalent Dwellings
A* A B C D E F G H	64.4 23,378.0 20,653.4 25,232.9 13,260.6 7,590.6 3,625.3 2,451.5 217.1	5/9 6/9 7/9 8/9 9/9 11/9 13/9 15/9 18/9	35.8 15,585.3 16,063.8 22,429.2 13,260.6 9,277.4 5,236.5 4,085.8 434.1
	96,473.8		86,408.6
Adjustment for est	imated collection ra	nte (98.25%)	-1,512.2
Adjustment for Ministry of Defence properties			8.0
Council Tax Base	9		84,904.4

\* Properties subject to disabled relief

Band "D" Equivalent is the statutory method of expressing the cost of Council Tax for any given area if all properties are valued as a proportion of a band D property, e.g. band H, which is equivalent to twice the value of band D, would therefore be charged twice the band D equivalent.

#### 2 BUSINESS RATES INCOME

Income from business rate payers has reduced significantly in 2020/21 largely as a result of the expansion of retail discounts announced by the Chancellor of the Exchequer in March 2020 in response to the Coronavirus pandemic. Expanded retail discounts of £41.941m were awarded in 2020/21 (retail discounts of £2.337m were awarded in 2019/20). Sefton's share of the cost of these discounts (99%) is fully funded by Central Government via a Section 31 Grant which is paid to the Council's General Fund Income and Expenditure Account.

#### 3 COLLECTION FUND SURPLUS / DEFICIT (-) PAYMENTS IN THE YEAR

The following amounts were paid / recouped (-) during the year in respect of the estimated collection fund surplus / deficit:

Council Tax	2019/2020 £000	<u>2020/2021</u> £000
Sefton Council Merseyside Police and Crime Commissioner Merseyside Fire and Rescue Service Liverpool City region Combined Authority	995 115 50 0 1,160	-1,974 -252 -98 -24 -2,348

Business Rates	2019/2020 £000	2020/2021 £000
Central Government Sefton Council Merseyside Fire and Rescue Service	0 1,750 18 1,768	0 610 616

# 4 BUSINESS RATES MULTIPLIER AND RATEABLE VALUE

Under the arrangements for nationally uniform business rates, the Council collects rates for its area, which are based on local rateable values multiplied by a uniform rate. The business rate multipliers applied are shown below:

Multipliers	2019/20	2020/21
Standard Business Rate Multiplier	50.4p	51.2p
Small Business Rate Multiplier	49.1p	49.9p

The total non-domestic rateable value on Sefton's Rating List was £181,970,214 at 31 March 2021 (£184,220,787 at 31 March 2020).

# 5 PRECEPTS AND DEMANDS ON THE COLLECTION FUND

The following precepts and demands have been made on the fund during the year:

Council Tax	<u>2019/2020</u> £000	<u>2020/2021</u> £000
Sefton Council (Including Parish Precepts) Merseyside Police and Crime Commissioner Merseyside Fire & Rescue Authority Liverpool City Region Combined Authority	133,099 16,981 6,629 1,597 158,306	139,830 17,997 6,826 1,613 166,267

#### 6 SHARES OF NON-DOMESTIC RATES INCOME

Business rates income is shared on the following basis:

Business Rates	Share	2019/2020	2020/2021
	%	£000	£000
Sefton Council	99%	64,739	66,169
Merseyside Fire & Rescue Authority	1%	654	668
	100%	65,393	66,838

#### 7 PROVISION FOR BAD AND DOUBTFUL DEBTS

The Collection Fund provides for bad debts on Council Tax and Business Rates arrears. The following movements on the bad debt provisions were recorded in the year:

Council Tax	2019/2020 £000	<u>2020/2021</u> £000
Balance at 1 April Write-offs in year Increase / Decrease in Year	-10,213 183 -5,000	-15,030 -32 -6,857
Balance at 31 March	-15,030	-21,919

Business Rates	2019/2020 £000	<u>2020/2021</u> £000
Balance at 1 April Written-off in year Increase / Decrease in Year	-2,420 564 -1,413	-3,269 601 -4,351
Balance at 31 March	-3,269	-7,019

# 8 PROVISION FOR CHECKS, CHALLENGES AND APPEALS

The Collection Fund also makes a provision for checks, challenges, and appeals against rateable values set by the Valuation Office Agency (VOA). The table below shows the movements on the provision in the year:

Business Rates	2019/2020 £000	2020/2021 £000
Balance at 1 April Movement in the Year	-16,319 -2,572	-18,891 -4,995
Balance at 31 March	-18,891	-23,886

# 10 GROUP ACCOUNTS

The standard financial statements consider the Council only as a single entity. Sefton Council conducts some of its adult and social care services activities through a wholly owned company, Sefton New Directions Limited, which began trading on 1 April 2007. In addition, it wholly owns Sandway Homes Limited, a housing development company.

Thus, a full picture of the Council's economic activities, financial position, service position, accountability for resources and exposure to risk is not presented in the Council's single entity financial statements. As a result, group financial statements are used to reflect the full extent of Sefton Council's involvement with its group undertakings in order to provide a clearer picture of the Council's activities as a group.

The following pages include:

- Group Movement in Reserves Statement,
- Group Comprehensive Income and Expenditure Statement,
- Reconciliation of the Single Entity Deficit / Surplus (-) on Provision of Services to the Group Deficit / Surplus (-) on Provision of Services,
- Group Balance Sheet,
- Group Cash Flow Statement, and,
- Notes to the Group Accounts.
- A summary of the financial statements for Sefton New Directions.

The financial positions of Sefton Council, Sefton New Directions and Sandway Homes have been consolidated to produce the Group Accounts with any transactions and balances between the three organisations netted out on consolidation.

All organisations have a financial year-end of 31 March.

#### Sefton New Directions

The main effect of consolidation has been to reduce revenue reserves by £0.423m (£0.157m increase as at 31 March 2020), representing the Authority's 100% share of accumulated net deficit in the Company.

The Group Comprehensive Income and Expenditure Statement records a deficit for Sefton New Directions Limited of £0.506m in 2020/2021 (a £0.396m surplus in 2019/2020).

After adjusting for Movements on Reserves the deficit recorded by Sefton New Directions Limited was £0.469m in 2020/2021 (a £0.957m deficit in 2019/2020).

A dividend of £0.111m was also paid in the year (no dividend paid in 2019/2020).

Copies of the Company's accounts for 2020/2021 will be able to be obtained from The Company Secretary, Sefton New Directions Head Office, Third Floor, Burlington House, Crosby Road North, Waterloo, Liverpool, Merseyside, United Kingdom, L22 0PJ.

#### Sandway Homes

On 19 July 2018 Sefton (ACS) Development Company Limited, a company limited by shares and wholly owned by Sefton MBC, was incorporated. On 29 October 2018 Sandway Homes Limited, a company limited by share and wholly owned by Sefton (ACS) Developments Limited, was incorporated. The nature of business of Sandway Homes Limited is registered as development of building projects. The Filing of accounts of both companies is required by Companies House by 31 December 2021. For 2018/2019 and 2019/2020 the accounts of the group were not consolidated into the accounts of Sefton MBC on the grounds of materiality. However, for 2020/2021 the activities of the companies are considered material enough to be consolidated in Sefton's Group Accounts.

The main effect of consolidation has been to reduce revenue reserves by £1.839m representing the Authority's 100% share of accumulated net deficit in the Company.

The Group Comprehensive Income and Expenditure Statement records a deficit for Sandway Homes Limited of £0.505m in 2020/2021.

# **GROUP COMPREHENSIVE INCOME AND EXPENDITURE STATEMENT**

This statement shows the accounting cost in the year of providing services in accordance with generally accepted accounting practices, rather than the amount to be funded from taxation. Authorities raise taxation to cover expenditure in accordance with regulations; this may be different from the accounting cost. The taxation position is shown in the Movement in Reserves Statement.

2019/2020			Note 2020/2021			
Gross	Gross	Net		Gross	Gross	Net
Expenditure	Income	Expenditure		Expenditure	Income	
		/ Income (-)	Continuing Operations			/ Income (-)
1,256	-187	1,069	Strategic Management	1,235	-89	1,146
3,532	-330	3,202	Strategic Support Unit	0	0	0
134,767	-41,202	93,565	Adult Social Care	149,663	-46,985	102,678
38,660	-1,859	36,801	Children's Social Care	42,322	-243	42,079
34,830	-12,374	22,456	Communities	40,161	-7,647	32,514
112,856	-83,334	29,522	Corporate Resources	113,589	-78,354	35,235
14,799	-8,370	6,429	Economic Growth and Housing	15,731	-8,259	7,472
19,112	-2,132	16,980	Education Excellence	14,716	-1,810	12,906
186,677	-179,335	7,342	Education Excellence - Schools	187,329	-187,489	-160
15,837	-20,983	-5,146	Health and Wellbeing	18,138	-23,383	-5,245
29,073	-16,863	12,210	Highways and Public Protection	24,492	-7,360	17,132
28,949	-11,396	17,553	Locality Services	27,021	-9,468	17,553
16,285	-4,301	11,984	Corporate Unallocated Costs	16,139	-6,184	9,955
1,388	-370	1,018	Sefton New Directions - Net	707	-237	470
0	0	0	Sandway Homes - Net	312	124	436
0	0	0	Sefton New Directions – Net Out	0	111	111
			Dividend Paid			
638,021	-383,036	254,985	Net Cost of Services	651,555	-377,273	274,282
			Other Operating Income and Expendence	liture		
		1,072	Precepts paid to Parish Councils	1,179		
		34,183	Levies	34,795		
		3,907	Loss on the disposal of non-current a	-261		
		-1,163	Other Operating Income	-950		
		37,999		34,763		
			Financing and Investment Income &			
		6,635	Interest payable and similar charges	8,066		
		11,081	Net Interest on the Net Pension Define	8,640		
		-503	Interest Receivable	-365		
		-2,204	Income and Expenditure on Investme	-2,196		
		-440	Changes in the Fair Value of Investment	631		
		150	Loss on the disposal of Investment P	0		
		201	Changes in the Fair Value of Financi	38		
		14,920	Toyotion and Non-analitic Oract last			14,814
		121 220	Taxation and Non-specific Grant Inco	-135,944		
-131,229 -66,376			Income from Council Tax			
-00,376 -48,976			Non-Domestic Rates Income	-19,504 -141,758		
-48,970			Non-Ringfenced Government Grants			-141,756 -20,725
-13,314 -261,895			Capital Grants and Contributions			-20,725
-201,695						-317,831
46,009			Deficit on Provision of Services			5,928
-165			Taxation Income			-111
		45,844	Group Deficit			5,817

2019/2020			Continued from previous page 2020/2021			
Gross	Gross	Net		Gross	Gross	Net
Expenditure	Income	Expenditure		Expenditure	Income	Expenditure
		/ Income (-)				/ Income (-)
		486 -99,818 189	Surplus (-) / Deficit on Revaluation of non-current assets Re-measurement of the Net Defined Benefit Liability Deferred Tax re. Actuarial losses/gains on pension fund assets and liabilities for Sefton New Directions Limited		ility on fund mited	-1,418 48,118 -9
-99,143			Other Comprehensive Income and Expenditure			46,691
-53,299 Total Comprehensive			Total Comprehensive Income and	Expenditur	е	52,508

# **GROUP MOVEMENT IN RESERVES STATEMENT**

This statement shows the movement in the year on the different reserves held by the authority, analysed into 'usable reserves' (i.e. those that can be applied to fund expenditure or reduce local taxation) and unusable reserves. The Surplus or (Deficit) on the Provision of Services line shows the true economic cost of providing the authority's services, more details of which are shown in the Comprehensive Income and Expenditure Statement. These are different from the statutory amounts required to be charged to the General Fund Balance for Council Tax setting purposes. The Net Increase /Decrease before Transfers to Earmarked Reserves line shows the statutory General Fund Balance before any discretionary transfers to, or from, earmarked reserves undertaken by the Council.

Movements in Reserves in 2020/2021	Council	New Directions	Sandway Homes	Total Usable	New Directions	Council	Total Council	Total Group
	Usable Reserves £000	Surplus £000	Surplus £000s	Reserves £000	Pensions Reserve £000	Unusable Reserves £000	Reserves £000	Reserves £000
	2000	2000	20003	2000	2000	2000	2000	2000
Balance at 1 April 2020	-74,329	-157	0	-74,486	46	101,572	27,243	27,132
Sandway Homes – Deficit Brought Forward	0	0	1,334	1,334	0	0	0	1,334
Movements in Year								
Total Comprehensive Income and Expenditure	4,732	580	505	5,817	37	46,654	51,386	52,508
Adjustments between accounting basis and funding basis under regulations (Note 7 of single entity accounts)	-76,585	0	0	-76,585	0	76,585	0	0
Net Increase (-) / Decrease before Transfers to Earmarked Reserves	-71,853	580	1,839	-69,434	37	123,239	51,386	53,842
Transfers to / from Earmarked Reserves (Note 34 of single entity accounts)	0	0	0	0	0	0	0	0
Increase in Year	-71,853	580	1,839	-69,434	37	123,239	51,386	53,842
Balance at 31 March 2021	-146,182	423	1,839	-143,920	83	224,811	78,629	80,974

Movements in Reserves in 2019/2020	Council	New Directions Surplus	Total Usable Reserves	New Directions Pensions	Council Unusable	Total Council Reserves	Total Group Reserves
	Reserves £000	£000	£000	Reserve £000	Reserves £000	£000	£000
Balance at 1 April 2019	-66,789	-1,114	-67,903	1,399	146,935	80,146	80,431
Movements in Year Total Comprehensive Income and	44,887	957	45,844	-1,353	-97,790	-52,903	-53,299
Expenditure							
Adjustments between accounting basis and funding basis under regulations (Note 7 of single entity accounts)	-52,427	0	-52,427	0	52,427	0	0
Net Increase (-) / Decrease before Transfers to Earmarked Reserves	-7,540	957	-6,583	-1,353	-45,363	-52,903	-53,299
Transfers to / from Earmarked Reserves (Note 34 of single entity accounts)	0	0	0	0	0	0	0
Increase in Year	-7,540	957	-6,583	-1,353	-45,363	-52,903	-53,299
Balance at 31 March 2020	-74,329	-157	-74,486	46	101,572	27,243	27,132

# **GROUP BALANCE SHEET**

The Balance Sheet shows the value as at the Balance Sheet date of the assets and liabilities recognised by the Authority. The net assets of the Authority (assets less liabilities) are matched by the reserves held by the authority. Reserves are reported in two categories. The first category of reserves are usable reserves, i.e. those reserves that the Authority may use to provide services, subject to the need to maintain a prudent level of reserves and any statutory limitations on their use (for example the Capital Receipts Reserve that may only be used to fund capital expenditure or repay debt). The second category of reserves is those that the Authority is not able to use to provide services. This category of reserves includes reserves that hold unrealised gains and losses (for example the Revaluation Reserve), where amounts would only become available to provide services if the assets are sold; and reserves that hold timing differences shown in the Movement in Reserves Statement line 'Adjustments between accounting basis and funding basis under regulations'.

<u>31 March</u> <u>2020</u>		<u>Note</u>	<u>31 March</u> <u>2021</u>
£000s			£000s
469,719	Property, Plant and Equipment		458,029
11,532	Heritage Assets		11,532
55,300	Investment Property		53,110
5,540	Long Term Investments		6,501
4,806	Long Term Debtors		5,207
546,897	Long-Term Assets		534,379
99	Short Term Investments		163
0	Assets Held for Sale		11,513
730	Inventories		2,112
49,487	Short Term Debtors		44,893
5,368	Prepayments		36,753
42,488	Cash and Cash Equivalents		70,841
98,172	Current Assets		166,275
-16,617	Short Term Borrowing		-21,567
-42,199	Short Term Creditors		-60,862
-25,995	Receipts in Advance		-19,243
-61	Provisions		-54
-918	Deferred Liabilities		-942
-85,790	Current Liabilities		-102,668
-22,699	Provisions		-28,260
-149,153	Long Term Borrowing		-167,225
-8,357	Deferred Liabilities		-7,415
-406,202	Pensions Liability		-476,060
-586,411	Long Term Liabilities		-678,960
	-		
-27,132	Net Assets		-80,974
			,

2020 £000sReserves-10,823General Fund - Delegated Schools-15,1-6,984General Fund - Non-Delegated Services-11,1-157New Directions - Profit and Loss Account14,1-35,888Earmarked Reserves-91,1-2,877Capital Receipts Reserve-4,1-17,757Capital Grants and Contributions Unapplied-22,2-74,486Unusable Reserves-143,9-236,118Capital Adjustment Account-233,1370Financial Instruments Adjustment Account-233,1402,398Pensions Reserve-471,2293Collection Fund Adjustment Account49,4				
£000s£000sReservesUsable Reserves-10,823General Fund - Delegated Schools-6,984General Fund - Non-Delegated Services-157New Directions - Profit and Loss Account0Sandway Homes - Profit and Loss Account0Sandway Homes - Profit and Loss Account-35,888Earmarked Reserves-2,877Capital Receipts Reserve-17,757Capital Grants and Contributions Unapplied-74,486Unusable Reserves-236,118Capital Adjustment Account-236,118Capital Adjustment Account-414Pooled Investment Funds Adjustment Account402,398Pensions Reserve293Collection Fund Adjustment Account	31 March	Balance Sheet (Continued)	<u>Note</u>	31 March
Reserves-10,823General Fund - Delegated Schools-15,0-6,984General Fund - Non-Delegated Services-11,1-157New Directions - Profit and Loss Account1,10Sandway Homes - Profit and Loss Account1,1-35,888Earmarked Reserves-91,0-2,877Capital Receipts Reserve-4,7-17,757Capital Grants and Contributions Unapplied-22,7-74,486Unusable Reserves-143,0-69,636Revaluation Reserve-68,0-236,118Capital Adjustment Account-236,0-414Pooled Investment Funds Adjustment Account-233,0402,398Pensions Reserve471,4293Collection Fund Adjustment Account-249,49,0				
Usable Reserves-10,823General Fund - Delegated Schools-15,-6,984General Fund - Non-Delegated Services-11,-157New Directions - Profit and Loss Account1,0Sandway Homes - Profit and Loss Account1,-35,888Earmarked Reserves-91,-2,877Capital Receipts Reserve-4,-17,757Capital Grants and Contributions Unapplied-22,-74,486-143,90Unusable Reserves-68,3-69,636Revaluation Reserve-68,3-236,118Capital Adjustment Account-233,0370Financial Instruments Adjustment Account-233,0-414Pooled Investment Funds Adjustment Account-471,0402,398Pensions Reserve471,0293Collection Fund Adjustment Account49,0	£000s			£000s
Usable Reserves-10,823General Fund - Delegated Schools-15,-6,984General Fund - Non-Delegated Services-11,-157New Directions - Profit and Loss Account1,0Sandway Homes - Profit and Loss Account1,-35,888Earmarked Reserves-91,-2,877Capital Receipts Reserve-4,-17,757Capital Grants and Contributions Unapplied-22,-74,486-143,90Unusable Reserves-68,3-69,636Revaluation Reserve-68,3-236,118Capital Adjustment Account-233,0370Financial Instruments Adjustment Account-233,0-414Pooled Investment Funds Adjustment Account-471,0402,398Pensions Reserve471,0293Collection Fund Adjustment Account49,0				
-10,823General Fund - Delegated Schools-15,6-6,984General Fund - Non-Delegated Services-11,3-157New Directions - Profit and Loss Account1,80Sandway Homes - Profit and Loss Account1,8-35,888Earmarked Reserves-91,6-2,877Capital Receipts Reserve-4,7-17,757Capital Grants and Contributions Unapplied-22,7-74,486-143,9-143,9-69,636Revaluation Reserve-68,6-236,118Capital Adjustment Account-233,0370Financial Instruments Adjustment Account-233,0-414Pooled Investment Funds Adjustment Account-471,4402,398Pensions Reserve4471,4293Collection Fund Adjustment Account49,4		<u>Reserves</u>		
-10,823General Fund - Delegated Schools-15,6-6,984General Fund - Non-Delegated Services-11,1-157New Directions - Profit and Loss Account10Sandway Homes - Profit and Loss Account1,8-35,888Earmarked Reserves-91,6-2,877Capital Receipts Reserve-4,7-17,757Capital Grants and Contributions Unapplied-22,7-74,486-143,9-143,9-69,636Revaluation Reserve-68,6-236,118Capital Adjustment Account-233,0370Financial Instruments Adjustment Account-233,0-414Pooled Investment Funds Adjustment Account-471,4402,398Pensions Reserve4471,4293Collection Fund Adjustment Account49,4				
-6,984General Fund - Non-Delegated Services-11,3-157New Directions - Profit and Loss Account1,40Sandway Homes - Profit and Loss Account1,4-35,888Earmarked Reserves-91,4-2,877Capital Receipts Reserve-4,7-17,757Capital Grants and Contributions Unapplied-22,7-74,486-143,9Unusable Reserves-68,636Revaluation Reserve-68,7-236,118Capital Adjustment Account-233,0370Financial Instruments Adjustment Account-233,0-414Pooled Investment Funds Adjustment Account-471,0402,398Pensions Reserve471,0293Collection Fund Adjustment Account49,0		Usable Reserves		
-157New Directions - Profit and Loss Account0Sandway Homes - Profit and Loss Account-35,888Earmarked Reserves-2,877Capital Receipts Reserve-17,757Capital Grants and Contributions Unapplied-74,486-143,9-236,118Capital Adjustment Account-370Financial Instruments Adjustment Account-414Pooled Investment Funds Adjustment Account402,398Pensions Reserve293Collection Fund Adjustment Account	-10,823	General Fund - Delegated Schools		-15,676
0Sandway Homes - Profit and Loss Account1,1-35,888Earmarked Reserves-91,0-2,877Capital Receipts Reserve-4,7-17,757Capital Grants and Contributions Unapplied-22,7-74,486-143,9-143,9-69,636Revaluation Reserve-68,63,6-236,118Capital Adjustment Account-233,0370Financial Instruments Adjustment Account-233,0-414Pooled Investment Funds Adjustment Account-471,4402,398Pensions Reserve4471,4293Collection Fund Adjustment Account49,4	-6,984	General Fund - Non-Delegated Services		-11,278
-35,888Earmarked Reserves-91,6-2,877Capital Receipts Reserve-4,7-17,757Capital Grants and Contributions Unapplied-22,7-74,486-143,9-143,9-69,636Revaluation Reserve-68,63-236,118Capital Adjustment Account-233,0370Financial Instruments Adjustment Account-233,0-414Pooled Investment Funds Adjustment Account-143,9402,398Pensions Reserve471,4293Collection Fund Adjustment Account49,4	-157	New Directions - Profit and Loss Account		423
-2,877 -17,757Capital Receipts Reserve Capital Grants and Contributions Unapplied-4, -22,-74,486-143,9-74,486-143,9-69,636Revaluation Reserve Revaluation Reserve-68,63-236,118Capital Adjustment Account Financial Instruments Adjustment Account -414-233,0-414Pooled Investment Funds Adjustment Account -414-233,0402,398Pensions Reserve -414471,4293Collection Fund Adjustment Account49,4	0	Sandway Homes - Profit and Loss Account		1,839
-17,757Capital Grants and Contributions Unapplied-22,7-74,486Unusable Reserves-143,9-69,636Revaluation Reserve-68,3-236,118Capital Adjustment Account-233,0370Financial Instruments Adjustment Account-233,0-414Pooled Investment Funds Adjustment Account-233,0402,398Pensions Reserve471,0293Collection Fund Adjustment Account49,0	-35,888	Earmarked Reserves		-91,698
-74,486-143,9-69,636Revaluation Reserve-68,3-236,118Capital Adjustment Account-233,0370Financial Instruments Adjustment Account-233,0-414Pooled Investment Funds Adjustment Account-5402,398Pensions Reserve471,0293Collection Fund Adjustment Account49,0	-2,877	Capital Receipts Reserve		-4,788
Unusable Reserves Revaluation Reserve-68,636 -68,118-236,118Capital Adjustment Account-68,1 -233,1370Financial Instruments Adjustment Account-233,1 -233,1-414Pooled Investment Funds Adjustment Account-68,1 -233,1402,398Pensions Reserve-68,1 -233,1293Collection Fund Adjustment Account-69,1 -233,1	-17,757	Capital Grants and Contributions Unapplied		-22,742
-69,636Revaluation Reserve-68,7-236,118Capital Adjustment Account-233,0370Financial Instruments Adjustment Account-233,0-414Pooled Investment Funds Adjustment Account-2402,398Pensions Reserve471,0293Collection Fund Adjustment Account49,0	-74,486			-143,920
-236,118Capital Adjustment Account-233,0370Financial Instruments Adjustment Account-233,0-414Pooled Investment Funds Adjustment Account-2402,398Pensions Reserve471,0293Collection Fund Adjustment Account49,0		Unusable Reserves		
370Financial Instruments Adjustment Account-414Pooled Investment Funds Adjustment Account402,398Pensions Reserve293Collection Fund Adjustment Account49,4	-69,636	Revaluation Reserve		-68,324
-414Pooled Investment Funds Adjustment Account	-236,118	Capital Adjustment Account		-233,033
-414Pooled Investment Funds Adjustment Account				310
402,398Pensions Reserve471,4293Collection Fund Adjustment Account49,4	-414			-376
	402,398			471,455
4 725 Accumulated Absonces Account	293	Collection Fund Adjustment Account		49,481
4,720   Accumulated Absences Account 5,	4,725	Accumulated Absences Account		5,381
101,618	101,618			224,894
27,132 Total Group Reserves -80,	27,132	Total Group Reserves		-80,974

The Notes to the single entity accounts on pages 35 to 114, and to the Group Accounts on pages 126 to 130 form part of the financial statements (note that the disclosures on pages 131 to 132 are for information only and do not form part of the financial statements).

# **GROUP CASH FLOW STATEMENT**

The Cash Flow Statement shows the changes in cash and cash equivalents of the authority during the reporting year. The statement shows how the authority generates and uses cash and cash equivalents by classifying cash flows as operating, investing and financing activities. The amount of net cash flows arising from operating activities is a key indicator of the extent to which the operations of the authority are funded by way of taxation and grant income or from the recipients of services provided by the authority. Investing activities represent the extent to which cash outflows have been made for resources which are intended to contribute to the authority's future service delivery. Cash flows arising from financing activities are useful in predicting claims on future cash flows by providers of capital (i.e. borrowing) to the authority.

2019/2020		<u>Note</u>	2020/2021
£000s			£000s
	Operating Activities		
45,844	Net Deficit on the provision of services		5,817
-74,892	Adjustments to net surplus or deficit on the provision of services for non-cash movements		-38,322
13,271	Adjustments for items included in the net surplus or deficit on the provision of services that are investing and financing activities		21,504
-15,777	Net cash flows from Operating Activities	12	-11,001
	Investing Activities		
15,290	Purchase of property, plant and equipment, investment property and intangible assets		25,276
126	Purchase of short-term and long-term investments		999
-1,053	Proceeds from the sale of property, plant and equipment, investment property and intangible assets		-3,075
-12,580	Other receipts from investing activities		-19,310
1,783	Net cash flows from Investing Activities		3,890
	Financing Activities		
-20,000	Cash receipts of short- and long-term borrowing		-43,561
-19	Other receipts from financing activities		0
446	Cash payments for the reduction of the outstanding liabilities relating to finance leases and on-balance sheet PFI contracts		480
6,457	Repayments of short- and long-term borrowing		21,239
73	Other payments for financing activities		600
-13,043	Net cash flows from Financing Activities		-21,242
-27,037	Net decrease / increase (-) in cash and cash equivalents		-28,353
-15,451	Cash and cash equivalents at the beginning of the reporting period		-42,488
-42,488	Cash and cash equivalents at the end of the reporting period	9	-70,841

# NOTES TO THE GROUP ACCOUNTS

#### 1 INTRODUCTION

The notes below include details of where the inclusion of Sefton New Directions Limited and / or Sandway Homes has altered the disclosures within Sefton's single entity accounts. All other notes to the Group Financial Statements are as shown in the Notes to the single entity accounts.

#### 2 DISCLOSURE OF AUDIT COSTS

Sefton New Directions Limited incurred the following fees relating to external audit and inspection.

2019/2020 £000		<u>2020/2021</u> £000
14	Fees payable to Hazlewoods LLP for external audit services	14
14	Total	14

Sandway Homes didn't incur any fees relating to external audit and inspection. Sefton's expenditure on audit costs is shown in Note 11 to the single entity accounts.

#### 3 ASSETS ON OPERATING LEASES

Sefton New Directions Limited made operating lease payments of £0.058m in 2020/2021 relating to Land and Buildings and other assets (£0.063m in 2019/2020). Sefton New Directions has obligations to make payments for operating leases in future years as follows:

	<u>31 March</u> <u>2020</u> £000s		<u>31 March</u> <u>2021</u> £000s
	81 162 516	Not later than one year Later than one year and not later than five years Later than five years	60 162 510
l	759		732

Sandway Homes had no operating leases. Sefton's expenditure on operating leases is shown in Note 46 to the single entity accounts.

#### 4 EMPLOYEES' EMOLUMENTS IN EXCESS OF £50,000

Sefton New Directions had 421 employees during 2020/2021 (442 during 2019/2020). The number of employees whose remuneration was over £50,000 is shown in the table below:

	Sefton New Directions (Only)							
2019/2020		Remuneration Band	<u>2020</u> /	/2021				
Employed	Left during		Employed	Left during				
on 31/03/20	the year		<u>on 31/03/21</u>	the year				
1	0	£90,000 - £94,999	1	0				

Sandway Homes had no employees during the year. Details of Sefton Employees' Emoluments are shown in Notes 14 and 15 to the single entity accounts.

#### 5 PARTICIPATION IN PENSION SCHEMES

Sefton New Directions Limited employees are eligible to join the same Local Government Pension Scheme as those employees in Sefton. Sandway Homes had no employees during 2020/2021.

The following transactions have been made in the Group Comprehensive Income and Expenditure Statement during the year:

<u>2019</u>	/2020	Comprehensive Income and Expenditure	2020/	2021
<u>Sefton</u>	<u>Sefton</u>	<u>Statement</u>	<u>Sefton</u>	<u>Sefton</u>
Council	New		<u>Council</u>	<u>New</u>
	Directions			Directions
	Limited			Limited
£000s	£000s		£000s	£000s
		Cost of Services:		
36,018	987	Current Service Cost	33,333	872
557	38	Curtailment Cost	153	4
521	14	Administration Expenses	538	14
5,477	266	Past Service Cost	11	0
		Financian and Investment Income 9. Even additions		
10,928	123	Financing and Investment Income & Expenditure: Net Interest Cost	0 507	110
10,920	123	Net merest Cost	8,527	113
53,501	1,428	Total Post Employment Benefit Charged to the	42,562	1,003
55,501	1,420	Surplus or Deficit on the Provision of Services	72,002	1,000
-				
-98,276	-1,542	Actuarial Losses / Gains (-) on Pension Assets	48,072	46
00,210	1,012	and Liabilities	10,012	10
0	189	Deferred Tax re. Actuarial losses on pension fund	0	-8
		assets and liabilities for Sefton New Directions		
		Limited		
-44,775	75	Total Post Employment Benefit Charged to the	90,634	1,041
		Comprehensive Income and Expenditure		
		Statement		

Pensions Assets and Liabilities Recognised in the Balance Sheet

The amount included in the Balance Sheet arising from the Authority's obligation in respect of its defined benefit plans is as follows:

<u>2019/2020</u>			2020/	2021
Sefton	<u>Sefton</u>		<u>Sefton</u>	<u>Sefton</u>
Council	<u>New</u>		<u>Council</u>	New
	Directions			<u>Directions</u>
	Limited			Limited
£000s	£000s		£000s	£000s
-1,309,193	-44,500	Present Value of the Defined Benefit Obligation	-1,520,171	-50,759
906,841	39,747	Fair Value of Plan Assets	1,048,799	44,972
0	903	Related Deferred Tax Assets	0	1,100
-402,352	-3,850	Net Liability arising from defined benefit obligation	-471,372	-4,687

Assets and Liabilities in Relation to Retirement Benefits Reconciliation of present value of scheme liabilities

	Group Accounts				
2019/2020			<u>2020</u> /	/2021	
Sefton	<u>Sefton</u>		<u>Sefton</u>	<u>Sefton</u>	
Council	New		<u>Council</u>	New	
	<b>Directions</b>			<b>Directions</b>	
	Limited			Limited	
£000s	£000s		£000s	£000s	
1,410,869	46,713	1 April	1,309,193	44,500	
36,018	987	Current Service Cost	33,333	872	
33,474	1,111	Interest Cost on Pension Liabilities	31,054	1,054	
6,594	168	Contributions by scheme participants	6,784	164	
-145,086	-3,613	Remeasurement Gains (-) and Losses	177,103	5,435	
-38,710	-1,170	Benefits paid	-37,460	-1,270	
557	38	Curtailment Cost	153	0	
5,477	266	Past Service Cost	11	4	
1,309,193	44,500	31 March	1,520,171	50,759	

Reconciliation of fair value of scheme assets:

2019/	2020		2020	2021
<u>Sefton</u>	<u>Sefton</u>		<u>Sefton</u>	<u>Sefton</u>
<u>Council</u>	New		<u>Council</u>	New
	Directions			Directions
	Limited			Limited
	Restated			
£000s	£000s		£000s	£000s
944,647	41,490	1 April	906,841	39,747
22,516	988	Interest Income	22,517	941
-46,810	-2,071	Remeasurement Gains / Losses (-)	129,031	5,389
19,125	356	Employer contributions	21,614	15
6,594	168	Contributions by scheme participants	6,784	164
-38,710	-1,170	Benefits paid	-37,460	-1,270
-521	-14	Administration Expenses	-538	-14
906,841	39,747	31 March	1,048,799	44,972

The liabilities show the underlying commitments that the Authority and Sefton New Directions Limited have in the long-run to pay additional retirement benefits. The total liability of  $\pounds$ 476m has a substantial impact on the net worth of the Group as recorded in the Balance Sheet, resulting in an overall balance of -£81m.

The deficit for Sefton New Directions Limited on the Local Government Pension Scheme will be made good by increased contributions over the remaining working life of employees, as assessed by the scheme Actuary.

#### Basis for Estimating Assets and Liabilities

The principal assumptions used by the actuary for Sefton New Directions have been:

2019/2020		2020/2021
21.0 24.0 23.0 26.0	Mortality assumptions (years): Local Government Pension Scheme: Longevity at 65 for current pensioners: Men Longevity at 65 for current pensioners: Women Longevity at 65 for future pensioners: Men Longevity at 65 for future pensioners: Women	21.0 24.0 24.0 26.0
2.2% 3.6%	<u>Other assumptions</u> Rate of Inflation - CPI Rate of increase in salaries	2.8% 4.2%

	G	roup Accounts
2.1%	Rate of increase in pensions	2.7%
2.4%	Rate for discounting scheme liabilities	2.1%

The assumptions used by the actuary for Sefton Council are shown in Note 49 to the single entity accounts.

#### 6 PROPERTY, PLANT AND EQUIPMENT

The Property, Plant and Equipment (PP&E) figure in the Group Balance Sheet includes £0.359m for Vehicles, Plant and Equipment of Sefton New Directions Limited at 31 March 2021 (£0.391m at 31 March 2020) and £0.086m for Land and Buildings (£0.108m at 31 March 2020). It also includes £2.232m for Land of Sandway Homes. Details of Sefton's PP&E are shown in Note 18 to the single entity accounts.

#### 7 <u>CURRENT ASSETS</u>

The Current Assets figure in the Group Balance Sheet includes £0.489m for Debtors of Sefton New Directions Limited at 31 March 2021 (£0.445m at 31 March 2020) and £1.402m for Inventories (Work in Progress) of Sandway Homes. Details of Sefton's Debtors are shown in Note 26 to the single entity accounts.

#### 8 CASH AND CASH EQUIVALENTS

The balance of Cash and Cash Equivalents held by Sefton MBC, Sefton New Directions Limited and Sandway Homes are shown below:

<u>31 March</u> <u>2020</u> £000s		<u>31 March</u> <u>2021</u> £000s
38,988	Sefton MBC - Cash and Cash Equivalents	66,410
3,500	Sefton New Directions Limited - Bank Deposits	4,011
		420
42,488	Total Cash and Cash Equivalents	28,353

# 9 CURRENT LIABILITIES

The Current Liabilities figure in the Group Balance Sheet includes £0.708m for Creditors of Sefton New Directions Limited at 31 March 2021 (£0.420m at 31 March 2020) and £0.817m for Creditors and £0.625m for Receipts in Advance relating to Sandway Homes. Details of Sefton's Creditors are shown in Note 28 to the single entity accounts.

#### 10 PROVISIONS

The Current Liabilities figure in the Group Balance Sheet includes £0.054m for Short Term Provisions of Sefton New Directions Limited at 31 March 2021 (£0.061m at 31 March 2020). Details of Sefton's provisions are shown in Note 30 to the single entity accounts. Movements in New Directions' provisions during the year were as follows:

Comparable figures for the previous year are shown below:

					Grou	p Accounts
	2019/2020	<u>1 April</u> <u>2019</u> £000s	<u>Additions</u> <u>in Year</u> £000s	<u>Applied</u> <u>In Year</u> £000s	<u>Released</u> In Year £000s	<u>31 March</u> <u>2020</u> £000s
(a)	<b>Short-term</b> Restructuring Costs / Pay Protection	-103	0	103	0	0
(b)	Deferred Tax	-21	-40	0	0	-61
		-124	-40	103	0	-61

#### (a) Restructuring Costs / Pay Protection Provision

During 2019/2020, the company utilised both of its restructuring and pay protection provisions. No additional provisions were deemed necessary at the year-end.

(b) **Deferred Tax** – This relates to the difference between accumulated depreciation and amortisation and capital allowances.

#### 11 CASH FLOW STATEMENT – OPERATING ACTIVITIES

The cash flows for operating activities include the following items:

2019/2020 £000s		<u>2020/2021</u> £000s
-466 7,874	Interest received Interest paid	-365 8,066

#### 12 STATEMENT OF ACCOUNTING POLICIES

The Accounting Policies for the Group are described in Note 54 to the single entity accounts.

#### **OTHER INFORMATION:**

The following disclosures are for information only and do not form part of the financial statements.

#### SEFTON NEW DIRECTIONS SUMMARY FINANCIAL INFORMATION

Profit and Loss Account

2019/2020 £000		<u>2020/2021</u> £000
10,978	Turnover	10,623
-10,422	Cost of Sales	-9,203
556	Gross Profit	1,420
-1,476	Administrative Expenses	-1,672
-920	Gross Profit / Loss (-)	-252
-98 -104	Costs of reorganisation and restructuring / COVID19 Related Costs Other interest receivable and similar income	-218 -110
-1,122	Profit / Loss (-) before Tax	-580
165	Taxation	111
-957	Profit / Loss (-) for the financial year	-469

# Statement of Comprehensive Income

396	Comprehensive Income for the financial year	-506
1,353		-37
-189	Deferred tax actuarial gain / loss (-) recognised on defined benefit pension scheme	9
1,542	Actuarial gain / loss (-) recognised on defined benefit pension scheme	-46
-957	Profit / Loss (-) for the financial year	-469
£000		£000
<u>2019/2020</u>		<u>2020/2021</u>

# Balance Sheet

<u>2019/2020</u>		<u>2020/2021</u>
£000		£000
	Fixed Assets	
498	Tangible Assets	445
	Current Assets	*
445	Debtors	488
3,500	Cash at bank and in hand	4,011
3,945		4,499
0,010		.,
-420	Creditors: Amounts falling due within one year	-708
120	orealters. Allounts failing due within one year	100
3,525	Net Current Assets	3,791
0,020	Net ourient Assets	0,701
4,023	Total assets less current liabilities	4,236
4,023		4,230
	Long-Term Liabilities	
-61	Provision for liabilities	-54
-3,850		-54 -4,687
	Net pension liability	
-3,911		-4,741
	Capital and reserves	
-1	Called up share capital	-1
-111	Retained earnings	506
-112		505
-4,023	Total capital, reserves and long-term liabilities	4,236

#### SANDWAY HOMES SUMMARY FINANCIAL INFORMATION

# Profit and Loss Account

2019/2020 £000		<u>2020/2021</u> £000
0	Turnover	0
0	Cost of Sales	-208
0	Gross Profit	-208
0	Administrative Expenses	-228
0	Gross Profit / Loss (-)	-436
0	Interest payable and similar charges	-69
0	Profit / Loss (-) for the financial year	-505
Balance Sheet		

#### Balance Sheet

2020/2021 £000 2,232 1,401 420 1,821 -817
2,232 1,401 420 1,821 -817
1,401 420 1,821 -817
1,401 420 1,821 -817
1,401 420 1,821 -817
420 1,821 -817
420 1,821 -817
420 1,821 -817
-817
-817
-625
-1,442
1,112
379
575
2,611
,
-4,450
1,839
1,000
2,611

# 11 FOREWORD TO THE ANNUAL GOVERNANCE STATEMENT

The Council is responsible for ensuring that its business is conducted in accordance with the law and proper standards and that public money is safeguarded and properly accounted for and used economically, efficiently and effectively. The Leader of the Council, Councillor Ian Maher and the Chief Executive, Dwayne Johnson both recognise the importance of having good systems of governance, risk and assurance in place to be able to manage and deliver services to its residents, businesses, partners and stakeholders. The Council has adopted a Code of Corporate Governance, which is consistent with the principles of the CIPFA/SOLACE Framework 'Delivering Good Governance in Local Government'.

Each year, to provide an assurance on this, the Council is required to conduct an annual review of the effectiveness of its governance, risk and assurance systems to produce an Annual Governance Statement (AGS) which provides an assurance on how these systems have been working. This annual review is in respect of 2020/21 and this statement provides an assurance that good governance arrangements are in place and the Council is managing the risks to achieving its objectives. It also sets out planned actions for next year 2021/22. The AGS is also published in the Council's Annual Accounts.

Since the impact of COVID-19 this has meant that governance, assurance but particularly risk need to be prioritised. This therefore has exposed the Council to significant risks but we are assured that every action was taken to mitigate these risks and we will ensure that any lessons nationally, regionally and locally are applied to our organisation's future approach to managing such extreme circumstances.

We have conducted our annual review of the effectiveness of the systems of governance, risk and assurance in place at Sefton MBC and it is our opinion that these are fit for purpose and in accordance with the governance framework. We propose over the coming year to take actions to address highlighted issues in the AGS and further improve our corporate governance arrangements. We are satisfied that these actions will address the need for improvements that were identified in our annual review of effectiveness in 2020/21 and we will monitor their implementation and operation as part of our annual review in 2021/22.

Councillor Ian Maher


Leader of the Council

Dwayne Johnson

Chief Executive

# Annual Governance Statement 2020/21

# Year Ended 31 March 2021







# Contents Page

		Page
1	Introduction and Scope of Responsibility	3
2	The Purpose of the Annual Governance Statement	4
3	The Governance Framework	5-6
4	Review of Effectiveness	7-14
5	Significant Governance Issues	15-30
6	Conclusion and Declaration	31





# 1. Introduction and Scope of Responsibility

Sefton Council is responsible for ensuring that its business is conducted in accordance with the law and proper standards and that public money is safeguarded and properly accounted for. Sefton Council also has a duty under the Local Government Act 1999 to make arrangements to secure continuous improvement in the way in which its functions are exercised, having regard to a combination of economy, efficiency and effectiveness.

It also meets the requirements of the Accounts and Audit Regulations 2015 which requires the Council to publish an Annual Governance Statement (AGS) in accordance with proper practice in relation to internal control.

The Council has reviewed its existing governance arrangements and has subsequently approved and adopted in September 2019 a local Code of Corporate Governance, which is consistent with the seven principles of Corporate Governance as set out in the CIPFA/SOLACE publication 'Delivering Good Governance in Local Government Framework 2016'.

In discharging this overall responsibility, Sefton Council is responsible for putting in place proper arrangements for the governance of its affairs and facilitating the effective exercise of its functions, which includes arrangements for the management of risk.





# 2. The Purpose of the Annual Governance Statement

The AGS is a public document that reports on the extent to which the Council complies with its own Code of Corporate Governance, demonstrating the monitoring and evaluation of the effectiveness of governance arrangements. The AGS is a valuable means of communication and reflects the Council's features, challenges and any planned changes in the coming period.

The governance framework comprises the systems, processes, culture and values by which the authority is directed and controlled; and through which it engages with and leads its communities. This framework enables the authority to develop and achieve its strategic objectives and core purpose in delivering the 2030 vision. The Council's governance arrangements are designed to manage risk to a reasonable level within this context. These arrangements cannot eliminate risk but can provide reasonable assurance for the AGS.

The system of internal control is a significant part of that framework and is designed to manage risk to a reasonable level. It cannot remove all risk of failing to achieve the Council's aims and objectives but can provide a reasonable assurance of effectiveness.
 The system of internal control is based on an on-going process designed to identify and prioritise the risks that could prevent the Council from achieving its aims and objectives;

ii. assess how likely it is that identified risks will happen and what the potential impact would be if they did, and

iii. manage the risks effectively.

For the purposes of this statement, the governance framework has been in place at Sefton Council from 1 April 2020 and up to the date of the approval of the annual statement of accounts.





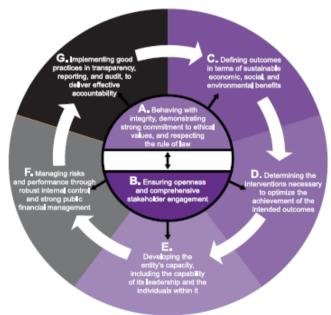
# 3. The Governance Framework

The seven principles of Corporate Governance laid out in the CIPFA/SOLACE Framework: Delivering Good Governance in Local

Government (2016 Edition) are as follows:

- A. Behaving with integrity, demonstrating strong commitment to ethical values, and respecting the rule of law;
- B. Ensuring openness and comprehensive stakeholder engagement;
- C. Defining outcomes in terms of sustainable economic, social and environmental benefits;
- D. Determining the interventions necessary to optimize the achievement of intended outcomes;
- E. Developing the entity's capacity, including the capability of its leadership and the individuals within it;
- F. Managing risks and performance through robust internal control and strong public financial management; and
- G. Implementing good practices in transparency, reporting and audit, to deliver effective accountability.

Achieving the Intended Outcomes While Acting in the Public Interest at all Times



(International Framework: Good Governance in the Public Sector (CIPFA/IFAC, 2014) (the "International Framework)





Sefton Council has responsibility for conducting, at least annually, a review of the effectiveness of its governance framework including the system of internal control.

The review of effectiveness is informed by:

- Senior managers who have responsibility for the development and maintenance of the governance environment within their service areas;
- The Chief Internal Auditor's Annual Audit Opinion Statement, which includes a report on the effectiveness of Internal Audit, and
- Feedback, recommendations and comments made by the external auditors and other review agencies and inspectorates.

The outcome from this review is provided in sections 4 and 5 of this report.





# 4. Review of Effectiveness

# **Decision Making and Scrutiny**

The Council approved the overall policy and budgetary framework for the financial year 2020/21. Cabinet subsequently made decisions at various points throughout the year that were in line with this policy and budget framework. The decisions of the Cabinet have been the subject of scrutiny through the Council's Overview and Scrutiny Committees which met regularly during the year.

Each Overview and Scrutiny Committee had a work programme for the year and reviewed a range of current activities and potential issues as part of that programme.

All decisions made by Committees, Council, Cabinet, Cabinet Member (under their delegated powers) and Chief Officer executive decisions are recorded and published on line for transparency. Delegation arrangements for Cabinet Members are reviewed annually by the Chief Legal and Democratic Officer as part of the Constitution review process. The Council publishes a calendar of meetings and deadlines for the submission of agenda items. Agendas and reports are produced promptly and provided to the relevant Members.

#### Audit and Governance Committee

The Audit and Governance Committee provides independent assurance on the adequacy of the Council's risk, governance and assurance environment. All political parties are represented on the Audit and Governance Committee. The Committee monitors the Corporate Risk Register which includes the mitigating actions that has been taken for the Council to manages the risks to achieving its objectives. Full details of this is available on the Council's website on the Your Council/ Calendar of Meetings/Audit and Governance Committee links. <a href="https://modgov.sefton.gov.uk/mgCommitteeDetails.aspx?ID=141">https://modgov.sefton.gov.uk/mgCommitteeDetails.aspx?ID=141</a>

The Committee met three times during 2020/21 on 16 September 2020, 16 December 2020 and 17 March 2021. Three meetings that were planned for 24 June 2020, 22 July 2020 and 18 November 2020 were cancelled. There has also been one further meeting on 23 June 2021 and the meeting planned for 21 July 2021 has been cancelled. Meetings have considering reports, from the Monitoring





Officer, the Section 151 (S151) Officer, the Chief Internal Auditor and the External Auditor. The cancelled meetings were as a result initially of the pandemic but after this, as a result of the Council's External Auditor having not completed their annual audit work therefore these special arranged meetings could not take place.

# **Executive Leadership Team**

The Council's Executive Leadership Team (ELT) is led by the Chief Executive and includes Executive Directors which includes the S151 Officer. ELT meet fortnightly to consider and provide leadership on all business matters of the Council.

As part of the corporate governance review for 2020/21 members of the ELT, including the Chief Executive, have provided formal assurance in respect of their role and responsibilities, by each of them completing a Governance Assurance Statement (GAS). The GAS is based upon the seven principles of Corporate Governance laid out in the CIPFA/SOLACE Framework: Delivering Good Governance in Local Government (2016 Edition) referred to in Section 3 above.

# **Strategic Leadership Board**

The Strategic Leadership Board (SLB) consists of the Chief Executive, Executive Directors, Heads of Service and the Council's Monitoring Officer. It provides senior management and leadership in the development, delivery and communication of Council and borough-wide policy and performance. It has a key responsibility for the development and maintenance of the governance environment.

Each Head of Service is responsible for the governance framework and good governance in their individual Service area and are in turn supported by their managers. As part of the corporate governance review for 2020/21 Heads of Service have provided formal assurance in respect of their service area, by completing GASs based on the above Framework. The Council's Monitoring Officer, the Chief Legal and Democratic Officer has also completed a GAS.





# **External Audit**

Ernst & Young LLB is the Council's appointed External Auditor for 2020/21. The work of the Council's External Auditor includes an examination of the Council's Annual Accounts and an assessment of the degree to which the Council delivers value for money in the use of its resources. The External Auditor will also reach an opinion on the consistency of other information published with the Council's Annual Accounts and the AGS is published in the Council's Annual Accounts.

# **Internal Audit**

The Council takes assurance about the effectiveness of the governance environment from the work of Internal Audit which provides independent and objective assurance across the whole range of Council activities. It is the duty of the Chief Internal Auditor to give an opinion, at least annually, on the adequacy and effectiveness of internal control within the Council.

Based upon the work of Internal Audit during 2020/21, the Chief Internal Auditor provided the Council with an overall opinion of adequate, with the potential for improvement being adequate on the arrangements for gaining assurance through the governance framework and on the controls reviewed as part of the Internal Audit programme. It should be noted that this latter assessment has been driven by the pandemic and the fact that the Council has not been able to progress some key areas of activity during the year as it was responding to the pandemic.

Internal Audit carried out follow up audit reviews for all high-risk recommendations and a sample of medium and low risk recommendations to ensure that recommendations made had been implemented as agreed by management.

The Public Sector Internal Audit Standards were introduced from April 2013 and updated in April 2017. The service was the subject to a review during 2017/18 which was assessed as being generally compliant with the Public Sector Internal Audit Standards 2017.

# **Other External Inspections**

During the year a number of external inspections took place within the Council. Appropriate action plans have been developed and processes are in place to track delivery. Notable inspections include:





- Youth Inspection;
- Joint local area SEND revisit in Sefton (Care Quality Commission and Ofsted);
- Schools' Ofsted Inspections;
- Ofsted Inspection of Local Authority Children's Services;
- Food Standards Agency Audit Report Food Law Enforcement Service: Onsite Audit, and
- JTAI for Children's Mental Health.

# From the evaluation work undertaken the following sections look at how the Council is held to account for the seven principles of Corporate Governance.

Sub – Principle	How \$	Sefton Council Achieves the Principle
Behaving with integrity. Demonstrating strong commitment to ethical values. Respecting the rule of law.	$\diamond$	The Council has an agreed Constitution which sets out how the Council operates, how decisions are made and the procedures that are followed to ensure that these are efficient, transparent and accountable to local people;
	\$	All reports to Council, Cabinet and committees are checked by Legal and Financial Services to ensure the decisions to be made are lawful and comply with financial requirements;
	\$	The Council has put processes in place to minimise the risk that its councillors and employees act in an improper way (influenced by prejudice, bias or conflict of interest) when dealing with stakeholders;
	\$	The Council has Codes of Conducts and a suite of policies and procedures for councillors and employees which define the standards of behaviour expected. Deviation from these policies may result in the use of the embedded disciplinary processes in place, and
	\$	The Council's Vision (Sefton 2030) and Framework for Change programme are clear and demonstrates its commitment to its stakeholders. The 2030 Vision also takes into account ethical behaviour in its promise.

A - Behaving with integrity, demonstrating strong commitment to ethical values, and respecting the rule of law.





B - Ensuring openness and comprehensive stakeholder engagement.

Sub – Principle	How Sefton Council Achieves the Principle
Openness.	<ul> <li>The Council publishes all relevant information (as required by the Local Government Transparency Code 2015) on its website;</li> </ul>
Engaging comprehensively with institutional stakeholders.	<ul> <li>The Council's website contains comprehensive information pertaining to the services provided by Sefton;</li> </ul>
Engaging stakeholders effectively, including individual citizens and service	<ul> <li>The Council's decision making information, including committee agendas and minutes (not restricted) is available via the Council's website and intranet;</li> </ul>
users.	<ul> <li>The Council undertakes consultation exercises regularly including on all budget proposals and</li> </ul>
	All reports to Council, Cabinet and committees are checked by Legal and Financia Services to ensure the decisions to be made are lawful and comply with financia requirements.

C - Defining outcomes in terms of sustainable economic, social and environmental benefits.

Sub – Principle	How Sefton Council Achieves the Principle
Defining Outcomes.	<ul> <li>The Council is committed to community engagement and involvement;</li> </ul>
Sustainable economic, social and environmental benefits.	On The Council has a clear vision for the future as set out in Sefton 2030 and Framework for Change Programme which takes into account all relevant economic, social and environmental factors;
	O The Framework for Change has been developed to achieve financial sustainability, to ensure services align with the core purpose and that the Council works with partners to achieve better outcomes, and
	O The Council has structured budget and treasury management processes in place.

# D - Determining the interventions necessary to optimise the achievement of the intended outcomes.

Sub – Principle	How Sefton Council Achieves the Principle
Determining interventions.	<ul> <li>The Council operates a Scrutiny and Review Committee system and the decision making process allows for challenge where necessary;</li> </ul>





Planning interventions. Optimising achievement of intended	\$	The Council has a robust financial strategy with financial planning protocols in place (Framework for Change, Medium Term Financial Plan, Annual Budget Monitoring and Forward Plans);
outcomes.	$\diamond$	Cabinet receives regular reports on the Revenue and Capital Budgets and the Audit and Governance Committee receives regular reports on Treasury Management;
	$\diamond$	The Council engages and undertakes consultation exercises with its stakeholders in relation to service provision changes and new initiative, and.
	\$	Social value is considered for all Council tender/ARFQ exercises, with the requirement for social value being clearly documented in the Council's Contract Procedure Rules.

E - Developing the entity's capacity, including the capability of its leadership and the individuals within it.

Sub – Principle	How S	Sefton Council Achieves the Principle
Developing the entity's capacity.	$\diamond$	The Council has an agreed Constitution which details roles and responsibilities of councillors and key officers of the Council;
Developing the capability of the entity's leadership and other individuals.	$\diamond$	The Council requires all new employees and councillors to undertake an induction process;
	$\diamond$	The Council has a number of human resource policies in place;
	$\diamond$	The Council has a personal development review process in place for councillors and employees;
	$\diamond$	There is a training programme for councillors and employees. Employee training needs are identified through the annual appraisal process;
	$\diamond$	Workforce Development as part of the Framework for Change 2020-2030 'Council of 2023 Programme';
	$\diamond$	The Council contributes to the Apprentice Levy;
	$\diamond$	Financial Regulations which are regularly updated are contained within the Council's Constitution and all employees are required to operate within them;
	$\diamond$	Each service has an approved Financial Scheme of Delegation;
	\$	A number of new projects are being progressed as part of the Framework for Change. These are within the Demand Management, Council of 2023 and Growth Pillars;





$\diamond$	The Council works with a number of partners in order to deliver services throughout the borough, and
$\diamond$	Areas of the Council have been or are under review to ensure that they are operating efficiently and effectively within resources available.

F - Managing risks and performance through robust internal control and strong public financial management.

Sub – Principle	How S	Sefton Council Achieves the Principle
Managing risk.	\$	The Council has a Risk Management Framework in place;
Managing performance.	♦	The Council's Performance Management of new projects is linked to the Framework for Change;
Robust internal control.	\$	A system of scrutiny and review is in place as part of the Council's decision making process;
Managing data.	\$	The Council has an Audit and Governance Committee who meet quarterly and provide independent assurance of the adequacy of the Council's Risk Management Framework and the associated control environment;
Strong public financial management.	♦	The Council has a Risk Management Handbook and the Audit and Governance Committee review the Corporate Risk Register at each meeting;
	♦	An Internal Audit function is maintained and reports quarterly to the Audit and Governance Committee;
	\$	A data management framework and procedures are in place and are readily available to all members of staff. The Council has appointed a Data Protection Officer, Senior Information Risk Owner and Deputy;
	\$	There is a mandatory e learning module available for all Council employees on Information Compliance, Sharing and Guarding and all Council employees are required to complete an ongoing mandatory annual refresher module. Compliance with the requirement is monitored;
	\$	The Council has a robust financial strategy with Financial Planning protocols in place (Framework for Change, Annual Budget Monitoring, Medium Term Financial Plan), and
	$\diamond$	The Council's Financial Statements are available to the Public on the Council's website.





Sub – Principle	•			How S	Sefton Council Achieves the Principle
Implementing transparency.	good	practice	in	$\diamond$	The Council adheres to the Local Government Transparency Code 2015, with relevant information accessible via the Council's website;
Implementing reporting.	good	practices	in	$\diamond$	The Council's website is designed for ease of navigation and includes a "Browse Aloud" function;
			P.c	$\diamond$	The Council has an accessible Communications Policy in place;
Assurance and	Assurance and effective accountability.		$\diamond$	The Council's Financial Statements and External Auditor's Letter is available on the Council's website;	
				\$	The Council produces Financial Statements in accordance with CIPFA's Practice on Local Authority Accounting in the UK following International Financial Reporting Standards (IFRS). The Financial Statements are scrutinised by the External Auditor with a separate report produced, and
				\$	An Annual Governance Statement is produced and incorporated into the Council's approved Financial Statements.

# G - Implementing good practices in transparency, reporting and audit to deliver accountability.





# 5. Significant Governance Issues

In addition to identifying those areas where the Council meets the principles of Corporate Governance, it is also appropriate to identify areas of improvement that can be undertaken during the next financial year, or where it is considered that there is a significant new or ongoing issue that will require stringent focus due to the potential impact. These are termed as 'Significant Governance Issues' (SGIs) and can be defined as an issue that:

- Seriously prejudices or prevents achievement of a key target;
- Has resulted in a need to seek additional funding to allow it to be resolved, or has resulted in significant diversion of resources from another aspect of the business;
- The External Auditor regards as having a material impact on the accounts/value for money conclusion;
- Audit and Governance Committee advises that it should be considered significant;
- The Chief Internal Auditor identifies and reports on it as significant;
- It has been reported as significant by external bodies for example Care Quality Commission, Ombudsman, Information Commissioner, Independent Consultants;
- The issue, or its impact, has attracted significant public interest, or has seriously damaged the reputation of the body;
- May make it harder to prevent fraud or other misuse of resources, and
- May put financial stability, security or data integrity at risk.

The 2020/21 annual governance review has identified the following issues:

	Significant Governance Issue	Source	Action to Address the issue	Timescale	Lead
1	COVID-19 has resulted in changing	GAS Review	a) Ensure that the Government's	31 March 2022	Dwayne Johnson,
	priorities and demands on the Council's		guidance and legislation is complied		Chief Executive,
	services and rapid responses that have		with, as well as continue to assess the		Margaret Jones,





Significant Governance Issue	Sou	Irce A	ction to Address the issue	Timescale	Lead	
included support and finance	cial assistance	p	otential for local outbreaks, third wave,		Director of F	Public
for residents and local busin	esses and the	0	r variants of concern. National		Health and the	
need to respond to emerging	and changing	re	estrictions in place were relaxed from		Cabinet Memb	er for
local, regional and national	guidance from	19	9 July 2021. During July 2021 there		Health	and
National Government. The	re have been	h	ave been high rates of infection in		Wellbeing	
changes to business contin	nuity, business	S	efton, exacerbated by the spread of the			
planning, business models	and increased	D	Delta variant;			
risk assessments as a	result of the					
pandemic with changes in de	ecision making	b	) On an ongoing basis review the			
arrangements, and virtual m	eetings. Home	e	xisting business continuity planning			
working has also increased.		fr	amework and ensure that the Council's			
		g	overnance processes support the			
		re	esponse to COVID-19 and market			
		e	ngagement in respect of social care			
		р	roviders to mitigate market failure and			
		e	nsure sufficiency of services to children			
		a	nd adults directly impacted through			
		C	OVID-19. The financial implications			
		fr	om COVID-19 will continue to be			
		m	nonitored and managed accordingly.			
		т	here has a been a refresh of the			
		e	xisting COVID-19 specific Service			
		В	Business Continuity Plans during the			





Significant Governance Issue	Source	Action to Address the issue	Timescale	Lead
		past twelve months. Due to the		
		Council's role in the pandemic, there has		
		been a need to carry out the instructions		
		of National Government with regard to		
		role and distribution of income and		
		support to residents and businesses		
		immediately. Where this has been the		
		case this has been done and where		
		appropriate has been reported		
		retrospectively to Cabinet Members or		
		Cabinet. Where there has been		
		discretion in any support this has been		
		determined by either the Leader of the		
		Council, Cabinet members or Cabinet		
		where this has been appropriate and		
		possible and in accordance with		
		Financial Procedure Rules;.		
		With regard to financial management, at		
		the start of the pandemic a decision was		
		made to provide Cabinet with		
		comprehensive monthly financial reports		



Significant Governance Issue	Source	Action to Address the issue	Timescale	Lead
		from April 2020. This has covered three		
		elements:		
		1. Monitoring of the Council		
		approved budget for 2020/21;		
		2. Financial impact of COVID-19,		
		and		
		3. Future year implications that		
		would impact 2021/22 and beyond (as		
		required).		
		This ensures members are aware of		
		both the current and long-term impact of		
		the pandemic and where grant funding		
		has been received this has been		
		reported also;		
		c) COVID-19 Outbreak		
		Management (Health Protection) Board		
		and the Stakeholder Board aim to be		
		responsive to changes during the		
		pandemic and make quick		
		recommendations and/or decisions on		
		prevention and protection measures and		





Significant Governance Issue	Source	Action to Address the issue	Timescale	Lead
		feed information and recommendations		
		to the Cabinet and the Council. The		
		Outbreak Management (Health		
		Protection) Board continues to meet and		
		put in place measures to identify and		
		contain outbreaks and protect the		
		public's health in Sefton. The Outbreak		
		Management Plan was updated in		
		March 2021 and reviewed in June 2021.		
		An Outbreak Identification and Rapid		
		Response (OIRR) Programme has been		
		established, and		
		d) Sefton has seen significant rises in		
		infection rates. The Council is directly		
		reporting through the Merseyside		
		Resilience Forum (MRF) to the Joint		
		Biosecurity Centre (JBC) and feeding		
		into National COVID-19 monitoring		
		systems. Sefton is working with		
		Liverpool City Region partners and		
		National agencies to implement a range		
		of public health measures including		





Significant Governance Issue	Source	Action to Address the issue	Timescale	Lead
		locally supported contact tracing and		
		community testing. Further relaxations		
		to step 3 national restrictions in place		
		were implemented from 19 July 2021.		
		There has a been a refresh of the		
		existing COVID-19 specific Service		
		Business Continuity Plans during the		
		past twelve months. Following the initial		
		period of the lockdown the Council's		
		formal governance meetings including		
		Council, Cabinet, Planning, Audit and		
		Governance and Overview and Scrutiny		
		recommenced and have followed		
		National Government guidance. During		
		this period the Council did not suspend		
		either Financial Procedure Rules,		
		Contract Procedure Rules nor the		
		Constitution other than procedures		
		necessary for the holding of remote		
		meetings.		





	Significant Governance Issue	Source	Action to Address the issue	Timescale	Lead
			Access to testing has been made widely		
			available via pharmacy collection,		
			Asymptomatic Testing Sites (ATS), sites		
			and collection, and swab squads to		
			reach hard to reach groups and support		
			outbreaks. Symptomatic testing		
			available via local testing static sites and		
			mobile testing sites. Local asymptomatic		
			and symptomatic testing provision is in		
			addition to national testing programmes.		
2	To support financial sustainability, the	GAS Review	As part of this budget setting process,	31 March 2022	SLB
	Chartered Institute of Public Finance and		the Council's Executive Director of		
	Accountancy (CIPFA) issued a Financial		Corporate Resources and Customer		
	Management (FM) Code which aims to		Services and S151 Officer has		
	ensure a high standard of financial		completed a self assessment of		
	management in local authorities. The FM		compliance with the Code that has		
	Code was launched in November 2019 and		included input from the SLB to reflect		
	authorities were advised that they should		that financial management and good		
	introduce this in the 'shadow year' in		practice needs to be embedded across		
	2020/21 prior to full implementation in		the Council and at all levels of the		
	2021/22.		organisation. The assessment		
			concluded that there are many areas of		
			good practice in financial management		





Significant Governance Issue	Source	Action to Address the issue	Timescale	Lead
A key goal of the FM Code is to improve the		evident across the Council. The		
financial resilience of organisations by		assessment also incorporated an Action		
embedding enhanced standards of financial		Plan for further improvements.		
management. Inevitably, the impact of				
COVID-19 has tested that financial		On 17 March 2021 the Council's Audit		
resilience in 2020/21 and will continue to do		and Governance Committee considered		
so in coming years. There are clear links		a report from the Executive Director of		
between the FM Code and the Governance		Corporate Resources and Customer		
Framework, particularly with its focus on		Services and S151 Officer on the		
achieving sustainable outcomes.		outcome of the self assessment on		
		compliance with the FM Code. The		
For these reasons, the AGS for 2020/21		Committee has noted the introduction of		
should include the overall conclusion of an		the CIPFA FM Code and the self		
assessment of the organisation's		assessment of compliance with the		
compliance with the principles of the FM		Code and noted the Action Plan to		
Code. The Code is based on establishing		further improve both compliance with the		
Principles of Good Financial Management		Code and financial management across		
with these being translated into financial		the Council.		
management standards. Each local				
authority has to then detail how it meets				
these standards through self assessment				
and what improvements are required in				
order to ensure compliance.				





	Significant Governance Issue	Source	Action to Address the issue	Timescale	Lead
3	Sefton Council declared a 'Climate	GAS Review	The progress on the delivery of the	31 March 2022	Dwayne Johnson,
	Emergency' on 18 July 2019 and work has		Strategy was initially delayed by the		Chief Executive
	progressed within the Council on the		COVID-19 pandemic, however,		and the Cabinet
	agreed actions that were contained and		opportunities have arisen as part of the		Member for
	approved by Members. The Climate		recovery phase which Sefton has acted		Regulatory,
	Emergency Strategy and associated Action		upon and a significant amount of work		Compliance and
	Plan was approved by Cabinet on 28 May		has been undertaken in the past twelve		Corporate Services.
	2020 and by Council on 17 September		months. A Cabinet Report in June 2021		
	2020.		(Climate Emergency Annual Report) has		
			highlighted progress on key projects		
	The Strategy and delivery are via an Action		including Assets Street Lighting, Energy		
	Plan for the period to 2030 and will establish		Efficiency at Bootle and Southport Town		
	and refine a baseline position on the		Halls, Agile Working, Procurement,		
	Council's carbon emissions (carbon		Domestic Housing Retrofit and Tree		
	footprint) with the development of three		Planting. An e Learning climate		
	year implementation plans to make the		emergency module has been developed		
	Council's activities net-zero carbon by		and is available to all staff and from May		
	2030.		2021 all Cabinet and Council decision		
			papers will include a climate change		
			impact assessment.		
			In addition to the roll out of projects and		
			processes noted above, in 2021/22		





	Significant Governance Issue	Source	Action to Address the issue	Timescale	Lead
			there are a number of key projects		
			scheduled to commence, in line with the		
			Action Plan including:		
			• a Climate Change Risk		
			Assessment;		
			• focus on customer engagement		
			and delivery of communications plan,		
			linking to the United Nations Climate		
			Change Conference (COP26) due to be		
			held in Glasgow in November 2021;		
			• an investigation of the potential		
			to switch to a 100% renewable/green		
			electricity tariff, and		
			• the exploration of options for		
			local offset via climate adaptation		
			programmes and local landscape		
			enhancement.		
4	On 11 February 2021, the Government	GAS Review	The Council are already working with the	April 2022	Dwayne Johnson,
	published a White Paper 'Integration and		local Clinical Commissioning Groups		Chief Executive
	Innovation: Working Together to Improve		(CCGs), the voluntary sector and other		
	Health and Social Care' - Department of		key local partners to ensure that a local		
	Health and Social Care (DHSC), 2021,		ICP is in place. 'Shadow' arrangements		





	Significant Governance Issue	Source	Action to Address the issue	Timescale	Lead
	setting out a raft of proposed reforms to		are to be introduced in 2021/22 and be		
	health and care. This was accompanied by		delivered in full by April 2022.		
	an NHS England (NHSE), 2021 publication				
	- 'Legislating for Integrated Care Systems'.				
	The DHSC recognise that there is a critical		The proposed ICP governance		
	role for local Councils to work with health		arrangements have already been		
	partners in this integration. Integrated Care		considered by the decision making		
	Partnerships (ICPs) build on existing		forums within the Council and the CCGs		
	services and enable greater provision of		as has the strategic approach to the ICP.		
	proactive, personalised, coordinated and		Regular reports are to be developed and		
	more integrated health and social care for		provided to Cabinet, and the Health and		
	people close to home. This should achieve		Wellbeing Board with a clear		
	a change from reactively providing care to		programme and timetable.		
	proactively caring for people and				
	communities.				
5	There were three SGIs in the Council's	GAS Review			
	2019/20 Annual Governance Statement				
	relating to inspections as follows:				
	• A Joint Targeted Area Inspection		Reports were presented to the Overview	31 March 2022	Dwayne Johnson,
	(JTAI) for Children's Mental Health in		and Scrutiny Committee in September		Chief Executive and
	Sefton took place in September 2019;		2020 and in March 2021. The majority of		Lisa Lyons, Interim
			actions are either RAG rated Green,		Executive Director
			complete or Amber in progress within		





Significant Governance Issue	Source	Action to Address the issue	Timescale	Lead
		the timescale. The potential cross over		of Children's Social
		between the JTAI areas for		Care and Education
		improvement and those in the focused		
		visit of March 2021, mean that there		
		could be some areas in which progress		
		against the JTAI areas has not had the		
		desired impact of improving quality in		
		children's social care. As a result, the		
		areas for improvement from the JTAI		
		action plan will be repeated in the wider		
		Children's Improvement Board and the		
		triangulation of evidence and progress		
		will continue to be reviewed and tested.		
		Some actions will be impacted by		
		COVID-19 and particularly the pressure		
		on health services and where this is		
		identified remedial action will be taken to		
		mitigate any risk. The Committee will		
		continue to monitor and receive reports		
		on the Action Plan.		





Significant Governance Issue	Source	Action to Address the issue	Timescale	Lead
An Ofsted and Care Quality		Good progress is being made in relation	31 March 2022	Dwayne Johnson,
Commission (CQC) revisit in April		to the WSOA and significant		Chief Executive and
2019 relating to weaknesses in the		improvements continue to be made.		Lisa Lyons, Interim
Written Statement of Action				Executive Director
(WSOA), and		A follow up visit was undertaken by DfE		of Children's Social
		and CQC in December 2020 and formal		Care and Education
		feedback from the Chair of the meeting		
		from DfE on the basis of the evidence		
		provided acknowledged we were able to		
		demonstrate that the Council has made		
		clear and sustained progress against the		
		improvement areas in the APP.		
		Officials have also informed the Council		
		that they are reassured by the local		
		partnership's ongoing commitment to		
		making sustainable improvements to		
		SEND services and to the lives of		
		children and young people in our area.		
		Evidence of strong local partnerships		
		was provided by statements from those		
		present at the meeting including		
		Headteachers, Parents, Health		





Significant Governance Issue	Source	Action to Address the issue	Timescale	Lead
		Providers and this was noted as showing		
		an improved awareness of the		
		improvements across all areas.		
		On 14 July 2021 DfE removed the		
		improvement notice.		
Sefton was overdue an Ofsted		Following the visit, a draft Action Plan	70 days after	Dwayne Johnson,
Inspection of Local Authority		was submitted to Ofsted after the letter	receipt of the	Chief Executive and
Children's Services. Following a		was received. This was submitted on 26	letter	Lisa Lyons, Interim
pause in the inspection framework		May 2021. Ofsted have accepted the		Executive Director
due to COVID-19, Ofsted undertook		plan and have been given assurance		of Children's Social
a 'restart' focused visit of Children's		regarding further feedback from the		Care and Education
Social Care in March 2021. This		Improvement Board and wider plan. The		
was not a full inspection and		Department of Education have issued a		
therefore was not graded. A letter to		notice to improve against these areas.		
the Council was published on the				
Ofsted website on 10 May 2021 with		A report on the focused visit has been		
the visit's findings and identification		submitted to the Health and Wellbeing		
of priority action.		Board on 6 June 2021 for noting and the		
		same report was submitted to the		
Areas for priority action in the letter		Overview and Scrutiny Committee		
included:				





Significant Governance Issue	Source	Action to Address the issue	Timescale	Lead
Timely application of the pre-		(Children's Services and Safeguarding)		
proceedings stage of the Public Law		on 6 July 2021 for noting.		
Outline where risks for children are not				
reducing through child protection planning,		An Independent Improvement Board		
and		has been constituted and is chaired by		
The effectiveness of case		an Independent Chair. The DfE advisor		
supervision and the monitoring of children		monitors the progress and change to		
who are subject to child protection planning,		address areas for improvement.		
including those children in the pre-		External triangulation of evidence and		
proceedings process, to prevent drift and		progress is being commissioned to		
delay.		support the departmental evidence of		
		progress.		
What needs to improve in this area of social				
work practice:				
The quality assurance				
arrangements and senior management				
oversight of social work practice;				
The strategic and operational focus				
on achieving change and reducing risk for				
vulnerable children, including disabled				
children and care leavers, and				





Significant Governance Issue	Source	Action to Address the issue	Timescale	Lead
The capacity in social work teams				
and the number of children on social				
workers' caseloads.				





# **Conclusion and Declaration**

The review provides good overall assurance that Council's arrangements continue to be regarded as fit for purpose in accordance with the Governance Framework.

During the next twelve months there will be improvements to address the above matters and further enhance governance arrangements. The effectiveness of measures implemented in 2021/22 will be monitored and reported as part of the next annual review.

Signed on behalf of Sefton Council:

Dwayne Johnson	Date
Chief Executive	
Councillor Ian Maher	Date
Leader of the Council	





# 12 <u>INDEPENDENT AUDITORS' REPORT TO THE MEMBERS OF SEFTON</u> <u>METROPOLITAN BOROUGH COUNCIL</u>

The Independent Auditor's Report will be included in the final version of the Statement of Accounts following the conclusion of the audit of the accounts.

Sefton MBC Statement of Accounts 2020/21

# 13 <u>GLOSSARY</u>

# ACCOUNTABLE BODY

Projects financed from Government / European resources in some instances require grant claims from recognised legal entities, especially when a partnership or voluntary organisation is involved. This accountable body (usually the local authority) is held responsible for the proper completion of grant claims, ensuring that appropriate financial systems are in place and to receive and distribute the grant.

# ACCRUALS

The concept that income and expenditure are recognised in the accounts as they are earned or incurred not as money is received or paid.

# **ACTUARIAL GAINS AND LOSSES**

For a defined benefit pension scheme, the changes in actuarial deficits or surpluses that arise because:

- (i) Events have not coincided with the actuarial assumptions made for the last valuation (Asset and Liability Gains and Losses); or
- (ii) The actuarial assumptions have changed.

# AMORTISATION

The accounting technique of recognising a cost or item of income in the Income and Expenditure Account over a period of years rather than when the initial payment is made. Its purpose is to charge/credit the cost/income over the accounting periods that gain benefit for the respective item. The technique is supported by relevant accounting policies and practices.

# AUTHORITY

Another term used to refer to the Council.

#### BALANCES

These represent accumulated monies of the Authority. Non-School General Fund balances may be utilised to reduce the amount to be met from Revenue Support Grant, NNDR and local taxpayers. School balances can be used by schools to finance future years' expenditure.

# BEST VALUE

The Local Government Act 1999 introduced the principle of Best Value and places a statutory duty on authorities to provide economy, efficiency and effectiveness in the provision of its services.

#### **BUSINESS IMPROVEMENT DISTRICT**

Business Improvement Districts are business led partnerships which are created through a ballot process to deliver additional services to local businesses.

Business Improvement Districts cover a defined area in which a levy is charged on all business rate payers in addition to the business rates bill. This levy is used to develop projects which will benefit businesses in the local area.

# CAPITAL CHARGES

A charge to service revenue accounts to reflect the cost of fixed assets used in the provision of services.

# CAPITAL EXPENDITURE

Capital expenditure is the acquisition of a fixed asset or expenditure which adds to the value of the existing fixed asset (e.g. building of a school). It can be spent either directly by the local authority or indirectly in the form of grants to other persons or bodies.

# CAPITAL RECEIPTS

The proceeds from the sale of capital assets which, subject to various limitations, can be used to finance Capital Expenditure or to repay leasing charges or outstanding debt on assets originally financed through loan. A proportion of capital receipts may need to be set aside to meet future liabilities.

# CHARTERED INSTITUTE OF PUBLIC FINANCE AND ACCOUNTANCY (CIPFA)

CIPFA is the leading professional accountancy body for public services, which has responsibility for setting accounting standards in Local Government.

# CODE OF PRACTICE ON LOCAL AUTHORITY ACCOUNTING IN GREAT BRITAIN (THE CODE)

The Statement of Accounts is produced in accordance with CIPFA's Code of Practice on Local Authority Accounting in Great Britain, which is updated annually. The Code specifies the principles and practices of accounting required to prepare a Statement of Accounts which "presents fairly" the financial position and transactions of a local authority.

# COMMUNITY ASSETS

These are assets that the Authority intends to hold indefinitely, have no determinable useful life and may have restrictions on their disposal. Examples include parks and historic buildings.

# CONTINGENT ASSET

A contingent asset is a possible asset arising from past events whose existence will be confirmed only by the occurrence of one or more uncertain future events not wholly within the local authority's control.

#### CONTINGENT LIABILITY

A condition that exists at the balance sheet date, where the outcome will be confirmed only on the occurrence or non-occurrence of one or more uncertain future events. Where a material loss can be estimated with reasonable accuracy a contingent liability is accrued in the financial statements. If, however, a loss cannot be accurately estimated or the event is not considered sufficiently certain, it will be disclosed in a note to the balance sheet.

# COVID-19

COVID-19 is an infectious disease caused by a newly discovered coronavirus.

#### COUNCIL TAX

A property based tax levied on all domestic properties in the Borough. The banding (and resultant sums due) is based on independent assessed property values. The Council sets levels of Council Tax on an annual basis under relevant statutory provisions.

#### CURRENT SERVICE COSTS (PENSIONS)

The increase in the present value of a defined benefit scheme's liabilities expected to arise from employee service in the current year.

#### CURTAILMENT

For a defined benefit scheme, an event that reduces the expected years of future service of present employees or reduces for a number of employees the accrual of defined benefits for some or all of their future service. Curtailments include:

- (i) Termination of employees services earlier than expected, for example as a result of closing or discontinuing a segment of a business; and
- (ii) Termination of, or amendment to the terms of, a defined benefit scheme so that some or all of future service by current employees will no longer qualify for benefits or will qualify only for reduced benefits.

# DEFERRED CAPITAL RECEIPTS

Deferred Capital Receipts are derived from the sale of Assets receivable over an agreed period of time, principally mortgages relating to the sale of Council houses.

# DEFERRED CREDITS

These represent capital income to be received in the future, when disposals have taken place, and deferred payments have been agreed e.g. the principal outstanding from the sale of Council houses.

#### DEFINED BENEFIT SCHEME

A pension or other retirement benefit scheme other than a defined contribution scheme. Usually, the scheme rules define the benefits independently of the contributions payable, and the benefits are not directly related to the investments of the scheme. The scheme may be funded or unfunded (including notionally funded).

#### DEFINED CONTRIBUTION SCHEME

A pension or other retirement benefit scheme into which an employer pays regular contributions fixed as an amount or as a percentage of pay and will have no legal or constructive obligation to pay further contributions if the scheme does not have sufficient assets to pay all employee benefits relating to employee service in the current or prior periods.

## DEPRECIATED REPLACEMENT COST (DRC)

A method of valuation that provides a recognised proxy for the market value of specialised properties.

#### DEPRECIATION

The measure of the wearing out, consumption, or other reduction in the useful life of a fixed asset, whether arising from use, effluxion of time or obsolescence through technological or other changes.

#### DISCRETIONARY BENEFITS

Retirement benefits that the employer has no legal, contractual or constructive obligation to award and which are awarded under the Authority's discretionary powers.

## EARMARKED RESERVES

Earmarked reserves are created by setting resources aside for future events or to equalise expenditure between years. Earmarked reserves do not affect service expenditure in the year of creation.

#### **EMOLUMENTS**

Amounts paid to or receivable by an employee including expenses allowances chargeable to tax, and the estimated money value of any other benefits received by an employee other than in cash.

#### EVENTS AFTER THE BALANCE SHEET DATE

Events after the Balance Sheet date are those events, favourable or unfavourable, that occur between the Balance Sheet date and the date when the Statement of Accounts is authorised for issue.

# EXISTING USE VALUE

The estimated amount for which a property should exchange on the date of valuation between a willing buyer and a willing seller in an arms-length transaction after proper marketing wherein the parties had each acted knowledgeably, prudently and without compulsion assuming that the buyer is granted vacant possession of all parts of the property and disregarding potential alternative uses and any other characteristics that would cause its market value to differ from that needed to replace the remaining service potential at least cost.

# EXPECTED RATE OF RETURN (ON PENSIONS ASSETS)

For a funded defined benefit scheme, the average rate of return, including both income and changes in fair value but net of scheme expenses, expected over the remaining life of the related obligation on the actual assets held by the scheme.

#### FAIR VALUE

The fair value of an asset is the price at which it could be exchanged in an arm's length transaction, less, where applicable, any grants receivable towards the purchase or use of the asset.

#### FAIR FUNDING

Under Section 48 of the School Standards Framework Act 1998, Local Education Authorities (LEAs) are required to have schemes dealing with the financing of schools. These govern the financial relationship between maintained schools and LEAs from the inception of the new funding framework on 1 April 1999

#### FINANCE LEASE

A lease that transfers substantially all the risks and rewards of ownership of a fixed asset to the lessee.

#### FIXED ASSETS

Assets that yield benefits to the Local Authority and the services it provides for a period of more than one year.

#### **GENERAL FUND**

This is the account where costs are charged for the year of the major functions for which the Authority is responsible (excluding the Collection Fund). Income to the Fund includes charges made by the Authority, specific Government and other grants and receipts from the Collection Fund.

#### HERITAGE ASSETS

Heritage assets are assets that are held by the Authority principally for their contribution to knowledge or culture.

#### **IMPAIRMENT**

A reduction in the value of a fixed asset below its carrying amount on the balance sheet.

#### INFRASTRUCTURE ASSETS

These include facilities to enable other developments to take place, including roads, street lighting and coastal defence works.

#### INTANGIBLE FIXED ASSET

"Non-financial" fixed assets that do not have physical substance but are identifiable and are controlled by the Authority through custody or legal rights. Purchased intangibles (e.g. software licences) are capitalised at cost, whilst internally developed intangibles are only capitalised where there is a readily ascertainable market value for them.

# **INTEREST COST (PENSIONS)**

For a defined benefit scheme, the expected increase during the period in the present value of the scheme liabilities because the benefits are one period closer to settlement.

# **INTERNATIONAL FINANCIAL REPORTING STANDARDS (IFRS)**

Defined Accounting Standards that must be applied by all reporting entities to all financial statements in order to provide a true and fair view of the entity's financial position, and a standardised method of comparison with financial statements of the other entities.

# INVENTORIES

Amounts of unused or unconsumed stocks held in expectation of future use. Inventories are comprised of the following categories:

- Goods or other assets purchased for resale
- Consumable stores
- Raw materials and components
- Products and services in intermediate stages of completion
- Finished goods

# LIQUID RESOURCES

Current asset investments that are readily disposable by the authority without disrupting its business and are either readily convertible to known amounts of cash at or close to the carrying amount or traded in an active market.

# LOCAL MANAGEMENT OF SCHOOLS (FAIR FUNDING)

The Authority is required to delegate responsibility for the management of a large proportion of its Nursery, Primary, Secondary and Special School budgets to schools. Individual schools are allocated a share of the budget through a formula mechanism, which distributes funds primarily on the basis of age weighted pupil numbers.

#### LONG-TERM CONTRACTS

A contract entered into for the design, manufacture or construction of a single substantial asset or the provision of a service (or a combination of assets or services which together constitute a single project), where the time taken substantially to complete the contract is such that the contract activity falls into different accounting periods. Some contracts with a shorter duration than one year should be accounted for as long-term contracts if they are sufficiently material to the activity of the period.

#### MARKET VALUE

The estimated amount for which a property should exchange on the date of valuation between a willing buyer and a willing seller in an arms-length transaction after proper marketing wherein the parties had each acted knowledgeably, prudently and without compulsion.

#### NATIONAL NON-DOMESTIC RATES (NNDR)

These are often referred to as Business Rates, and are a levy on business properties based on a national rate in the pound applied to the 'rateable value' of the property. The Government determines that national rate poundage. Local Authorities collect the sums due, but the proceeds are split, with 1% paid to the Merseyside Fire and Rescue Authority and 99% retained by the Council.

#### NET BOOK VALUE

The amount at which fixed assets are included in the balance sheet, i.e. their historical cost or current value less the cumulative amount provided for depreciation.

# NET CURRENT REPLACEMENT COST

The cost of replacing or recreating the particular asset in its existing condition and in its existing use, i.e. the cost of its replacement or of the nearest equivalent asset, adjusted to reflect the current condition of the existing asset.

## NET REALISEABLE VALUE

The open market value of the asset in its existing use (or open market value in the case of nonoperational assets), less the expenses to be incurred in realising the asset.

## NON-OPERATIONAL ASSETS

These are assets, which are held by the authority but not directly occupied, used or consumed in the delivery of services. Examples include assets that are surplus to requirements, pending sale or redevelopment.

# **OPERATING LEASES**

In an operating lease, the ownership of the asset remains with the leasing company and the annual rent is charged to the annual service account. Expenditure financed by operating leases does not count against capital allocations.

# **OPERATIONAL ASSETS**

These are assets that are held and occupied, used or consumed in the direct delivery of services for which the Authority is responsible.

#### PAST SERVICE COST / GAIN

For a defined benefit scheme, the increase or reduction in the present value of the scheme liabilities related to employees service in prior periods arising in the current period as a result of the revision of scheme benefits.

#### PAYABLES

Amounts owed by the Authority for goods and services provided for which payment has not been made by the end of the financial year.

# POOLED BUDGET

Arrangement permissible under the Health Act 1999 and National Health Service Act 2006 that provides an opportunity for partners to bring money together, in a discrete fund, to pay for the services that are an agreed part of the pooled fund arrangement for the client group who are to benefit from one or all of the services. Instead of users being inconvenienced by disputes about Health and Local Authority responsibilities, organisations will agree at the outset the range of Health and Local Government services to be purchased and provided from a pooled fund.

# PRECEPT

This is a charge issued by the Merseyside Police and Crime Commissioner, Merseyside Fire and Rescue Authority (and Parish Councils where appropriate), which is collected by the Council on their behalf by adding the precept to its own Council Tax.

#### PRIOR YEAR ADJUSTMENTS

Those material adjustments applicable to prior years arising from changes in accounting policies and from the correction of fundamental errors. They do not include normal recurring corrections and adjustments of accounting estimates made in prior years.

# PROVISIONS

Provisions represent sums set aside for liabilities or losses, which are certain to arise but, owing to their inherent nature, cannot be quantified with any certainty.

## PUBLIC WORKS LOANS BOARD (PWLB)

An arm of Central Government which is the major provider of loans to finance long term funding requirements for Local Authorities.

# RECEIVABLES

Sums of money due to the Authority but not received by the end of the financial year.

#### **RELATED PARTY TRANSACTION**

A related party transaction is the transfer of assets or liabilities or the performance of services by, to or for a related party irrespective of whether a charge is made. Related party transactions include the provision of services to a related party.

The materiality of related party transactions should be judged not only in terms of their significance to the authority, but also in relation to its related party.

#### REMUNERATION

All sums paid to or receivable by an employee and sums due by way of expenses allowances (as far as those sums are chargeable to UK income tax) and the money value of any other benefits received other than in cash. Pension contributions payable by the employer are excluded.

# RESERVES

A reserve is an amount, which has been set aside for a specific purpose in one financial year and carried forward to meet expenditure in future years. Reserves include earmarked reserves set aside for specific policy purposes and balances that represent resources set aside for purposes such as general contingencies and cash flow management.

#### **RETIREMENT BENEFITS**

All forms of consideration given by an employer in exchange for services rendered by employees that are payable after the completion of employment. Retirement benefits do not include termination benefits payable as a result of either: -

- i. An employer's decision to terminate an employee's employment before the normal retirement date, or
- ii. An employee's decision to accept voluntary redundancy in exchange for those benefits, because these are not given in exchange for services rendered by employees.

# **REVENUE SUPPORT GRANT**

This is a Government grant in aid of Local Authority services generally. It is based on the Government's assessment of how much an authority needs to spend in order to provide a standard level of service.

#### REVENUE EXPENDITURE

This is money spent on the day-to-day running costs of providing services (e.g. salary costs). It is usually of a constantly recurring nature and produces no permanent asset.

# SCHEME LIABILITIES

The liabilities of a defined benefit scheme for outgoings due after the valuation date. Scheme liabilities measured using the projected unit method reflect the benefits that the employer is committed to provide for service up to the valuation date.

## SECTION 52 / 106 AGREEMENTS

The Council is able to restrict or regulate the development or use of land by requiring that a developer deposit funds with the Authority when granting planning permission. The funds are either used directly by the Authority to undertake work, such as providing access from the existing highway to a new development, or held as a deposit which is refundable to the developer when the conditions attached to the planning permission, such as landscaping work, are complied with. The statutory basis for such agreements is currently contained within Section 106 of the 1990 Town and Country Planning Act and previously, within Section 52 of the 1971 Town and Country Planning Act.

# SET ASIDE CAPITAL RECEIPTS

These are receipts that have to be reserved under the Local Government and Housing Act 1989 and can only be used to repay external debt or in substitution for new external borrowing.

# **SETTLEMENT**

An irrevocable action that relieves the employer of the primary responsibility for a pension obligation and eliminates significant risks relating to the obligation and the assets used to effect the settlement. Settlement includes the transfer of scheme assets and liabilities relating to a group of employees leaving the Authority's scheme.

# SPECIFIC GOVERNMENT GRANTS

These are designed to aid particular services or reimburse the costs of payments made to claimants. Examples of specific grants include Dedicated Schools Grant, Standards Fund and Housing and Council Tax Benefit Subsidy. Assistance may also be given in aid of specific capital expenditure, e.g. Housing Market Renewal Grant and Stronger Safer Communities Fund.

#### STATUTORY PROVISION FOR THE FINANCING OF CAPITAL INVESTMENT

This is the amount required to be set aside from revenue for the repayment of external loans. It is calculated in accordance with the Local Authorities (Capital Finance and Accounting) (England) (Amendment) Regulations 2008 [SI 2008/414], in conjunction with the MHCLG guidance on the minimum revenue provision (published in February 2018).

#### TREASURY MANAGEMENT

This is the process by which the Authority controls its cash flow and its borrowing and lending activities.

# TRUST FUNDS

These are funds administered by the Council on behalf of charitable organisations and/or specific organisations.

# USABLE CAPITAL RECEIPTS

These are receipts which, after allowing for the proportion to be set aside, may be used to finance capital expenditure.

#### USEFUL LIFE

The period over which the Local Authority will derive benefits from the use of a fixed asset.

# 14 ABBREVIATIONS

AGS	Annual Governance Statement
ASHE	Annual Survey of Hours and Earnings
BID	Business Improvement District
CCG	Clinical Commissioning Group
CCLA	Church and Charities Local Authority
CERMS	Continuous Emission Rate Monitoring System
CFR	Capital Financing Requirement
CIES	Comprehensive Income and Expenditure Statement
CIPFA	Chartered Institute of Public Finance and Accountancy
CPI	Consumer Price Index
CVS	Council for Voluntary Service
DfE	Department for Education
DRC	Depreciated Replacement Cost
DSG	Dedicated Schools Grant
EFA	Expenditure and Funding Analysis
HRA	Housing Revenue Account
IAS	International Accounting Standards
ICT	Information and Communication Technology
IBCF	Improved Better Care Fund
IFRS	International Financial Reporting Standard
LGA	Local Government Association
IMD	Index of Multiple Deprivation
LCHT	Liverpool Community Health Trust
LCR	Liverpool City Region
LEA	Local Education Authority
LGPS	Local Government Pension Scheme
LSOA	Lower Super Output Area
MBC	Metropolitan Borough Council
MHCLG	Ministry of Housing, Communities and Local Government
MMI	Municipal Mutual Insurance Limited
MPF	Merseyside Pension Fund

- MRF Merseyside Local Resilience Forum
- MRICS Member of the Royal Institution of Chartered Surveyors
- NHS National Health Service
- NNDR National Non-Domestic Rates
- PFI Private Finance Initiative
- PP&E Property, Plant and Equipment
- PWLB Public Works and Loans Board
- REFCUS Revenue Expenditure Funded from Capital Under Statute
- SCG Strategic Coordination Group
- SCIG Strategic Capital Investment Group
- SOLACE Society of Local Authority Chief Executives
- TPS Teachers' Pension Scheme
- UK United Kingdom
- VAT Value Added Tax
- VOA Valuation Office Agency

# 15 USEFUL ADDRESSES

Additional financial information on Sefton MBC and related organisations is usually available at libraries throughout the Borough and on our website (www.sefton.gov.uk). Further copies are also available upon request to the following addresses.

## Sefton Council

Executive Director of Corporate Resources and Customer Services, Magdalen House 30 Trinity Road Bootle L20 3NJ

# Sefton New Directions

Sefton New Directions Limited Annual Financial Statements can be obtained from:

Sefton New Directions Limited Head Office, Third Floor, Burlington House, Crosby Road North, Waterloo, Liverpool Merseyside, United Kingdom L22 0PJ

# Pension Fund Information

The Merseyside Pension Fund's Annual Report can be obtained from:

The Pension Manager Merseyside Pension Fund, PO Box 120, 7<sup>th</sup> Floor, Castle Chambers, 43 Castle Street, Liverpool L69 2NW

# **CONTACT US**

If you have any questions or comments on the Statement of Accounts please write to the Executive Director of Corporate Resources and Customer Services at the above address. We would particularly like to hear from you if you have any suggestions on how the accounts could be improved.

Sefton MBC Statement of Accounts 2020/21